

POLYWOOD

Assembly Instructions



20-Year Warranty

Text POLYWOOD to 71403

Receive a link to register online

- or -

Register on our website

register.polywoodoutdoor.com

To view our full warranty, please visit

polywoodoutdoor.com/warranty

Easily register your product using

one of the methods below:

Cleaning Tips

Even POLYWOOD gets dirty — here are some ways to help keep it clean:

For a quick clean:

Simply wipe down with soap and water.

For a deeper clean:

You'll need:

- » 1/3 bleach and 2/3 water solution
- » clean cloth
- » soft bristle brush

Wipe on solution with your cloth and let it sit on the lumber for a few minutes (this will not affect the color). Then, loosen any dirt and debris that may catch in surface grooves with a soft bristle brush; hose down to rinse.

Having Trouble?

If you have questions or concerns regarding assembly instructions or missing parts, please contact us at (877) 457-3284 or email support@polywoodoutdoor.com





Share your space

We love to see where our furniture ends up - snap a pic and share it on Instagram or Facebook! #polywood




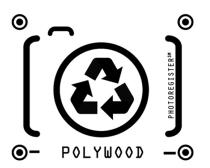
Watch & Learn

For assembly videos and more, visit youtube.com/polywood



CH7826-1 **Captain Chaise**



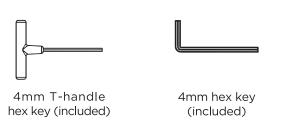




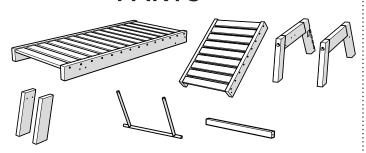
polywoodoutdoor.com

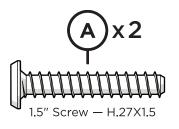


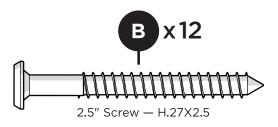


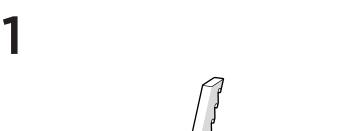


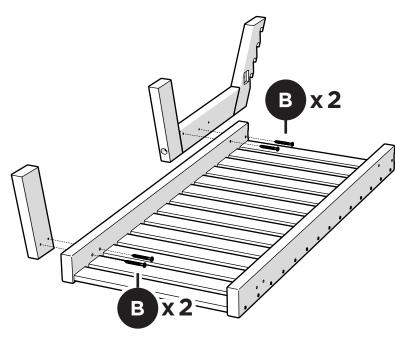
PARTS



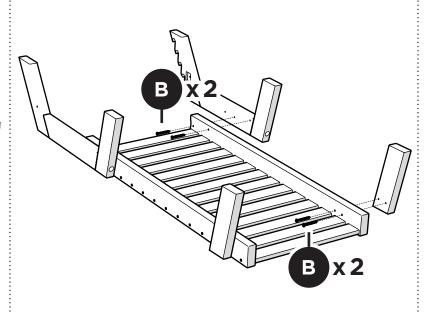




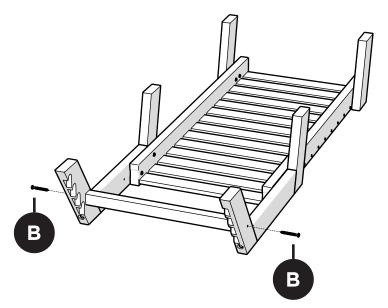


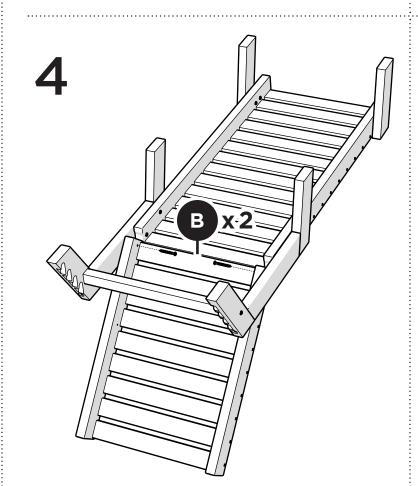
















POLYWOOD