Latest Revision: 10/25/2022



SDHQ Motorsports 190 S McQueen Rd Ste 109 Gilbert, AZ 85233

# **Product Packing List**

Product: <u>SDHQ-00-1304-U1</u> Description: SDHQ Built Multi-Platform Guards	Billet ABS
(2) ABS Guard (1) Hardware Package (2) M6 - 1.0 x 20mm Socket Head Bolts (2) M8 - 1.25 x 20mm Socket Head Bolts (2) 1/2" Washers (1/2" OD)	SDHQ-00-1304-U1-A SDHQ-00-1304-U1-HP
Packaged and Shipped By:	Date:

## **Vehicle Fitment Chart**

Vehicle	Front Fitment	Rear Fitment	M6 Bolt	M8 Bolt
2021+ Ford Bronco	X	X	X	
2011+ Ford Super Duty		X	X	
2009+ Ford F-150		X		X
2010+ Ford Raptor		X		X
2019+ Ford Ranger		X	X	
2022+ Toyota Tundra	Х		X	
2020+ Chevy/GMC 2500		X	X	
2014-18 Chevy/GMC 1500		X	X	
2019+ Chevy/GMC 1500	X	X	X	
2020+ Jeep Gladiator Dana 44		X	X	
2018+ Jeep Wrangler Dana 44		X	Х	
2019+ Ram 2500/3500 SRW		X	Х	
2019+ Ram 3500 DRW		X	Х	
2021+ Ram TRX	_	X	_	X



SDHQ Motorsports 190 S McQueen Rd Ste 109 Gilbert, AZ 85233

### **INSTALLATION INSTRUCTIONS**

Product: <u>SDHQ-00-1304-U1</u>

Description: SDHQ Built Multi-Platform Billet ABS

Guards



<u>Parts List</u>	<u>Hardware List</u>	Required Tools
(2) ABS Guards	(2) M8 - 1.25 X 20mm Socket Head Bolts	13mm socket / wrench
<b>SDHQ</b> -00-1304-U1-A	(2) M6 - 1.0 X 20mm Socket Head Bolts	10mm socket / wrench
(1) Hardware Package	(2) 1/4" Washers (1/2" OD)	8mm socket / wrench
<b>SDHQ</b> -00-1304-U1-HP		5mm Allen wrench
		6mm Allen wrench

#### **Tech Notes**

These guards help protect your vulnerable factory ABS sensors from rocks and debris.

Your factory hardware will be replaced with upgraded stainless bolts.

ABS guards are **NOT** side specific.

\*Do NOT over torque the bolts. They only require 6 ft-lbs of torque.\*

<sup>\*\*\*</sup>READ ALL INSTRUCTIONS THOROUGHLY FROM START TO FINISH BEFORE BEGINNING INSTALLATION! \*\*\*

#### **Installation Instructions:**


Locate your abs sensor on either the passenger or driver side. Remove the factory bolt holding the sensor down. Place the ABS guard over the sensor and replace the factory bolt with either the supplied 1/4" washer and M6 bolt or M8 bolt according to the fitment chart above. Adjust ABS guard rotation as needed and tighten. Repeat for opposite side.

### 2021+ Ford Bronco - Front





#### Rear





2011+ Ford Super Duty - Rear






Mon.–Fri. 8:00am–5:30pm and Sat. 8:00am–3:30pm Arizona Time. www.sdhqoffroad.com Page 4 of 9

2020+ GMC 2500HD- Rear





2022+ Toyota Tundra- Front





2019+ Chevy 1500 Front





Mon.–Fri. 8:00am–5:30pm and Sat. 8:00am–3:30pm Arizona Time. www.sdhqoffroad.com Page 5 of 9

2019+ Chevy 1500 Rear






2014-18 Chevy 1500- Rear





2020+ Jeep Gladiator Dana 44 Axle- Rear





Mon.–Fri. 8:00am–5:30pm and Sat. 8:00am–3:30pm Arizona Time. www.sdhqoffroad.com Page  $\bf 6$  of  $\bf 9$ 


2018+ Jeep Wrangler Dana 44 Axle- Rear





2019+ Ram 2500/2500 SRW- Rear





2019+ Ram 3500 DRW- Rear





Mon.–Fri. 8:00am–5:30pm and Sat. 8:00am–3:30pm Arizona Time. www.sdhqoffroad.com Page  ${\bf 7}$  of  ${\bf 9}$ 


2010+ Ford Raptor- Rear





2009+ Ford Raptor- Rear





2021+ Ram TRX- Rear





\*\*\*Double check all hardware is installed correctly and tight\*\*\*

\*\*\*Re-torque ALL bolts after 100 miles\*\*\*



190 S McQueen Rd Ste 109 Gilbert, AZ 85233

www.sdlngoffroad.com

Follow us on:



