





#### HANLEY TUBE LINED TILES

Crafted using a historical decoration technique, these handmade ceramic tiles are embellished with raised piping detail. Designed to correspond with our Hanley tile shapes and glazes, they can be used in a variety of manners, from a simple inlaid border to a decorative "tapestry" set within a tiled wall.

Here within is a selection of patterns and sizes that can be created in any combination of our 30 glaze colours. As each one is made by hand, you may also create your own design. We can play with scale, interpret a wallpaper or fabric motif, an architectural detail, or just about any pattern element you wish to translate onto tile.

Custom sizes and glaze colours also available. As with all handmade products slight shade variation will occur. Also because of the nature of the glazes used, crazing may occur. This will not affect the performance or serviceability of the tile. In fact, it adds to the unique characteristics of a handmade product.

Due to the intricacy of the production, these tiles are suitable only for smallerscale projects under 25 sqm.

#### LEAD TIMES

All tiles are made to order in 8-16 weeks depending on order size. Clients own designs are available but may add time to your order. There is no minimum order.

#### TILE SUITABILITY



INTERIOR ROOMS





FIREPLACE



KITCHEN SPLASHBACKS



BATHROOM WET-ROOM



OUTDOOR



SWIMMING POOLS




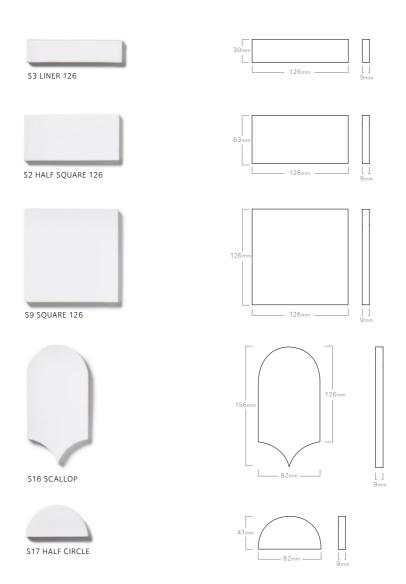
COMMERCIAL FLOORS











Can be mixed with our Hanley Traditional Tiles in solid colours. The same tile bases and glazes are used across both collections.

STANDARD SIZES - BASE TILES Sizes are nominal. Allowable variance 1.5%





GLAZE COLOURS

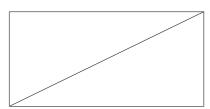


L1 LINER






L1 HALF SQUARE



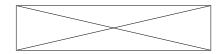


L1 SQUARE



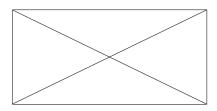


L2 LINER






L2 HALF SQUARE





L2 SQUARE







L3 LINER

LINES 4





L4 LINER

LINES 5

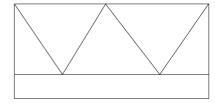




L5 LINER

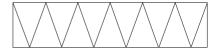
LINES 6





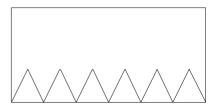
L6 HALF SQUARE






L7 LINER





L7 HALF SQUARE



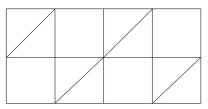













L8 HALF SQUARE





L8 SQUARE

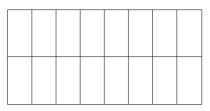


L9 LINER



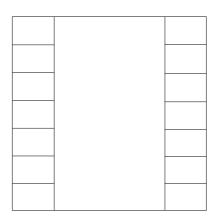


L9 HALF SQUARE

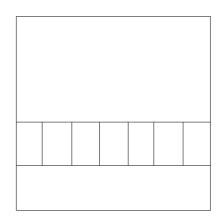




L9 SQUARE







L10 SQUARE






L12 HALF SQUARE



L12 SQUARE



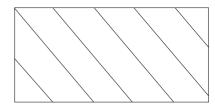









L13 HALF SQUARE



#### LINES 14



L14 HALF SQUARE





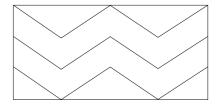


L15 LINER

## LINES 16


















#### L17 SQUARE

## LINES 18








L19 SQUARE

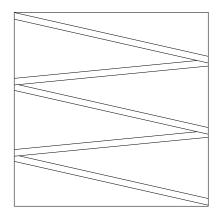
## LINES 20





L20 SQUARE





L21 SQUARE

#### **CURVES 1**

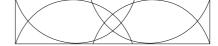




C1 LINER

## CURVES 2



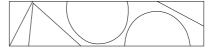


C2 LINER

## **CURVES 3**

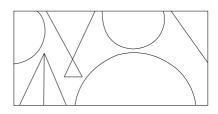








C3 HALF SQUARE



#### **CURVES 4**

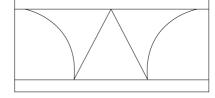




C4 LINER

**CURVES 5** 

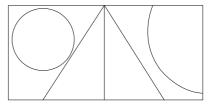




C5 HALF SQUARE

#### CURVES 6

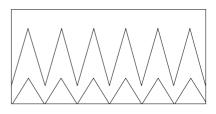




C6 HALF SQUARE

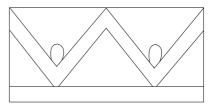


D1A HALF SQUARE



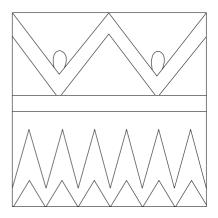


D1B HALF SQUARE





D1 SQUARE





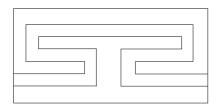


D2 HALF SQUARE

## DECORATIVE 3







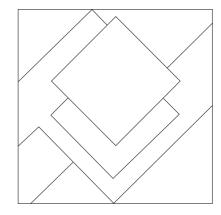
## **DECORATIVE 13**





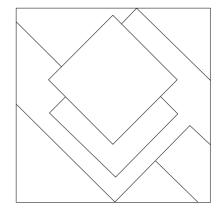




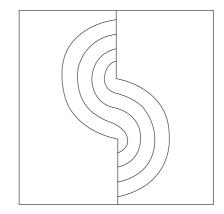














D5 SQUARE

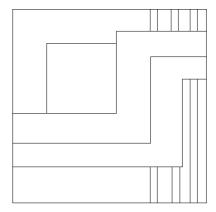
## DECORATIVE 6





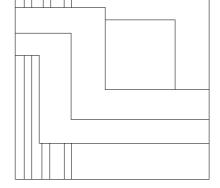






D7A SQUARE

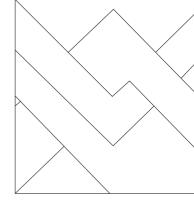




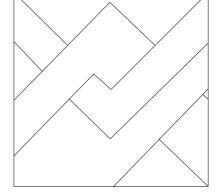
D7B SQUARE

## DECORATIVE 8A



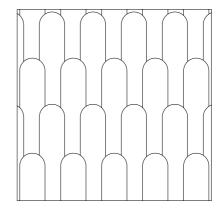






D8B SQUARE



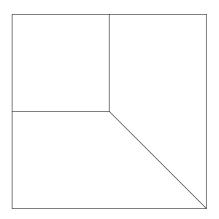



D9 SQUARE

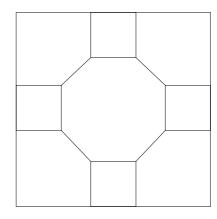
## DECORATIVE 10










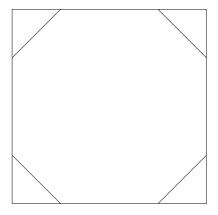


D11 SQUARE

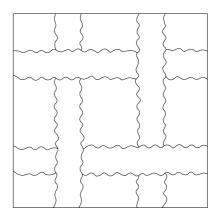
## DECORATIVE 12









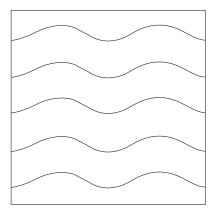


D14 SQUARE


## DECORATIVE 15












D16 SQUARE


## SCALLOP 1






## SCALLOP 2






## SCALLOP 3





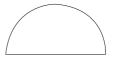
## TEARDROP SCALLOP





## HALF CIRCLE





S17



HANLEY SQUARE - Midnight L9 LINER - Wheat, Midnight HANLEY HALF-SQUARE - Translucent




HANLEY SQUARE - Midnight L6 - Midnight & Pomegranate



HANLEY SQUARE - Translucent L5 - Translucent & Pomegranate



HANLEY SQUARE - Seagrass D3 - Snow & Seagrass



HANLEY SQUARE - Midnight C4 - Snow, Midnight, Pomegranate



D7 SQUARE - Stone, Wheat, Watermelon




D6 SQUARE - Translucent, Straw, Primrose, Wheat




D4A & D4B - Teapot, Ocean, Primrose, Black




D9 SQUARE - Seagrass, Pomegranate




D10 SQUARE - Teapot, Fern, Mustard



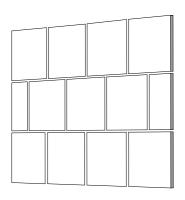
D10 SQUARE - Teapot, Fern, Mustard



D11 SQUARE - Ocean, Teapot, Cornflower

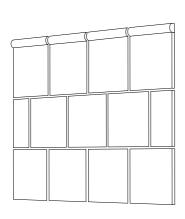


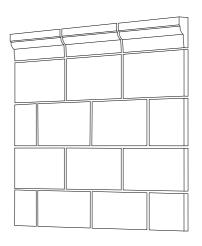
D11 SQUARE - Claret, Watermelon, Stone



GLAZED EDGE One or two edges can be glazed upon request

ROUNDED EDGE
A bullnosed edge can be added to most field tiles upon request



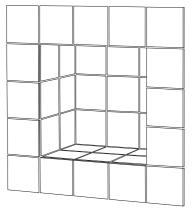


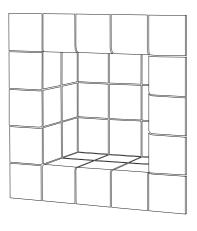
HALF ROUND TRIM

DADO TRIM

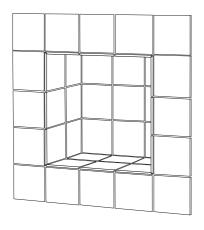
TILE TRIMS - FINISHING EDGES

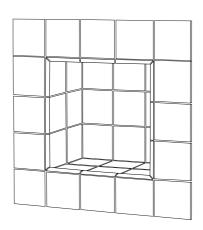






GLAZED EDGE ROUNDED EDGE

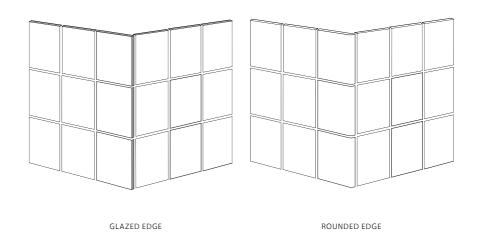


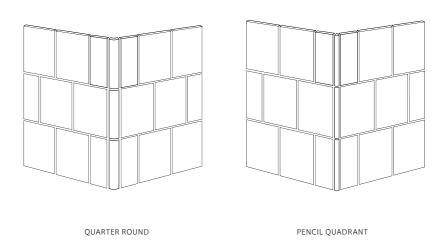


PENCIL QUADRANT QUARTER ROUND

TILE TRIMS - CREATING A NICHE







TILE TRIMS - EXTERNAL CORNERS







