


Rear Door Hanger Option Part# 014-110

Parts List:

- 1. Steel Door Hanger Frame
- 2. Two Rubber Caps




If you have questions, missing parts, or need technical help, call us toll free. You will get faster service and answers to your questions if you call us directly. Do not call your dealer, they will not be able to help you. Call us Monday thru Friday 9-4:30 MST at:

18662847428




3651 South 700 East Salt Lake City, Utah 84106 Toll Free 866 284 7428 www.hoistatop.com www.langeoriginals.com

Step 1.
Remove the two bolts on the lower section of the vertical bar.



Step 2.
Align the Door Hanger
Option with the holes on
the lower section of the
vertical bar.



Step 3.
Reattach the removed hardware from step one.

