

TABLE OF CONTENTS INTRODUCTION UNIT AT A GLANCE QUICK START GUIDE CHARGING YOUR DEVICE **FUNCTIONS** SOUND PROFILES AWARENESS MODE **GEL TIPS** SAFETY GUIDELINES FAQ & ADDITIONAL RESOURCES10 SUPPORT LIMITED WARRANTY SPECIFICATIONS

GEL TIPS

Please select the right size gel tip for

THE PERFECT FIT

SHOULD LOOK LIKE THIS

your ear size.

INTRODUCTION

Welcome to your new Raycon Earbuds!

We are Raycon. We create carefully crafted wireless audio products for go-getters who need tech that keeps up with them. We teamed up with expert engineers, leading taste-makers, and platinum artists to design products you'll love to use.

We believe in the early risers and the one-more-milers of the world. Premium audio, inspired by you.

Before using your product, we strongly encourage you to fully read through this user guide. You can also visit our support center at www.rayconglobal.com/support. This web page has more specific guidelines and helpful videos for you to navigate your product. For best performance, charge fully before first

Pairing ID: The Everyday Earbuds

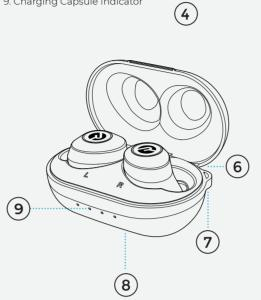
INTERNATIONAL MANUAL

For international versions of the manual, please visit www.rayconglobal.com/support.

UNIT AT A GLANCE



9. Charging Capsule Indicator



QUICK START GUIDE 1. Take your earbuds out of the capsule. Both earbuds will connect to each other automatically.



2. From the source device, go to Bluetooth settings and ensure Bluetooth is on. Search for "The Everyday Earbuds" and select it to pair.



3. Enjoy your Raycon Everyday Earbuds!

CHARGING YOUR DEVICE 1. Charging the Earbuds Place Earbuds in the Capsule



While charging, the lights on earbuds will be red, and charged when the light on both your earbuds and the lights on capsule will

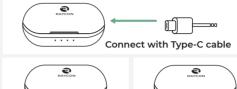
Fully Charged

Call / Play: about 8 hours Total battery life: 32 hours

2. Charging The Capsule

Charging

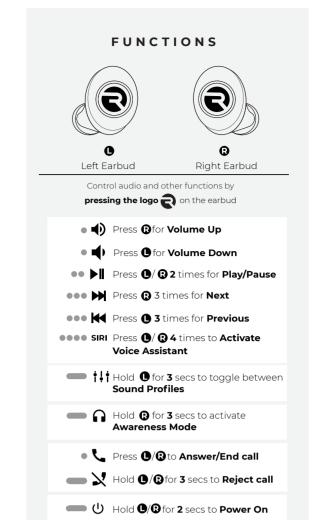
be green



The lights will be red when charging A fully charged capsule can completely recharge

the earbuds up to 3 times before needing to recharge the capsule. **Wireless Charging**: Simply place the case on any

Qi-compatible charging mat.



Hold **①**/**②**for **10** secs to **Power Off**

SOUND PROFILES Your sound, your way! As our sound profiles were crafted by artists and producers at the top of the industry, you're in good hands. **PURE SOUND** Our most refined sound, perfect clarity to hear every single note. **BALANCED SOUND** A leveled sound that is great for all around performance and warmth. **BASS SOUND** Our bass boosted sound, great for songs with strong beats and a go-to for bass lovers. Hold for 3 secs to toggle between sound profiles. AWARENESS MODE **AWARENESS MODE** Hear what's happening around you.

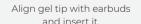
Hold **R** for **3** seconds to turn

Awareness Mode On/Off

HOW TO CHANGE GEL TIPS









Flip the gel tip back to front.

Make sure it is securely

attached before you use

Insert the





earbuds into earbuds slightly fit should forward. look like this.

SAFETY GUIDELINES



· Be wary of any edges, uneven surfaces, and metal parts, including on accessories and product packaging, to prevent any possible injury or damage.

· Listen to music at a proper volume to avoid damaging your hearing and the earbuds.

· Do not storage in high temperatures, such as in a hot vehicle or in direct sunlight.

· Do not expose the earbuds or any of its supplied parts to rain or other liquids for extended periods of time.

· Do not drop or cause undue impact to the earbuds.

· Do not modify, repair, or dismantle the product on your own.

· Do not use any diluent or volatile liquid to clean the product.

· Do not use the product in a hazardous location.

. Please keep your gel tips clean so that they don't interfere with your appreciation of the music.

FAQ & ADDITIONAL RESOURCES

Visit: www.rayconglobal.com/support

SUPPORT

If your device is not functioning correctly, please visit www.rayconglobal.com/support for customer support, and we will be more than happy to help you.

LIMITED WARRANTY

Visit: www.rayconglobal.com/warranty

SPECIFICATIONS

Model Number: RBE725 RDID: D725-21E-Q321 Bluetooth Name: The Everyday Earbuds Bluetooth Version: 5.2 Power Input: DC 5V / 300mA Capsule Battery Capacity: 3.7V / 400mAh Call / Play Time: About 8 hours Charging Time: About 1 hour Support Profiles: HSP / HFP / A2DP / AVRCP Sensitivity: 102 ± 3dB Frequency Response Range: 20 - 20000Hz Bluetooth Range: Up to 10 Meters

FCC WARNING

This device complies with part 15 of the FCC Rules. Operation is subject to the following two conditions: (1) this device may not cause harmful interference, and (2) this device must accept any interference received, including interference that may cause undesired operation. Any changes or modifications not expressly approved by the party responsible for compliance could void the user's authority to operate the equipment.

NOTE: This equipment has been tested and found to comply with the limits for a Class B digital device, pursuant to Part 15 of the FCC Rules. These limits are designed to provide reasonable protection against harmful interference in a residential installation. This equipment generates, uses, and can radiate radio frequency energy and, if not installed and used in accordance with the instructions, may cause harmful interference to radio communications. However, there is no guarantee that interference will not occur in a particular installation.

If this equipment does cause harmful interference to radio or television reception, which can be determined by turning the equipment off and on, the user is encouraged to try to correct

- Reorient or relocate the receiving antenna. - Increase the separation between the equipment and receiver.

the interference by one or more of the following

- Connect the equipment into an outlet on a circuit different from that to which the receiver is connected. - Consult the dealer or an experienced radio/TV technician for help. The device has been evaluated to meet general RF exposure statement. The device can be used in portable exposure condition without restriction

IC CAUTION:

- English:

This device complies with Industry Canada licence-exempt RSS standard(s). Operation is subject to the following two

(1) This device may not cause interference, and (2) This device must accept any interference, including interference that may cause undesired operation of the device.

- French:

Le présentappareilestconforme aux CNR d'Industrie Canada applicables aux appareils radio exempts de licence. L'exploitationestautorisée aux deux conditions suivantes: (1) l'appareil ne doit pas produire de brouillage, et

(2) l'utilisateur de l'appareildoit accepter tout brouillageradioélectriquesubi, mêmesi le brouillageest susceptible d'encompromettre le fonctionnement.



