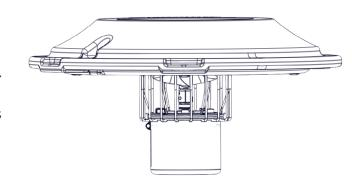


4400AF SURFACE AERATOR

OVERVIEW

- Complete package includes assembled motor unit, float, three mooring lines, and power cable.
- Operates in 19" (48cm) of water.
- Total package Listed by ETL to UL/CSA standards
- Corrosion protection for saltwater applications
- Intake near surface allows for shallow operation
- · Optional lighting



MOTOR UNIT

- 1HP, 120V, single phase
- 1750 RPM
- Oil cooled, continuous duty rated
- 17mm top and bottom bearings
- Thermal overload protection
- Fully unitized heavy-duty carbon ceramic mechanical seal
- Series 300 Austenitic stainless steel can with engineering grade thermoplastic top
- Sacrificial anode
- Custom-engineered UV-resistant thermoplastic 4 -blade propeller

POWER CABLE

- UL, CSA & NEC approved underwater rated cable
- 3 wire (L, N, G)
- Quick Disconnect standard on 12+ AWG cords, optional on smaller gauge cords
- Stainless steel strain relief on 12+ AWG cords
- 6' flex sleeving protection standard; optional for entire cord length

FLOAT

- UV-resistant linear low-density polyethylene
- Single-piece float
- Series 300 coated stainless steel hardware
- Three 50' braided nylon mooring ropes
- Optional coated stainless steel bottom screen

OPTIONAL CONTROL PANEL

- UL 508 Listed
- UL Type 3R/4X thermoplastic enclosure
- GFCI protection with 5ma trip level
- 24-hour mechanical aerator timer
- Photo eye for optional lighting
- 120V plug on 3' power cord



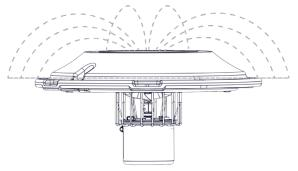
4400AF SURFACE AERATOR

| НР | Voltage / Phase / Hz | Running Amps | Locked Rotor Amps | Suggested Pond Size (SA)* | Min. Depth of Operation (in.) |
|----|----------------------|-----------------|----------------------|------------------------------|----------------------------------|
| 1 | 120V / 1 / 60 | 9.1 | 40 | Up to 1 | 19" |

^{*}Surface Acreage; also consider pond shape, depth, and oxygen demand.

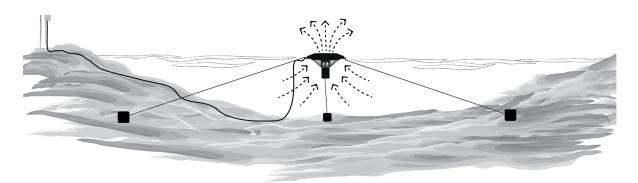
MODEL SPECIFICATIONS

| Model | Cord Length | Cord Gauge | Number of Boxes | Shipping Weight |
|-----------|----------------|---------------|--------------------|--------------------|
| 4400AF050 | 50 ft. | 14/3 | 2 | 62 lbs. |
| 4400AF100 | 100 ft. | 12/3 | 3 | 72 lbs. |
| 4400AF150 | 150 ft. | 10/3 | 3 | 95 lbs. |
| 4400AF200 | 200 ft. | 10/3 | 3 | 107 lbs. |



Unit + Pattern = 30" H x 50" W



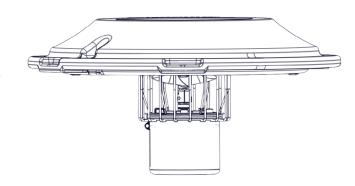




4400HAF SURFACE AERATOR

OVERVIEW

- Complete package includes assembled motor unit, float, three mooring lines, and power cable.
- Operates in 19" (48cm) of water.
- Total package Listed by ETL to UL/CSA standards
- Corrosion protection for saltwater applications
- Intake near surface allows for shallow operation
- · Optional lighting



MOTOR UNIT

- 1HP, 208-240V, single phase
- 1750 RPM
- Oil cooled, continuous duty rated
- 17mm top and bottom bearings
- Thermal overload protection
- Fully unitized heavy-duty carbon ceramic mechanical seal
- Series 300 Austenitic stainless steel can with engineering grade thermoplastic top
- Sacrificial anode
- Custom-engineered UV-resistant thermoplastic 4-blade propeller

POWER CABLE

- UL, CSA & NEC approved underwater rated cable
- 3 wire (L1, L2, G)
- Quick Disconnect standard on 12+ AWG cords
- Stainless steel strain relief on 12+ AWG cords
- 6' flex sleeving protection

FLOAT

- UV-resistant linear low-density polyethylene
- Single piece float
- Series 300 coated stainless steel hardware
- Three 50' braided nylon mooring ropes
- Optional coated stainless steel bottom screen

OPTIONAL CONTROL PANEL

- UL 508 Listed
- UL Type 3R/4X thermoplastic enclosure
- 20-Amp breaker
- GFCI protection with 5ma trip level
- 24-hour mechanical aerator timer
- Surge protector
- Use C85 panel if purchasing optional lighting



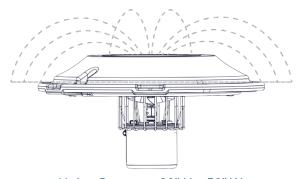
4400HAF SURFACE AERATOR

| HP | Voltage / Phase / Hz | Running Amps | Locked Rotor Amps | Suggested Pond Size (SA)* | Min. Depth of Operation (in.) |
|----|----------------------|-----------------|----------------------|------------------------------|----------------------------------|
| 1 | 208-240V / 1 / 60 | 4.4 | 20 | Up to 1 | 19" |

^{*}Surface Acreage; also consider pond shape, depth, and oxygen demand.

MODEL SPECIFICATIONS

| Model | Cord Length | Cord Gauge | Number of Boxes | Shipping Weight |
|------------|----------------|---------------|--------------------|--------------------|
| 4400HAF050 | 50 ft. | 14/3 | 2 | 66 lbs. |
| 4400HAF100 | 100 ft. | 14/3 | 2 | 70 lbs. |
| 4400HAF150 | 150 ft. | 12/3 | 3 | 85 lbs. |
| 4400HAF200 | 200 ft. | 12/3 | 3 | 93 lbs. |
| 4400HAF250 | 250 ft. | 12/3 | 3 | 99 lbs. |
| 4400HAF300 | 300 ft. | 12/3 | 3 | 106 lbs. |
| 4400HAF400 | 400 ft. | 12/3 | 3 | 120 lbs. |
| 4400HAF500 | 500 ft. | 10/3 | 3 | 134 lbs. |



Unit + Pattern = 30" H x 50" W



