

EXP12120 (12V 12Ah)

O -			- 41	
Sn	eci	TIC	9TI	Λn
UD	CUI		au	OH

Cells Per Unit	6				
Voltage Per Unit	12				
Nominal Capacity	12Ah@20hour-rate to 1.75V per cell @77°F				
Weight	Approx. 7.94 lbs (Tolerance±3.0%)				
Internal Resistance	Approx. 16.5 m Ω				
Terminal	F2				
Max. Discharge Current	120A (5 sec)				
Short Circuit Current	590A				
Design Life	6~8 years (Float charging)				
Max. Charging Current	3.6 A				
Reference Capacity	C3 9.29AH C5 10.5AH C10 11.2AH C20 12.0AH				
Standby Use Voltage	13.7V~13.9V @ 77°F Temperature Compensation: -3mV/°C/Cell				
Cycle Use Voltage	14.6 V~14.8V @ 77°F Temperature Compensation: -4mV/°C/Cell				
Operating Temperature Range	Discharge: -4°F~140°F Charge: 32°F~122°F Storage: -4°F~140°F				
Normal Operating Temperature Range	77°F±41°F				
Self Discharge	EXP Valve Regulated Lead Acid (VRLA) batteries can be stored for up to 6 months at 77°F, after which recharging is recommended. The monthly self-discharge ratio is less than 3% at 77°F. Please ensure that you charge the batteries before using them.				
Container Material	A.B.S. UL94-HB, UL94-V0 Optional.				



The EXP series is a general-purpose battery with a designed life of 6~8 years in float service. It meets the standards of IEC, JIS, BS, GB/T, and YD/T. With advanced AGM valve-regulated technology and high-purity raw materials, the EXP series battery maintains high consistency for better performance and reliable standby service life. It is suitable for UPS/EPS, medical equipment, emergency lighting, and security system applications.







ISO 9001

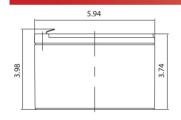
ISO 14001

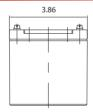
OHSAS 18001

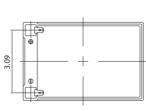


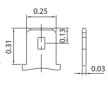


Dimensions









F2 TERMINAL

Length	5.94 ± 0.06in				
Width	3.86 ± 0.06in				
Height	3.74 ± 0.06in				
Total Height	3.98 ± 0.06in				
Terminal	Value				

Unit: inch

Constant Current Discharge Characteristics : A (77°F)												
F.V/Time	5MIN	10MIN	15MIN	30MIN	1HR	2HR	3HR	4HR	5HR	8HR	10HR	20HR
1.60V	75.88	53.63	38.77	22.27	12.22	7.503	5.640	4.553	3.773	2.428	1.972	1.041
1.65V	70.56	50.68	37.06	21.38	11.80	7.263	5.466	4.430	3.675	2.401	1.948	1.025
1.70V	63.67	46.65	34.71	20.43	11.42	7.024	5.317	4.310	3.579	2.364	1.919	1.012
1.75V	57.04	42.70	32.30	19.53	11.00	6.778	5.159	4.199	3.489	2.331	1.893	1.000
1.80V	50.09	38.66	29.83	18.67	10.58	6.536	4.999	4.079	3.399	2.291	1.869	0.990
1.85V	39.75	31.59	24.75	16.08	9.488	5.988	4.621	3.791	3.170	2.151	1.760	0.940

Constant Power Discharge Characteristics : WPC (77°F)												
F.V/Time	5MIN	10MIN	15MIN	30MIN	1HR	2HR	3HR	4HR	5HR	8HR	10HR	20HR
1.60V	125.8	91.16	67.77	40.44	22.96	14.22	10.77	8.742	7.272	4.742	3.877	2.050
1.65V	118.3	87.80	65.75	39.23	22.30	13.83	10.48	8.537	7.110	4.699	3.835	2.021
1.70V	109.2	82.32	62.51	37.88	21.71	13.45	10.24	8.336	6.949	4.637	3.782	1.999
1.75V	100.0	76.71	59.01	36.58	21.04	13.04	9.981	8.154	6.798	4.582	3.737	1.977
1.80V	89.68	70.65	55.26	35.31	20.36	12.64	9.710	7.948	6.646	4.514	3.694	1.960
1.85V	72.68	58.76	46.51	30.72	18.37	11.64	9.016	7.415	6.218	4.247	3.482	1.863



EXP12120 (12V 12Ah)

