

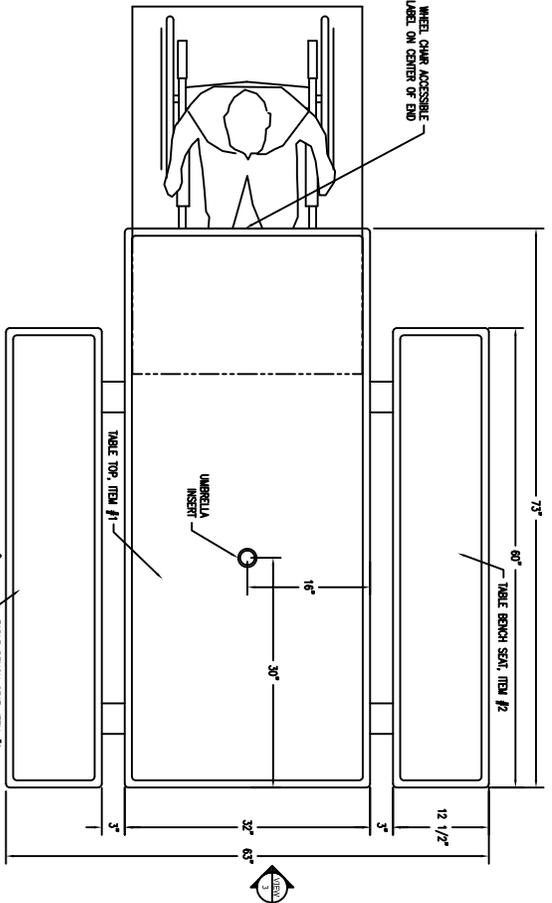


MANUFACTURED BY:  
**Crowd Control Warehouse**

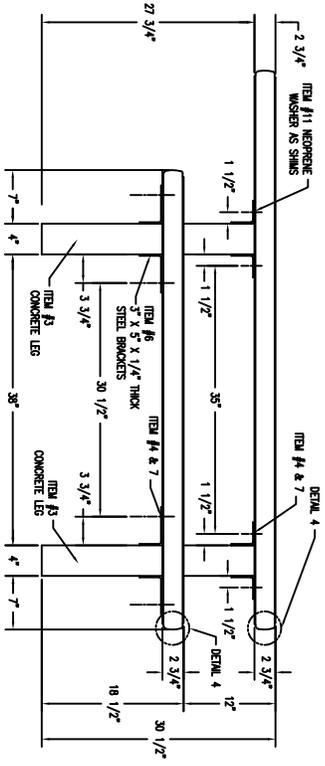
PARTS SCHEDULE FOR TF9230 TABLE SET			
ITEM #	DESCRIPTION	QTY	PART NO.
1	CAST CONCRETE TABLE TOP	1	TF9228
2	CAST CONCRETE SEAT	2	TF9365
3	HARDWARE KIT (CONTAINS BELOW ITEM #4-11)	1	TF9010-44

PARTS SCHEDULE FOR HARDWARE KIT TF9010-44			
ITEM #	DESCRIPTION	QTY	PART NO.
4	3/8" FLAT WASHER PLATED STEEL	24	PP110693
5	3" X 3" TABLE - 10 - LEG BRACKETS, 3/16" THICK STEEL, BUFF COLOR	4	RM10935
6	3" X 5" SEAT - 10 - LEG BRACKETS, 1/4" THICK STEEL, BUFF COLOR	8	RM10939
7	3/8"-16 X 1" UNC HEX HEAD BOLTS S/S	24	RM10261
8	7/16"-14 X 5 1/2" UNC HEX HEAD BOLTS PLATED	12	PP10194
9	7/16"-14 UNC NYLON LOCKING HEX NUT PLATED	12	PP10200
10	7/16"-14 FLAT WASHER PLATED	12	RM10635
11	NEOPRENE WASHER	8	PM10365

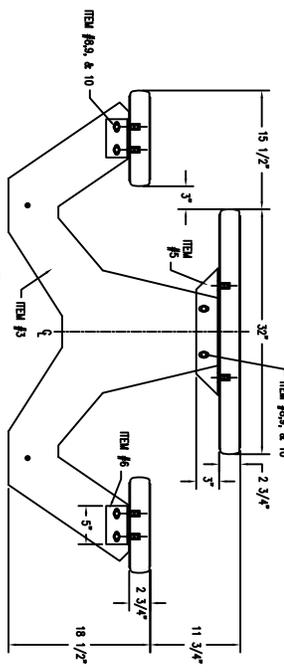
OPTIONAL ANCHOR KIT			
ITEM #	DESCRIPTION	QTY	PART NO.
OPTIONAL	OPTIONAL ANCHOR KIT	1	700652



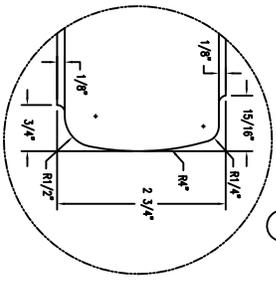
1 TOP VIEW  
 Scale: 1/8" = 1"



2 SIDE VIEW  
 Scale: 1/8" = 1"



3 SIDE VIEW  
 Scale: 1/8" = 1"



4 TABLE TOP & SEAT EDGE DETAIL  
 Scale: 1/8" = 1"

REVISIONS				DRAWN BY		JOB		MATERIAL	
NO.	DATE	BY	NO.	DATE	SCALE	AS NOTED	DATE	REV. NO.	DESCRIPTION
1			4				6/15/10		CONCRETE
2			5						LBS
3			6						1 OF 2