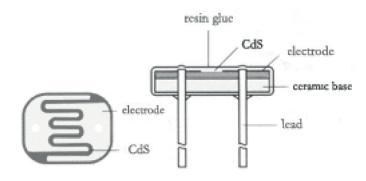


GL5528 Light Dependent Photoresistor

This device consists of a resistor which is made of semiconductor material whose conductance changes with variations in luminance. The device can be manufactured with different figures and illuminated areas. Photoresistors are widely used in many industries, such as toys, lamps, cameras, etc.



Schematic drawing



Performance and features

Coated with epoxy Good reliability Small volume High sensitivity

Fast response Good spectrum characteristic

Typical applications

Camera automatic photometry Photoelectric control

Lighting control Annunciator

Industrial control Light control switch

Light control lamp Electronic toy

Test conditions

Maximum external voltage:

Maximum voltage to be continuously given to component tin the dark.

Dark resistance: Refer to the resistance ten seconds after the 10Lux light is shut up.

Maximum power consumption:

Maximum power at the environmental temperature 25°C.

Light resistance: Irradiated by 400-600Lux light for two hours, then test with 10Lux under standard light source A (as colour temperature 2856K).

Y **value:** Logarithm of the ratio of the standard resistance value under 10Lux and that under 100Lux.

$$\Upsilon = \frac{Lg(R10/R100)}{Lg(100/10)} = Lg(R10/R100)$$

R10, R100 are the resistances under 10Lux and 100Lux respectively.

Types and specification

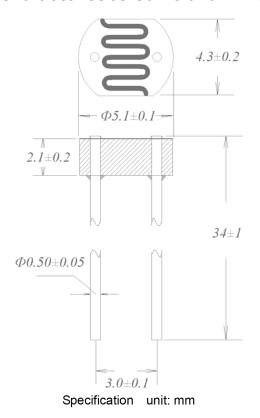
Specification	Specification Type		Maximum power	Environmental temperature	Spectrum peak value
Φ5 Series	GL5528	150	100	-30~+70	540

Specification	Light resistance (10Lux) (ΚΩ)	Dark resistance (MΩ)	γ_{10}^{100}	Response time (ms)		Illuminance resistance
				Increase	Decrease	Fig. No.
Φ5 Series	10-20	1	0.6	20	30	3

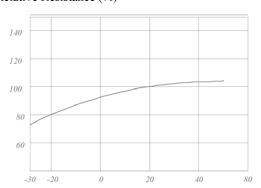


GL5528 Light Dependent Photoresistor

Main Characteristics Curve and Dimensions

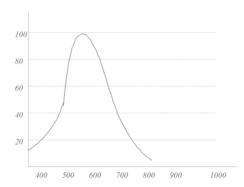


Relative Resistance (%)



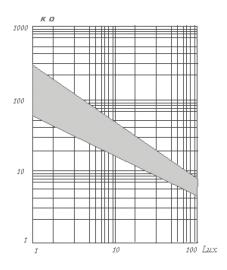
 $\label{eq:temperature} \mbox{Temperature ($^{\circ}$C)}$ $\mbox{Temperature-Property}$

Relative Response (%)



 $Wave length \ \lambda \ (nm)$ Spectrum Response Characteristic

Illuminance-Resistance Characteristics Curve



Packing and Precaution

This product is packed with the environmental protection material.

Avoid high temperature and humidity for storing.

Soldering should be completed in the shortest possible time.

It is recommended that the soldering should keep 4mm away from ceramic substrate.