# MANUAL DE LA PIZZA Ovens

## **General Features:**

- Quality Construction for long life
- Stainless Steel Front Standard
- Pizza Deck Standard
   Large 52"x 36"x 9"compartment
   1½" pizza stone
- Large Capacity
   Twenty 9"(22.9cm) pizzas,
   Twelve 12" (30.5cm) pizzas,
   or Six 16" (43.2cm) pizzas
- Energy Efficient
   New energy-saving
   "Power-Pak" burner system
   coupled with our unique baffle
   system for even heat and
   better baking
- Full Range Thermostat 300°F 650°F (149°C 343°C)
- Space saver
   Only 60" wide
- Stackable
   Double cooking capacity
- Easily Serviceable
   All controls can be replaced from the front of the unit
- Power Gas - LP or NAT
- Specific features
   of the CW100P listed back

# **Warranty:**

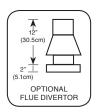
One year parts and labor

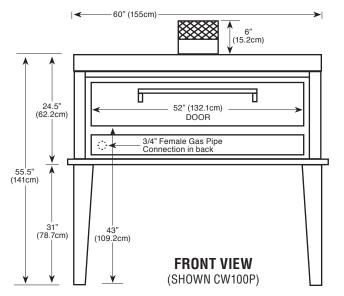


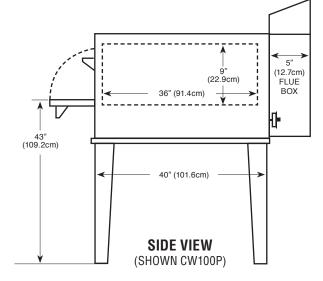
# **MORE FOR LESS**

More Cooking Space per Floor Space More Cooking Capacity per Sales Dollar More Performance per Gas Dollar











Large capacity 52"x36"x1.5" Deck

### **Durable Construction**

The CW100P is built with *prime 16-gauge cold-rolled top* and 18-gauge sides with a 12-gauge base. The *interior is made of Armco Type 1, 16-gauge aluminized steel*. Also, the CW100P comes standard with a *stainless steel front* made of high quality 18-gauge stainless steel; the door interior is 18 gauge stainless as well.

### **Energy Efficiency**

The CW100P is equipped with our *new energy-saving* "Power-Pak" 5-cell burner system and our unique baffle system. These make the oven highly efficient and helps eliminate hot spots. The *heavily insulated walls*, coupled with our special vent system, reduces heat loss yet keep your gas dollars from going up the stack. The CW100P is well-powered by 100,000 BTUs which increases its efficiency and recovery rate.

### **Capacity**

The CW100P has a super size 52"x36"x9" deck. Actual cooking capacity depends on the size of the pizza you are cooking. The CW100P will hold at least twenty 9" pizzas, twelve 12" pizzas, or six 16" pizzas. Cooking time will vary according to product, but will average between 6-8 minutes.

### **Space Saver**

Because the controls are under the door, the CW100P requires less installation space than our competition. This enables you to free up valuable kitchen and/or hood space. The actual width needed is a mere 60" for one super size 52"x36" deck, almost a foot less than the



Adjustable Legs

competition. The CW100P *can convert into a CW200P* by stacking, either initially or after your business grows. This option gives you two 52"x36" decks in only 60"of space.

### **Design Plus**

The CW100P has the controls in lower front for ease of of operation and space savings. This also places the controls in their own air-conditioned area so they are not affected by outside influences. In addition, the CW100P is totally thermocoupled and allows you to replace individual parts as opposed to throwing away the whole system.

