

U.S.A FOODSERVICE DIVISION

TRUE MANUFACTURING CO., INC.

2001 East Terra Lane • O'Fallon, Missouri 63366-4434 • (636)240-2400 Fax (636)272-2408 • Toll Free (800)325-6152 • Intl Fax# (001)636-272-7546 Parts Dept. (800)424-TRUE • Parts Dept. Fax# (636)272-9471 • www.truemfg.com Model:

TDR36-RISZ1-L-B-S-1

True Draft Refrigerator:

Reach-In Single Zone Refrigerator

Project Name	LOCATION	
Ітем #	QTY	AIA#
Model #		SIS#



FEATURES

- R290 Hydrocarbon refrigerant
- Temperatures of 33°F to 38°F (.5°C to 3.3°C)
- Exterior: Black powder coated cold rolled steel with stainless steel countertop
- Interior: Stainless steel
- RCU Technology
- ▶ White LED interior lighting
- NSF/ANSI standard 7 compliant for the storage and/or display of packaged or bottled product
- UL Rated for outdoor use
- Three (3) interior access ports
- Field reversible doors
- Zero clearance (side and back)
- Front air intake / front air discharge
- Electronic temperature control with exterior digital display
- 15" (381mm) surface mounted drip tray trough
- 3" (77mm) diameter insulated column with single faucet and 2-way manifold

ROUGH-IN DATA

Specifications subject to change without notice. Chart dimensions rounded up to the nearest 1/8" (millimeters rounded up to next whole number).

Cabinet Dimensions Cord Crated Capacity (inches) 115V/60/1 Length‡ Weight Voltage (mm) 1/4 **Home Brew** Slim 1/4 (total ft.) (lbs.) Model Doors Shelves **Barrels Barrels Barrels Barrels Barrels** W D† H* HP Amps NEMA (total m) (kg) TDR36-RISZ1-L-B-S-1 0 4 3 2 1 36 241/8 343/4 1/5 1.8 5-15P 10 **TBD** 914 631 881 3.04 **TBD**

- † Depth does not include 1½" (35 mm) for door handles.
- * Height does not include 15¾" (400 mm) for draft tower or ¼" (7 mm) for leg levelers
- ‡ Cord length listed represents usable cord length.



Model:

TDR36-RISZ1-L-B-S-1

True Draft Refrigerator:

Reach-In Single Zone Refrigerator

TIP®

KEG CAPACITY

2

3

4

OUARTER / HALF

SLIM OUARTER

BARREL

BARREL

SIXTH

BARREL

BARREL

HOME BREW

ADDITIONAL FEATURES

REFRIGERATION SYSTEM

- Factory engineered, self-contained, capillary tube system
- Environmentally friendly R290 hydrocarbon refrigerant
- Forced air refrigeration system which maintains 33°F to 38°F (.5°C to 3.3°C) product temperatures
- Exclusive RCU technology allows for the reversing of the condensor fan motor, helping to keep the condensing coil clean and reduce the negative effects of a dirty coil

CABINET CONSTRUCTION

- Exterior: Black, powder coated cold-rolled steel with stainless steel countertop.
- Interior: Stainless steel floor and sides with ABS plastic ceiling
- Insulation: Entire cabinet is foamed-in-place using a high density, polyurethane insulation that has zero ozone depletion and zero global warming potential
- Base fitted with leg levelers

DOORS

- Door locks standard
- Field Reversible Doors standard (reverse hinge kit included)
- Door threshold with reinforced lip

MODEL FEATURES

- NSF/ANSI standard 7 compliant for the storage and/or display of packaged or bottled product
- UL approved for outdoor use
- Electronic temp control with exterior digital display
- Three (3) access ports standard (see drawing for locations)
- 3" (77mm) diameter insulated column with single faucet and 2-way manifold
- 15" (381mm) surface mounted drip tray trough
- Supplied chill hose directs cold air into draft columns

ELECTRICAL

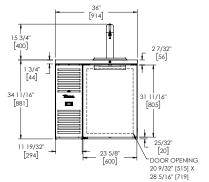
 Unit completely pre-wired at factory and ready for final connection to a 115/60/1 phase, 15 amp dedicated outlet. Cord and plug set included.



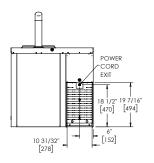
OPTIONAL FEATURES/ACCESSORIES Upcharge and lead times may apply.

- ☐ TruLumina® 14-Color LED lighting
- ☐ Castors: % " (23 mm) rollers, 2" (51mm), 3" (77mm), 4" (102mm), 5" (127mm) castors
- ☐ 6" (153mm) legs
- ☐ 6" (153mm) seismic legs
- ☐ Optional draft towers available (contact factory)
- ☐ Alternative temperature zones available (contact factory)
- ☐ Right side compressor

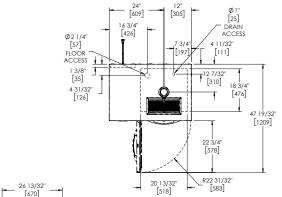
PLAN VIEW







BACK VIEW



TOP VIEW



PLAN VIEW NOTES

- Dimensions in brackets are in millimeters.
- Depth does not include 1 ½ " (35 mm) for door handles.
- Height does not include 15 ¾ " (35 mm) for draft tower.
- Height does not include ¼ " (7 mm) for leg levelers

SPECIFICATIONS SUBJECT TO CHANGE WITHOUT NOTICE METRIC DIMENSIONS ROUNDED UP TO THE NEAREST WHOLE MILLIMETER



TRUE MANUFACTURING CO., INC.

[631]

20 3/4" [527] 30 27/32" [784]

24 21/32

OPPOSITE

3 15/16" [100]

SIDE VIEW