BMASTER-BILT® Refrigeration Solutions

Quick Ship Walk-In

Nominal Size: 10'0" x 10'0"



General

Walk-ins will be constructed of prefab, precision formed, modular panels designed for accurate, rapid field assembly and in compliance with the general construction as described in the *Master-Bilt®* Architectural Specifications and General Design Information binder.

Per DOE requirements, panels and doors are designed and certified for use in walk-in cooler and freezer applications.

Insulation

4" thick rigid polyurethane, pour-type, foamed-in-place. R-values for 4" thick panels are:

- Cooler walls, ceilings and doors: R-25
- Freezer walls, ceilings and doors: R-32
- Freezer floors: R-28

Metal Finishes

Interior and exterior wall and roof finish of walk-in coolers and freezers is 26 gauge acrylic coated stucco galvanized steel. Floor interior finish is .080 textured aluminum. Floor panels are designed to support an evenly distributed load of 700 lbs. per square foot loading (stationary load).

Entrance Door

Stock walk-ins will be complete with one (1) each infitting (flush-mount) self-closing entrance door. Standard V-Series doors are 36" x 78" with the following energy consumption (kWh/day):

- Coolers: 2.77
- Freezers: 7.79

Entrance door includes:

- Adjustable backing plate for each hinge providing for in-field adjustment of door hinges
- Two (2) spring loaded cam-lift hinges
- Hydraulic door closure
- Deadbolt-locking handle
- Pre-wired compact fluorescent vapor-proof light fixture
- Inside safety release
- Mounted dial thermometer
- Magnetic gaskets along the top and both sides
- An adjustable double vinyl wiper gasket along bottom
- Drip guard over door in outdoor models

Self-Contained Refrigeration System

Dedicated medium temp outdoor condensing units meet the DOE requirement of a min. AWEF rating of 7.61 (Btu/W-h).

PRS-2 series refrigeration systems consist of a condensing unit

and evaporator coil fully assembled inside a mill finish aluminum housing. Each system provided wired, piped, evacuated, optimally charged and run tested. All models are ready to mount on top of a Master-Bilt® walk-in cooler or freezer. PRS-2 systems may be specified for compartments 13'6" long and under.

Some indoor models will be provided with power cord for direct plug in to receptacle. Additionally, systems will contain a factory mounted diffuser with trim pieces provided loose for finishing box opening on inside. The evaporator grille is designed to mount flush or recessed within a 4" thick ceiling panel.

Systems for medium temperature applications are air defrost. Low temperature models feature electric defrost.

 $\overline{\text{All}}$ units contain R-404A refrigerant and are designed to operate in ambient temperatures up to 100°F . Systems for outdoor walk-ins also contain a crankcase heater, drainline heater, head master and weather hood.

Ratings and Listings

- · Structural Strength
- A.S.T.M. E-84-94, D-1929-91a, D-482-91, D1622-93
- U.L. and C-U.L. listed doors
- N.S.F. Listed
- N.Y.C. Approval #59-85
- State of Oregon (consult factory)
- City of Houston Approval
- State of Wisconsin Approval
- State of California Bureau of Home Furnishings and Thermal Insulation Manufacturer Approval
- Type I Fabricator's License Approval
- Toxicity Evaluated
- Fully compliant with all Federal EISA requirements effective January 1, 2009

Reports available from factory on request.

Warranty

18 months limited parts and labor and extended four year compressor warranty. Panels are covered for 15 years.

Options

- Door & frame kickplates (shipped loose)
- 4 foot fluorescent light fixtures shipped loose (less bulbs)
- 4 foot LED light fixtures (shipped loose)
- Vinyl strip curtains for entry doors (shipped loose)
- Exterior door ramps

ORDERING GUIDE

EXAMPLE: MB5721010CIR

N AD C	1.0	10
MB5	 10	10

FAMILY	HEIGHT	WIDTH	LENGTH	TEMPERATURE	LOCATION	PRS-2 REFRIGERATION TYPE	DOOR SWING
Master-Bilt® 5-day Quick Ship	72 - less floor 82 - less floor 76 - with floor 86 - with floor	10 - 9'8" actual	10 - 9'8" actual	C - cooler 35-38°F F - freezer -10°F (requires floor)	I - indoor O - outdoor	Blank - standard HD - heavy-duty	R - right L - left

PRS-2 SELF-CONTAINED REFRIGERATION DATA

	BTUH	BTUH					ELECT	RICAL	DATA			
	@ 90°F	@ 90°F										
	-10°F	35°F										
PRS-2	вох	вох	REFG.	DIMENSIONS		DEFROST	COMPRESSOR				NEMA	SHIP WT.
MODEL	TEMP	TEMP	TYPE	SEE FIGURE	HP	AMPS	RLA AMPS	MCA	MOP	VOLTAGE	PLUG	LB/KG

INDOOR

COOLER – CE	COOLER – CEILING MOUNT SYSTEM, STANDARD DUTY													
PHHZ0100B	N/A	7382	R-404A	NL	1	N/A	11.0	16.7	20	208-230/60/1	N/A	410/186		
FREEZER – CE	FREEZER – CEILING MOUNT SYSTEM, STANDARD DUTY (7'6" HEIGHT)													
PHXZ0150B	4702	N/A	R-404A	NL	11/2	12.2	11.4	17.2	25	208-230/60/1	6-20P	525/239		
FREEZER – CE	FREEZER – CEILING MOUNT SYSTEM, STANDARD DUTY (8'6" HEIGHT)													
PHXZ0201B	7916	N/A	R-404A	NL	2	11.4	11.2	18	20	208-230/60/1	N/A	611/278		

COOLER – CE	ILING MO	UNT SYS	TEM, HE	AVY DUTY		COOLER – CEILING MOUNT SYSTEM, HEAVY DUTY													
NA NA																			
FREEZER – CI	FREEZER – CEILING MOUNT SYSTEM, HEAVY DUTY (7'6" HEIGHT)																		
PHXZ0200B	6223	N/A	R-404A	NL	2	10.2	11.4	16.6	25	208-230/60/1	6-20P	525/239							

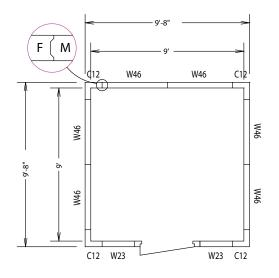
OUTDOOR (Dedicated medium temp outdoor condensing units meet the DOE requirement of a minimum AWEF rating of 7.61 Btu/W-h).

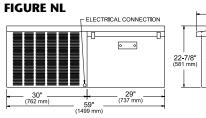
COOLER – CE	COOLER – CEILING MOUNT SYSTEM, STANDARD DUTY													
PHHZ0100BT	N/A	7382	R-404A	NL	1	N/A	11.0	16.7	20	208-230/60/1	N/A	480/218		
FREEZER – CE	FREEZER – CEILING MOUNT SYSTEM, STANDARD DUTY (7'6" HEIGHT)													
PHXZ0200BT	6223	N/A	R-404A	NL	2	8.5	11.4	16.6	25	208-230/60/1	N/A	565/257		
FREEZER – CE	FREEZER – CEILING MOUNT SYSTEM, STANDARD DUTY (8'6" HEIGHT)													
PHXZ0201BT	7916	N/A	R-404A	NL	2	10.3	11.0	17	20	208-230/60/1	N/A	691/314		

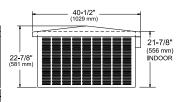
COOLER – CE	COOLER – CEILING MOUNT SYSTEM, HEAVY DUTY													
NA NA														
FREEZER – CE	FREEZER – CEILING MOUNT SYSTEM, HEAVY DUTY (7'6" HEIGHT)													
PHXZ0201BT	7916	N/A	R-404A	NL	2	10.3	11.0	17	20	208-230/60/1	N/A	691/314		

PRS-2 refrigeration is sized for holding duty only. If the ambient is higher than 100°F or pull down capacity is required, a regular (non-quick ship) quote will be needed.

DIMENSIONAL DATA







Note: Door can be installed in any W46 panel location.



908 Highway 15 North • New Albany, MS 38652 PHONE: 800-647-1284 or 662-534-9061 • FAX: 800-232-3966 or 662-534-6049 • www.master-bilt.com