

ITEM NO:	
PROJECT:	
DATE:	

Refrigerated Self-Service Case



	Lengths include end panels
□ HMO2653R	26-3/4"L x 34-1/8"D x 52-5/8"H
□ HMO3953R	38-3/4"L x 34-1/8"D x 52-5/8"H
□ HMO5153R	50-3/4"L x 34-1/8"D x 52-5/8"H
□ HMO6353R	62-5/8"L x 34-1/8"D x 52-5/8"H
□ HMO7553R	75-1/8"L x 34-1/8"D x 52-5/8"H

STANDARD FEATURES

- Breeze™ w/EnergyWise s/c refrigeration
- Clear glass shelves, lighted (LED 3500K)
- Compressor air rear intake, front discharge. Toe kick cannot be blocked
- Condensate pan (self-contained refrig. only)
- Flat front panel
- Integrated average product temperature of 40°F or less
- LED 3500K top & shelf lights
 One year parts & labor; 5 year compressor warranty
- Open reach-in front
- Shelving removable and adjustable on 1" centers
- Upper & lower rear areas white

		pper & lower rear areas writte						
Features	Standard	Options						
EXTERIOR COLOR	□ Laminated (non-premium) Confirm	□ Laminated (premium) Confirm pattern/grain direction						
	pattern/grain direction	□ Stainless steel (includes rear of case)						
INTERIOR COLOR	□ Black	□ Stainless steel						
		□ White						
REAR EXTERIOR COLOR	□ Painted - White	□ Painted - Black						
		□ Stainless steel (w/stainless ext. only)						
TRIM COLOR	□ Black	□ Silver						
BASE	□ Levelers	□ 6"H legs						
		□ Casters (n/a with remote)						
END PANEL LEFT	□ Full end panel w/mirror interior	 Cutaway with glass - cases cannot be joined w/o end 						
		panels						
END PANEL RIGHT	□ Full end panel w/mirror interior	 Cutaway with glass - cases cannot be joined w/o end 						
		panels						
UPPER REAR	□ Solid back panel	□¹ Clear glass rear sliding doors w/o lock						
		□ Solid rear swinging door(s) w/o lock (specify hinge LH						
		or RH)						
ELECTRICAL CONNECT	□ 6' straight blade power cord	□ 6' locking power cord (self-cont.)						
	(self-cont.)	□ Electrical leads (remote)						
REFRIGERATION	□ Breeze™ w/EnergyWise s/c	 Note: Remote doesn't incl Conds unit. Floor drain reqd. 						
	refrigeration	□ Remote w/thermostat, solenoid & TXV						
MISCELLANEOUS		□ Rear door lock						
		□ Second year parts & labor warranty (excludes						
		compressor)						
ACCESSORIES		□ Clean Sweep® coil cleaner (n/a w/remote)						
		□ Night curtain, retractable, non-locking						
		□ Price tag molding (matches interior color)						
		 Removable wire security cover, locking 						

Option Notes: 1 - HMO3953R; HMO5153R; HMO6353R;

HMO7553R

2 - HMO2653R





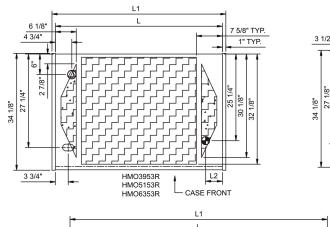
Product Specifications

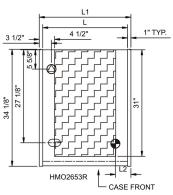
Intended Environment: Type I - Designed to operate in ambient conditions of 75°F with 55% relative humidity unless noted otherwise in system information below.

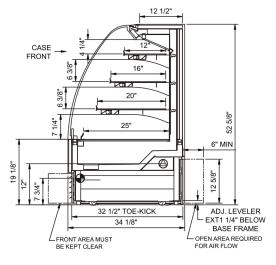
Intended Product To Be Displayed Warmest Avg Prod Temp ° F All Packaged refrigerated products

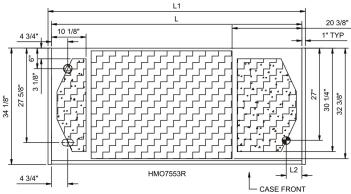
PLAN VIEW

SIDE VIEW









NOTE: ALL DIMENSIONS APPROXIMATE

ELECTRICAL JUNCTION BOX (SUPPLIED WITH 6" LEADS OR POWER CORD).

REMOTE FLOOR SINK & UTILITIES ACCESS AREA.

LOCATION OF DRAIN TUBE FOR REMOTE REF. ONLY (SUPPLIED WITH 3/4" OR 11/2" PVC TUBE). REFRIGERATION LINE CONNECTION.

SELF-CONTAINED CASE SERVICE ACCESS AREA.

DRY CASE SERVICE ACCESS AREA.

Model Technical Specifications															
									Amps	18/	140	NEMA DI	207		Est
Model	L"	L1"	L2"				Phs	Freq	***	Watts	Wires	NEMA Plug	SST	BTUH	Wt
HMO2653R N/A	26.75	7.88	Remote(Type I)	Circuit #1	110-120	1	60	1.11	116	2+G	Leads Multiple	24.00	2970	700	
				Self-Contained	Circuit #1	110-120	1	60	12.00	1,356	2+G	5-15P or L5-15P	N/A	N/A	
HMO3953R N/A	38.75	88.75 4.88	Remote(Type I)	Circuit #1	110-120	1	60	1.20	131	2+G	Leads Multiple	24.00	4350	750	
				Self-Contained	Circuit #1	110-120	1	60	14.62	1,313	2+G	5-20P or L5-20P	N/A	N/A	
HMO5153R N/A	50.75	75 4.88	Remote(Type I)	Circuit #1	110-120	1	60	1.95	200	2+G	Leads Multiple	24.00	5475	900	
				Self-Contained	Circuit #1	110-120	1	60	16.00	1,707	2+G	5-20P or L5-20P	N/A	N/A	
HMO6353R N/A	62.63	8.88	Remote(Type I)	Circuit #1	110-120	1	60	2.20	214	2+G	Leads Multiple	20.00	6600	1,000	
				Self-Contained	Circuit #1	208-240	1	60	11.17	1,849	2+G	6-15P	N/A	N/A	1
HMO7553R N/A	75.13	4.63	Remote(Type I)	Circuit #1	110-120	1	60	2.96	307	2+G	Leads Multiple	20.00	8000	1,200	
				Self-Contained	Circuit #1	120/230V	1	60	12.00	2,198	3+G	14-20P or L14-20P	N/A	N/A	

*** Does not include electric defrost on freezer models

Regulatory Approvals:

All Models Accordance with AHRI Std 1200 ETL Listed to UL 471

ETL Listed to CAN/CSA 22.2 No. 120

ETL Sanitation to NSF 7



1) ELECTRICAL NOTE: If GFCI is required, a GFCI breaker MUST be used in lieu of a GFCI receptacle 2) Units are supplied with levelers. They must be adjusted during installation to ensure the unit is level and plum.

3) 35" Minimum door entry clearance required (without shipping skid).

Important Notes:







