

# U.S.A FOODSERVICE DIVISION

#### TRUE MANUFACTURING CO., INC.

2001 East Terra Lane • O'Fallon, Missouri 63366-4434 • (636)240-2400 Fax (636)272-2408 • Toll Free (800)325-6152 • Intl Fax# (001)636-272-7546 Parts Dept. (800)424-TRUE • Parts Dept. Fax# (636)272-9471 • www.truemfg.com

Model:

TDR108-RISZ1-L-S-SSSS-1

# PROJECT NAME LOCATION ITEM # QTY AIA # MODEL # SIS #

# **True Draft Refrigerator:**

Reach-In Single Zone Refrigerator



# **FEATURES**

- R290 Hydrocarbon refrigerant
- Temperatures of 33°F to 38°F (.5°C to 3.3°C)
- Exterior: Stainless steel
- Interior: Stainless steel
- RCU Technology
- White LED interior lighting
- NSF/ANSI standard 7 compliant for the storage and/or display of packaged or bottled product
- UL Rated for outdoor use
- Three (3) interior access ports
- Field reversible doors
- Zero clearance (side and back)
- Front air intake / front air discharge
- Electronic temperature control with exterior digital display
- 15" (381mm) surface mounted drip tray trough
- 3" (77mm) diameter insulated columns with single faucet and 2-way manifold

# **ROUGH-IN DATA**

 $Specifications \ subject \ to \ change \ without \ notice.$  Chart dimensions rounded up to the nearest \%" (millimeters rounded up to next whole number).

		Shelves	Capacity					Cabinet Dimensions (inches)			115V/60/1			Cord Lenath‡	Crated Weight
Model	Doors		Home Brew Barrels	% Barrels	Slim ¼ Barrels	¼ Barrels	½ Barrels	W	(mm) D†	H*	HP	Voltage Amps	NEMA	(total ft.)	(lbs.) (kg)
TDR108-RISZ1-L-S-SSSS-1	4	0	20	19	10	5	5	108	24%	34¾	1/4	3.2	5-15P	10	TBD
								2743	631	881				3.04	TBD

- † Depth does not include 1½" (35 mm) for door handles.
- \* Height does not include 15¾" (400 mm) for draft towers or ¼" (7 mm) for leg levelers
- ‡ Cord length listed represents usable cord length.



#### Model:

## TDR108-RISZ1-L-S-SSSS-1

# True Draft Refrigerator:

#### Reach-In Single Zone Refrigerator

# TIP®

#### **ADDITIONAL FEATURES**

#### REFRIGERATION SYSTEM

- Factory engineered, self-contained, capillary tube system
- Environmentally friendly R290 hydrocarbon refrigerant
- Forced air refrigeration system which maintains 33°F to 38°F (.5°C to 3.3°C) product temperatures
- Exclusive RCU technology allows for the reversing of the condensor fan motor, helping to keep the condensing coil clean and reduce the negative effects of a dirty coil

#### **CABINET CONSTRUCTION**

- Exterior: Stainless steel front, sides, and countertop
- Interior: Stainless steel floor and sides with ABS plastic ceiling
- Insulation: Entire cabinet is foamed-in-place using a high density, polyurethane insulation that has zero ozone depletion and zero global warming potential
- Base fitted with leg levelers

#### DOORS

- Door locks standard
- Field Reversible Doors standard (reverse hinge kit included)
- Door threshold with reinforced lip

#### **MODEL FEATURES**

- NSF/ANSI standard 7 compliant for the storage and/or display of packaged or bottled product
- UL approved for outdoor use
- Electronic temp control with exterior digital display
- Three (3) access ports standard (see drawing for locations)
- 3" (77mm) diameter insulated columns with single faucet and 2-way manifold
- 15" (381mm) surface mounted drip tray troughs
- Supplied chill hose directs cold air into draft columns

#### **ELECTRICAL**

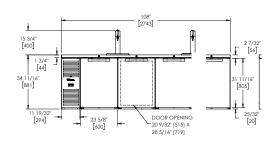
 Unit completely pre-wired at factory and ready for final connection to a 115/60/1 phase, 15 amp dedicated outlet. Cord and plug set included.

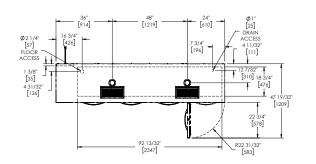


**OPTIONAL FEATURES/ACCESSORIES** Upcharge and lead times may apply.

- ☐ TruLumina® 14-Color LED lighting
- ☐ Castors: 7/8 " (23 mm) rollers, 2" (51mm), 3" (77mm), 4" (102mm), 5" (127mm) castors
- ☐ 6" (153mm) legs
- ☐ 6" (153mm) seismic legs
- ☐ Optional draft towers available (contact factory)
- ☐ Alternative temperature zones available (contact factory)
- ☐ Right side compressor

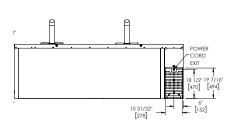
## **PLAN VIEW**

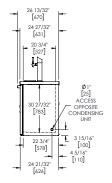






## **FRONT VIEW**





**TOP VIEW** 

BACK VIEW

SIDE VIEW

#### **PLAN VIEW NOTES**

- Dimensions in brackets are in millimeters.
- Depth does not include 1 ½ " (35 mm) for door handles.
- Height does not include 15 ¾ " (35 mm) for draft tower.
- Height does not include ¼ " (7 mm) for leg levelers

SPECIFICATIONS SUBJECT TO CHANGE WITHOUT NOTICE METRIC DIMENSIONS ROUNDED UP TO THE NEAREST WHOLE MILLIMETER



#### TRUE MANUFACTURING CO., INC.