	Model:	Project Name	Location		
		Ітем #	QTY	AIA #	
REFRIGERATION DIVISION	TDR92-RISZ1-L-B-SSSS-1	Model #	SIS #		
TRUE MANUFACTURING CO., INC. 2001 East Terra Lane • O'Fallon, Missouri 63366-4434 • (636)240-2400 Fax (636)272-2408 • Toll Free (800)325-6152 • Intl Fax# (001)636-272-7546	True Draft Refrigerator: Reach-In Single Zone Refrigerator				
Parts Dept. (800)424-TRUE • Parts Dept. Fax# (636)272-9471 • www.truemfg.com					
1 (D				E C	



FEATURES

- R290 Hydrocarbon refrigerant
- Temperatures of 33°F to 38°F (.5°C to 3.3°C)
- Exterior: Black powder coated cold rolled steel with stainless steel countertop
- Interior: Stainless steel
- RCU Technology
- White LED interior lighting
- NSF/ANSI standard 7 compliant for the storage and/or display of packaged or bottled product
- UL Rated for outdoor use
- Three (3) interior access ports
- Field reversible doors
- Zero clearance (side and back)
- Front air intake / front air discharge
- Electronic temperature control with exterior digital display
- ▶ 15" (381mm) surface mounted drip tray trough
- 3" (77mm) diameter insulated columns with single faucet and 2-way manifold

ROUGH-IN DATA

 $\label{eq:Specifications subject to change without notice.} Chart dimensions rounded up to the nearest <math display="inline">{\rm 1\%}$ " (millimeters rounded up to next whole number).

			Cabinet Dimensions Capacity (inches)					115V/60/1			Cord Length‡	Crated Weight			
Model	Doors	Shelves	Home Brew Barrels	% Barrels	Slim ¼ Barrels	1⁄4 Barrels	¹ /2 Barrels	W	(mm) W D† H*		HP	Voltage Amps	NEMA	(total ft.)	(lbs.) (kg)
TDR92-RISZ1-L-B-SSSS-1	4	0	16	16	8	4	4	92	24%	34¾	1⁄4	3.2	5-15P	10	TBD
								2337	631	881				3.04	TBD

† Depth does not include 1½" (35 mm) for door handles.
* Height does not include 15¾" (400 mm) for draft towers or ¼" (7 mm) for leg levelers
‡ Cord length listed represents usable cord length.

NINGE WITH IN THE USA	APPROVALS:	AVAILABLE AT:
5/20 - MS		

Model:

TDR92-RISZ1-L-B-SSSS-1

ADDITIONAL FEATURES

REFRIGERATION SYSTEM

- Factory engineered, self-contained, capillary tube system
- Environmentally friendly R290 hydrocarbon refrigerant
- Forced air refrigeration system which maintains 33°F to 38°F (.5°C to 3.3°C) product temperatures
- Exclusive RCU technology allows for the reversing of the condensor fan motor, helping to keep the condensing coil clean and reduce the negative effects of a dirty coil

CABINET CONSTRUCTION

- Exterior: Black, powder coated cold-rolled steel with stainless steel countertop.
- Interior: Stainless steel floor and sides with ABS plastic ceiling

YEAR

COMPRESSOR

WARRANTY

(U.S.A. only)

- Insulation: Entire cabinet is foamed-in-place using a high density, polyurethane ٠ insulation that has zero ozone depletion and zero global warming potential
- Base fitted with leg levelers

DOORS

- Door locks standard
- Field Reversible Doors standard (reverse hinge kit included)

Door threshold with reinforced lip **MODEL FEATURES**

- NSF/ANSI standard 7 compliant for the storage and/or display of packaged or bottled product
- UL approved for outdoor use
- Electronic temp control with exterior digital display

True Draft Refrigerator:

Reach-In Single Zone Refrigerator

- Three (3) access ports standard (see drawing for locations)
- 3" (77mm) diameter insulated columns with single faucet and 2-way manifold
- 15" (381mm) surface mounted drip tray troughs
- Supplied chill hose directs cold air into draft columns

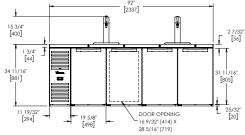
ELECTRICAL

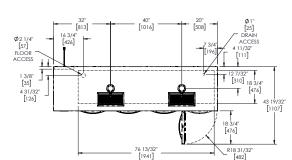
 Unit completely pre-wired at factory and ready for final connection to a 115/60/1 phase, 15 amp dedicated outlet. Cord and plug set included.



OPTIONAL FEATURES/ACCESSORIES Upcharge and lead times may apply.

- □ TruLumina® 14-Color LED lighting
- Castors: 7% " (23 mm) rollers, 2" (51mm), 3" (77mm), 4" (102mm), 5" (127mm) castors
- G" (153mm) legs
- □ 6" (153mm) seismic legs
- Optional draft towers available (contact factory)
- □ Alternative temperature zones available (contact factory)
- □ Right side compressor

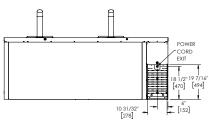


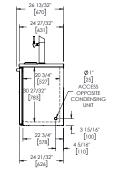






BACK VIEW





SIDE VIEW

PLAN VIEW NOTES • Dimensions in brackets are in millimeters.

- Depth does not include 1 1/2 " (35 mm) for door handles.
- Height does not include 15 ³/₄ " (35 mm) for draft tower.
- Height does not include 1/4 " (7 mm) for leg levelers

SPECIFICATIONS SUBJECT TO CHANGE WITHOUT NOTICE METRIC DIMENSIONS ROUNDED UP TO THE NEAREST WHOLE MILLIMETER

TRUE MANUFACTURING CO., INC.

2001 East Terra Lane • O'Fallon, Missouri 63366-4434 • (636)240-2400 • Fax (636)272-2408 • Toll Free (800)325-6152 • Intl. Fax# (001)636-272-7546 • www.truemfg.com



TOP VIEW



