Data Sheet

Manual Force Test Stands TSC1000 & TSC1000H

32-1053 REV 0618

The TSC1000 test stand is ruggedly built for testing up to 1,000 lbF (5 kN) of compression or tension force. A large hand wheel requires little effort, even at high loads, and a precision Acme screw and nut ensures smooth operation over time. The stand includes a loading table with threaded holes for fixture or grip mounting and a solid metal base (TSC1000) contains a storage pocket and holes for bench mounting. Available in vertical and horizontal configurations.

Specifications

Load capacity:	1000 lbF [5 kN]
Maximum travel:	3.50 in [89 mm]
Loading method:	Hand wheel
Travel rate:	0.1 in [2.5 mm] per hand wheel revolution
Weight:	TSC1000: 25 lb [11.4 kg] TSC1000H: 20 lb [9.0 kg]
Warranty:	3 years (see individual statement for further details)

Optional Equipment



e 7	
	Ho
AA	TS

mounting kit	Converts to a horizontal orientation, for
2	alternative mounting arrangements.

In The Box

The TSC1000 and TSC1000H test stands are shipped as shown at right, and include the following accessories:

- (1) G1028 small hook
- (1) G1038 medium hook
- (1) G1035 large hook
- (1) G1042 extra large hook
- (1) G1009 compression plate, 2" dia.
- (1) G1030 thread adapter, 5/16-18M to #10-32F

riz.

00

- (1) G1044 adapter plate
- (1) Allen wrench set
- (2) #10-32 M/M stud with jam nuts
- (4) Thumb screw for force gauges with 0.12 500 lbF capacities
- (4) Thumb screw for force gauges with 1,000 2,000 lbF capacities
- (1) Resource CD
- (1) Base (TSC1000)
- (2) Mounting leg with hardware (TSC1000H)
- (1) Additional column cap with hardware (TSC1000H)



The TSC1000 and TSC1000H are shown in tension spring testing applications, with Series 5 digital force gauge, digital travel display, and hooks



14 North Peoria St, Suite B-101 | Chicago, IL 60607 Phone 312.666.0595 | info@jlwinstruments.com



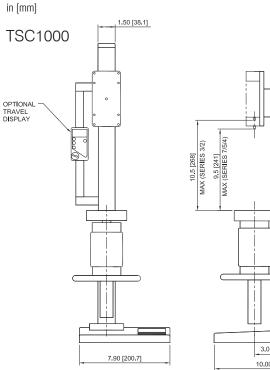
Page 1 of 2

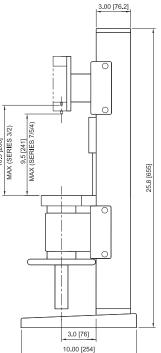
Data Sheet

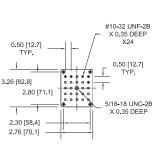
Manual Force Test Stands TSC1000 & TSC1000H

32-1053 REV 0618

Dimensions







MOUNTING PLATE TOP VIEW

0.50 [12.7] TYP.

2.80 [71.1]

ł

3.26 [82.8]

ŧ

2.30 [58.4] 2.76 [70.1] #10-32 UNF-2B X 0.35 DEEP X24

0.50 [12.7] TYP

5/16-18 UNC-2B

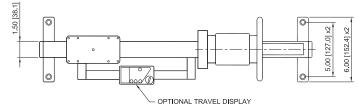
X 0.35 DEEP

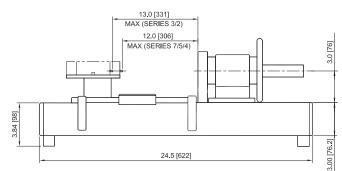
**** •••• •••• •••• •••• 1 F

MOUNTING PLATE TOP VIEW

ł

TSC1000H





Ordering Information

Model No.	Description
TSC1000	Test stand, lever-operated, 1000 lbF, vertical
ТSC1000Н	Test stand, hand wheel-operated, 1000 lbF, horizontal
TSC001	Digital travel display for TSC1000 / TSC1000H
TSA002	Horizontal / wall mounting kit for TSC1000





14 North Peoria St, Suite B-101 | Chicago, IL 60607 Phone 312.666.0595 | info@jlwinstruments.com Page 2 of 2