## AD-25-150-900-E1A1



- Dimming interface: 0-10V (1-10V/PWM/RX), Push Dim.
- Built-in high performance MCU, dimming curve can be customized. •
- PWM digital dimming, no alter LED color rendering index. .
- Dimming range: 0~100%, LED start at 0.1% possible. .
- Non-load output voltage OV to prevent damages to LED caused by poor contact. .
- Multi-current & wide voltage, suitable for different power LED. .
- Short circuit / Over-heat / Over load / Non-load protection. •
- Class 2 power supply. Full protective plastic housing. ٠
- Compliant with Safety Extra Low Voltage standard. .
- Suitable for internal lights application for I/II/III. ٠



Main Characteristics Dimming Interface:

Input Voltage Range:

Inrush Current(typ.):

Leakage Current:

**Operating Voltage:** 

Output Current :

Output Voltage :

Output Power :

Protection Over-heat Protection:

Over Load Protection:

Non-load Protection:

Output Power Range:

Control Surge Capability: L-N: 1kV

Frequency:

THD:

Efficiency:

Input Current: Power Factor:



10-54V

10-54V

10-54V

1.5W-8.1W 2.5W-13.5W 3W-16.2W 3.5W-18.9W

Shut down the output when PCB temp.≥110°C, auto recovers when temp. back to normal.

Shut down the output when rated power  $\!\geq\!102\%$ ~125%, auto recovers when the load is reduced.

auto recovers after faulty condition is removed.

Shut down the output if no load, auto recovers



10-54V



TUV

BIS

СВ

CE

RCM

LTECH

Certificate No. B 17 06 01119 001

Certificate No. SG PSB-LE-00609

Certificate No. 2017011002993756

Equipment registration No: E2017013627 Ref: ESV170365

EMC Certificate No. BST1702498520001Y-1EC-1

LVD Certificate No. BST1709992470001Y-1SC-2

Certificate No. R-41072265

ENEC Certificate No. U6 17 07 01119 004





	0-10V (1-10V/PWM/RX), Push Dim	Current Accuracy:	±3%		
	220-240Vac ±10%	Max Output Voltage:	58Vdc		
	50/60Hz	Non-load Output Voltage:	OVdc		
	230Vac≤0.15A	PWM Frequency:	≪4KHz		
	PF>0.93/230Vac, at full load	Dimming Range:	0~100%, LED start at 0.1% possible.		
	≤20% at 230Vac, at full load	Working Temperature:	tc: 90°C ta: 50°C		
	>84%	Working Humidity:	20 ~ 95%RH, non-condensing		
	Cold start 2.28A at 230Vac (twidth=36µs measured at 50% Ipeak)	Storage Temp., Humidity:	-40 ~ 80°C, 10~95%RH		
:	L-N: 1kV	Temp. Coefficient:	±0.03%/°C(0-50°C)		
	<0.5mA/230Vac	Vibration:	10~500Hz, 2G 12min./1cycle, period		
	10-54Vdc		for 72min. each along X, Y, Z axes		
	1.5W~25W				
	150mA 250mA 300mA 350mA 500mA	600mA 700mA	900mA		

500mA	600mA	700mA	900mA	
10-50V	10-42V	10-36V	10-28V	
5W-25W	6W-25.2W	7W-25.2W	9W-25.2W	

#### Safety & EMC

Withstand Voltage:	I/P-0/P: 3750Vac
Isolation Resistance:	I/P-0/P: 100MΩ/500VDC/25°C/70%RH
Safety Standards:	IEC/EN61347-1, IEC/EN61347-2-13
EMC Emission:	EN55015, EN61000-3-2 Class C, IEC61000-3-3
EMC Immunity:	EN61000-4-2,3,4,5,6,8,11 EN61547

#### Others

Dimension: Packing: Weight(G.W.): 167×39×30mm(L×W×H) 168×41×32mm(L×W×H) 160g±10g



#### Dimensions



Short Circuit Protection: Shut down automatically if short circuit occurs,

when load back to normal.

0-10V Push DIM

0-10V

1-10V

PWM RX Push DIM

## 1.5~25W 150~900mA 10~54Vdc 5 in 1 dimming Dimmable

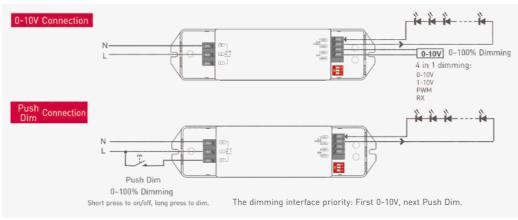
LTECH UNIN

BARO

0.1%-100%

# Connections





## **Push Dimming**



- On/off control: Short press.
- Stepless dimming: Long press.
- With every other long press, the light level goes to the opposite direction.
- Dimming memory: Brightness will be the same as previously adjusted when turning off and on again.

Reset Switch

## LED Current Selection

Quick options: DIP switch for 8 optional currents' quick selection(see the table below).

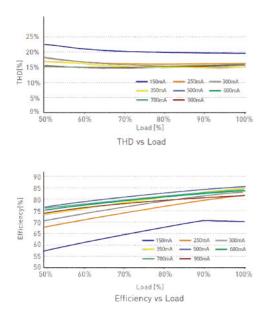


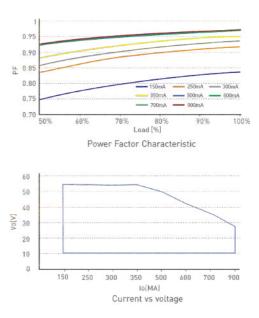
	$\pm\pm\mp$	171	1 T T	TII	TIT	TTL	TTT	T	4
150mA	250mA	300mA	350mA	500mA	600mA	700mA	900mA		OFF
10-54V	10-54V	10-54V	10-54V	10-50V	10-42V	10-36V	10-28V		

\* After current setting by DIP switch, power off and then power on to make the new current effective.

\* E.g. LED 3.2V/pcs: 10-54V can power 3-16pcs LEDs in series, 10-28V can power 3-8pcs LEDs, the max quantity of LEDs in series will be subject to the actual voltage of LED.

#### **Relationship Diagrams**





www.ltech-led.com