Dual US

COM1 - Concealed wiring EAN 4007841 007843 Article number 007843





Function description

Watches over the entire corridor. And can see around corners. Dual US ultrasonic motion detector, ideal for corridors and passageways. Reliable detection within 18 m, envelops objects as opposed to penetrating them, detection regardless of temperature, electronically adjustable reach, COM1 for switching light ON and OFF.

Technical specifications

Dimensions (L x W x H)	71 x 120 x 120 mm	Capacitive load in µF	176 μF
Manufacturer's Warranty	5 years	Technology, sensors	Ultrasonic, Light sensor
Settings via	Remote control, DIP switches, Potentiometers, Smart Remote	Mounting height	2,50 – 3,50 m
		Mounting height max.	3,50 m
With remote control	No	Optimum mounting height	2,8 m
Version	COM1 - Concealed wiring	Ultrasonic technology	40 kHz
PU1, EAN	4007841007843	Detection angle	Aisle, 360 °
Туре	Presence detector	Angle of aperture	180 °
Application, place	Indoors	Sneak-by guard	Yes
Application, room	corridor / aisle, Indoors	Capability of masking out individual N segments	No
Colour	white		
Colour, RAL	9010	Electronic scalability	Yes
Includes corner wall mount	No	Mechanical scalability	No
Installation site	ceiling	Reach, radial	20 x 3 m (60 m²)
Installation	Concealed wiring, Ceiling	Reach, tangential	20 x 3 m (60 m ²)
IP-rating	IP20	Functions	Normal / test mode, Semi-/fully automatic, Pushbutton / switch mode, Manual ON / ON-OFF
Ambient temperature	-25 – 55 °C		

https://www.steinel.de

Subject to technical modifications

08.2023 Page 1 from 4

Dual US

COM1 - Concealed wiring EAN 4007841 007843 Article number 007843



Technical specifications

Material	Plastic		
Mains power supply	220 – 240 V / 50 – 60 Hz		
Fluorescent lamps, electronic ballast1500 W			
Fluorescent lamps, uncorrected	1000 VA		
Fluorescent lamps, series-corrected	1000 VA		
Fluorescent lamps, parallel- corrected	1000 VA		
Switching output 1, low-voltage halogen lamps	2000 VA		
LED lamps < 2 W	100 W		
LED lamps > 2 W < 8 W	300 W		
LED lamps > 8 W	600 W		

Twilight setting	10 – 1000 lx
Time setting	30 s – 30 Min.
Basic light level function	No
Main light adjustable	No
Twilight setting TEACH	Yes
Constant-lighting control	No
Interconnection	Yes
Type of interconnection	Master/master, Master/slave
Interconnection via	Cable
Interconnection, number	max. 10 sensors

Accessories

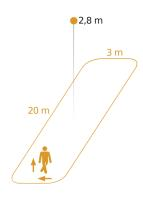
EAN 4007841 009151	Remote control Smart Remote
EAN 4007841 559410	Service remote control RC8

Dual US

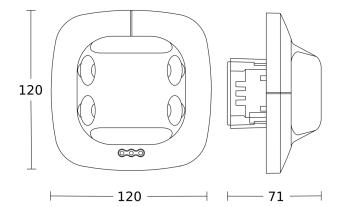
COM1 - Concealed wiring EAN 4007841 007843 Article number 007843



Detection Zone

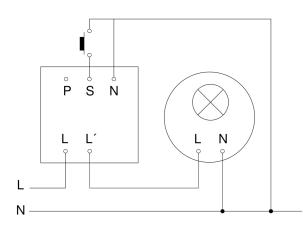


Dimension Drawing



Possible mounting height: 2,50 m – 3,50 m Orange: radial and tangential

Master circuit diagram

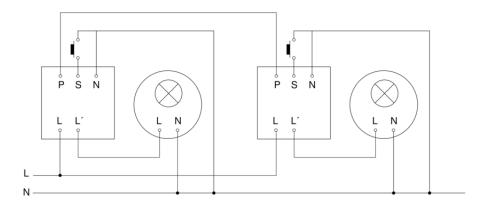




COM1 - Concealed wiring EAN 4007841 007843 Article number 007843



Master/master interconnection circuit diagram



Master/slave interconnection circuit diagram

