#### **Motion detector - Professional Line**

# sensIQ

EVO white EAN 4007841 029562 Article number 029562







#### **Function description**

King of the infrared motion detectors. The revolutionary sensIQ for indoors and out, ideal for building entrances, loading bays, installation height up to 5 m, quadruple sensor system for optimum coverage over a 300° detection angle, 20 m range (tangential), metre-precision reach setting in 3 different directions, heavy-duty relay for high switching capacity. Remote control and corner wall mount bracket included.

#### **Technical specifications**

Dimensions (L x W x H)	172 x 113 x 144 mm	LED lamps > 2 W < 8 W	250 W
With motion detector	Yes	LED lamps > 8 W	500 W
Manufacturer's Warranty	5 years	Capacitive load in µF	176 μF
Settings via	Remote control, Potentiometers, Smart Remote	Technology, sensors	passive infrared, Light s
		Mounting height	2,00 – 5,00 m
With remote control	Yes	Mounting height max.	5,00 m
Version	white	Optimum mounting height	2 m
PU1, EAN	4007841029562	Detection angle	300 °
Туре	Motion detectors	Angle of aperture	180 °
Application, place	Indoors, Outdoors	Sneak-by guard	Yes
Application, room	multi-storey / underground car park, outdoors, warehouse, front door, all round the building, courtyard &	Capability of masking out individual segments	Yes
	driveway, Indoors	Electronic scalability	No
Colour	white	Mechanical scalability	Yes
Colour, RAL	9010	Reach, radial	$r = 4 m (42 m^2)$
Includes corner wall mount	Yes	Reach, tangential	r = 20 m (1047 m <sup>2</sup> )
Installation site	wall, ceiling, corner	Switching zones	1360 switching zones

#### https://www.steinel.de

sensor

Subject to technical modifications

09.2023 Page 1 from 3

### Motion detector - Professional Line

# sensIQ

EVO white EAN 4007841 029562 Article number 029562



## **Technical specifications**

Installation	Surface wiring, Wall, Ceiling, corner		
IP-rating	IP54		
Ambient temperature	-20 - 50 °C		
Material	Plastic		
Mains power supply	220 – 240 V / 50 – 60 Hz		
Switching output 1, resistive	2500 W		
Switching output 1, number of LEDs / fluorescent lamps	8 pcs.		
Switching output 1, floating	No		
Fluorescent lamps, electronic ballast500 W			
Fluorescent lamps, series-corrected 1800 VA			
Fluorescent lamps, parallel- corrected	500 VA		
LED lamps < 2 W	100 W		

Functions	Normal / test mode, Manual ON / ON-OFF
Twilight setting	2 – 2000 lx
Time setting	5 s – 15 Min.
Basic light level function	No
Main light adjustable	No
Twilight setting TEACH	Yes
Constant-lighting control	No
Interconnection	Yes
Type of interconnection	Master/master
Interconnection via	Cable

#### Accessories

EAN 4007841 009151	Remote control Smart Remote
EAN 4007841 007638	Remote control RC9

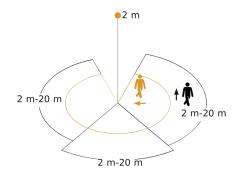
Motion detector - Professional Line

## sensIQ

EVO white EAN 4007841 029562 Article number 029562

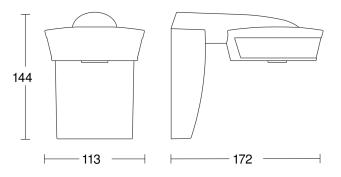


### **Detection Zone**

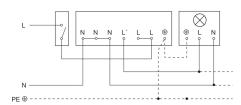


Possible mounting height: 2,00 m – 5,00 m Orange: radial Black: tangential 3 scalable zones

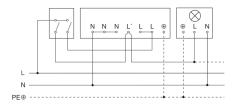
# Dimension Drawing



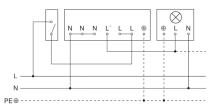
## Light without neutral conductor



# Connection using two-circuit switch for manual and automatic operation



Light with neutral conductor



## Connection of 4-fold push-button coupler to DALI2 APC

