# LTECH

# LED Intelligent Driver (Constant Voltage)

- Small size and light weight. Adopt SAMSUNG/COVESTRO V0 flame resistant polycarbonate protective housings.
- The design of dismountable end cap allows you to adjust the length of housing depending on your needs.
- Dimming interfaces: 0-10V(1-10V/10V PWM/RX), Push DIM.
- Automatically recognize 0-10V and 1-10V input signals.
- Ultra-low consumption of 0-10V ports < 0.05mA.
- Dimming range: 0~100%, dimming down to 0.1%.
- Flicker-free with high frequency exemption level in 0~100% dimming process.
- With soft-on and fade-in function, bringing more comfortable visual experiences.
- High-performance drivers: Effeciency 88%, PF>0.95, THD<8%.</li>
- Dimming interfaces have photoelectric isolation that are compliant with the latest safety standards and more secure and reliable
- Comply with the EU's ErP Directive, stand-by power consumption < 0.5W.
- The secure and reliable design for signal isolation.
- . Innovative thermal management technology intelligently protects the lifetime the driver.
- Over-heat / Over voltage / Over load / Short circuit protection, recover automatically.
- Suitable for lamp applications of indoor I/II/III types.
- Up to 50000-hour life time.
- 5 year warranty (Rubycon Capacitor).













0.1%





٧





SELV Class 2



# 0-10V Push DIM

## **Technical Specs**

Model		LM-36-24-G1A2			LM-36-12-G1A2		
	Output Voltage	24Vdc			12Vdc		
	Output Voltage Range	24Vdc ± 0.5Vdc			12Vdc ± 0.5Vdc		
	Output Current	Max. 1.5	A		Max. 3A		
OUTPUT	Output Power	Max. 36W					
	Output Power Range	0-36W					
	Strobe Level	High frequency exemption level.					
	PWM Frequency	3600Hz					
	Dimming Range	0~100%, dimming down to 0.1%					
	Overload Power Limitation	≥102%					
	Ripple & Noise	Switch ripple ≤ 200mV, noise ≤ 500mV Switch ripple ≤ 200mV, noise ≤ 800mV					
	Dimming Interface	0-10V(1-10V/10V PWM/RX), Push DIM					
	Interface Consumption	<0.05mA @ 0-10V					
[	Input Voltage	200-240Vac / 200-280Vdc					
	Frequency	50/60Hz					
	Input Current	Max. 0.26A/230Vac					
INPUT	Power Factor	PF>0.95/230Vac, at full load					
1141-01	THD	<8% at 230Vac, at full load					
	Efficiency (typ.)	88%			87%		
[	Standby Power Loss	<0.5W					
	Inrush Current(typ.)	Cold start 25A at 230Vac					
	Control Surge Capability	L-N:2KV					
	Leakage Current	Max. 0.5mA					
	Working Temperature	ta: -20°C - 50°C tc: 90°C					
	Working Humidity	20 ~ 95%RH, non-condensing					
ENVIRONMENT	Storage Temperature Humidity	-40°C ~ 80°C, 10-95%RH					
	Temperature Coefficient	±0.03%/°C (-20-50°C)					
	Vibration	10-500Hz, 2G 12min./1cycle, 72 min for X, Y and Z axes respectively.					
	Over-heat Protection	Intelligently adjust or turn off the output current if the PCB temperature ≥110°C, and recover automatically.					
PROTECTION	Over Voltage Protection	Shut down the output when non-load voltage $\geq$ 28V, re-power on to recover after fault condition is removed.  Shut down the output when non-load voltage $\geq$ 16V, re-power on to recover after fault condition is removed.					
Į.	Over Load Protection	Shut down the output when current load≥102%, and recover automatically.					
	Short Circuit Protection	Enter hiccup mode if short circuit occurs, and recover automatically.					
	Withstand Voltage	I/P-0/P:3750Vac					
	Insulation Resistance	I/P-0/P	:500VdC/25°C/70%RF	H≥100MΩ			
	Safety Standards	ccc	China	GB19510.1, GB19510.14			
		TUV	Germany	EN61347-1, EN61347-2-13, EN62493			
		CE	European Union	EN61347-1, EN61347-2-13, EN62384			
		KC	Korea	KC61347-1, KC61347-2-13			
		RCM	Australia	AS61347-1, AS61347-2-13			
SAFETY &		ENEC	Europe	EN61347-1, EN61347-2-13, EN62384			
EMC		CB	CB member states	IEC61347-1, IEC61347-2-13			
		EAC	Russia	IEC61347-1, IEC61347-2-13			
	EMC Emission	CCC	China	GB/T17743, GB17625.1			
		CE	European Union	EN55015, EN61000-3-2, EN61000-3-3, EN61547			
		KC	Korea	KN15, KN61547			
		RCM	Australia	EN55015, EN61000-3-2, EN61000-3-3, EN61547			
-	EMO.L :	EAC	Russia	IEC62493, IEC61547, EH55015			
-	EMC Immunity	EN61000-4-2,3,4,5,6,8,11, EN61547					
	Strobe Test Standard	IEEE 1789					
	Weight(G.W.)	210g±10g					
OTHERS -	Dimensions		×30mm(L×W×H)				
OTHERS -	Dimensions Package Size Carton Size	213×44:	×33mm(L×W×H)	Dpcs/ctn 13.4kg±5%/ctn			

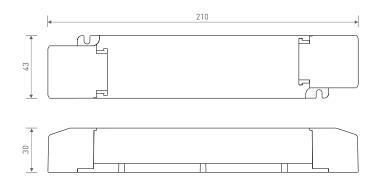
<sup>\*</sup> The driver is suitable for connecting resistor current-limiting LED fixture (e.g. LED strip). The inrush current will be dozens of times increased if connecting built-in constant current IC current-limiting LED fixtures, the driver will activate the overloaded protection (hiccups (lickering). When you order, please remark controlling the constant current LED fixture (e.g. MR16 lamp, underground light, LED wall washer, constant current LED strip, etc.), then we can prepare the special programs. www.ltech-led.com


0-10V



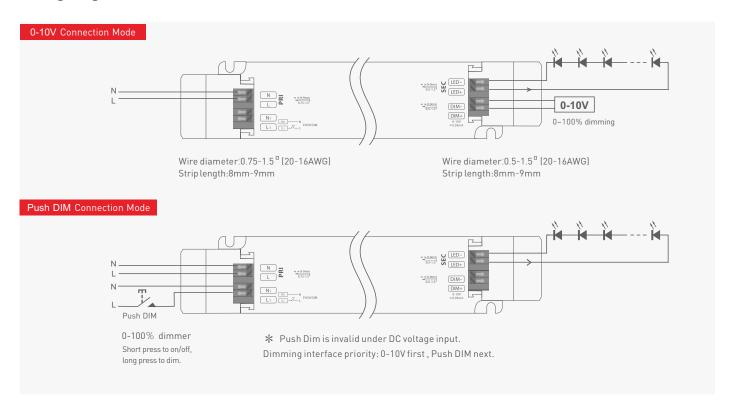
#### **Product Size**

Unit: mm





### **Wiring Diagram**



### **Push DIM**

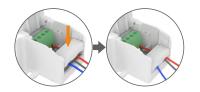


Reset switch

- On/off control: Short press.
- Stepless dimming: Long press.
- With every other long press, the brightness level goes to the opposite direction.
- $\bullet$  Dimming memory: Go to the brightness level adjusted previously when lights are turned on.

# **Protective Housing Application Diagram**

Tension plate



Push the tension plate down to fix the electric wires.



Push the side plate outwards and remove the tension plate by prying it up with a tool at the same time.

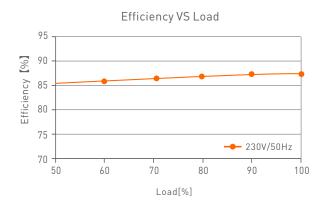
#### Remove the protective housing

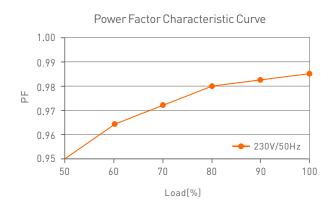


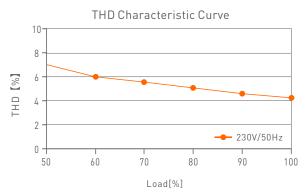
Pull the bottom left and right from the bottom to remove it.

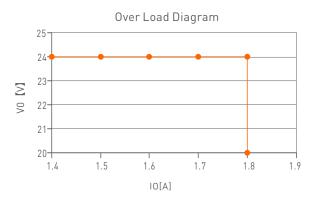


# **Relationship Diagrams**

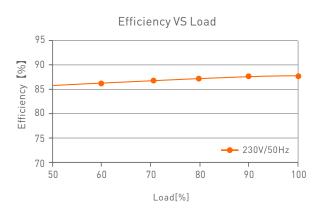


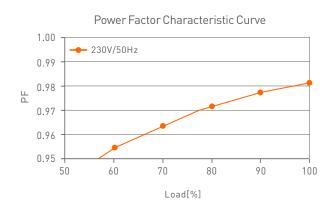


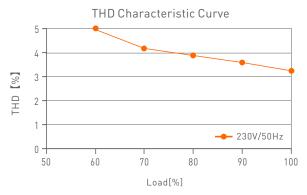


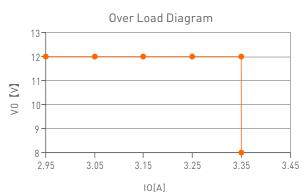


LM-36-24-G1A2









LM-36-12-G1A2

Frequency(Hz)



#### Flicker Test Table Modulation Area High Frequency Exemption Area Brightness 100.00% IEEE 1789 **4** 0 .1% 1% Limit Value of Modulation in Low Risk Areas 5% • 10% 20% IEEE 1789 High Risk 30% 10.00% 40% **\*** 50% 60% 70% Modulation(%) 80% 90% IEEE 1789 No Effect **◆**100% 1.00% **IEEE 1789** Low Risk 0.10% Marks in the right chart are tested results of different current levels. 1000 10 100 3125 10000 The output frequency is 0Hz in 100% brightness and its corresponding

#### **Attentions**

Products shall be installed by qualified professionals.

modulation is 0%, which could not be shown in the right chart.

- LTECH products are non-waterproof (special models excepted). Please avoid the sun and rain. When installed outdoors, please ensure it is mounted in a water proof enclosure.
- Good heat dissipation will extend the working life of products. Please ensure good ventilation.
- Please check if the working voltage used complies with the parameter requirements of products.
- The diameter of wire used must be able to load the light fixtures you connect and ensure the firm wiring.
- Before you power on products, please make sure all the wiring is correct in case of incorrect connection that causes damage to light fixtures.
- If a fault occurs, please do not attempt to fix products by yourself. If you have any question, please contact your suppliers.
- \* This manual is subject to changes without further notice. Product functions depend on the goods. Please feel free to contact our official distributors if you have any question.

# **Warranty Agreement**

- Warranty periods from the date of delivery : 5 years.
- Free repair or replacement services for quality problems are provided within warranty periods.

#### Warranty exclusions below:

- Beyond warranty periods.
- Any artificial damage caused by high voltage, overload, or improper operations.
- Products with severe physical damage.
- Damage caused by natural disasters and force majeure.
- Warranty labels and barcodes have been damaged.
- No any contract signed by LTECH.
- 1. Repair or replacement provided is the only remedy for customers. LTECH is not liable for any incidental or consequential damage unless it is within the law.
- 2. LTECH has the right to amend or adjust the terms of this warranty, and release in written form shall prevail.

#### **Update Log**

\	/ersion	Updated Time	Update Content	Updated by
	A0	2021.03.22	Original version	Xu Shujun