

Product Description

LF-GIR150YV024 series is a 150W constant voltage non-dimmable LED driver. Input voltage: 220-240VAC; rated output voltage: 24V; rated output current: 6.25A. It is a reliable constant voltage LED driver with high efficiency and low THD, suitable for indoor LED strip.

Features

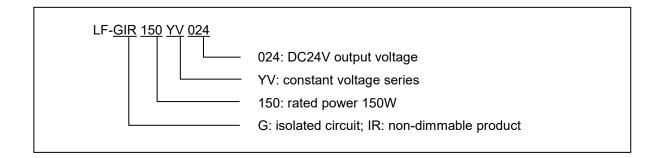
- IP20
- Suitable for Class II light fixtures
- Built-in active power factor correction function
- Flicker free
- Small size; high efficiency (typical value ≥93%)
- All-round protections: over temperature, over voltage, over load, short circuit Ling way and the second second
- 5-year warranty (Please refer to the warranty condition.)

Applications

- LED strip
- Luminous character
- Light box

₩@(€CB

Naming





Electrical Characteristics

Model		LF-GIR150YV024								
	Output Voltage	24Vdc								
Output	Output Current	0-6.25A								
	Output Power	150W max @220-240Vac								
	Flicker Index	IEC-Pst≤1, CIE SVM≤0.9, Modulation Depth≤1%, meet with flicker free standard (IEEE Std 1789-2015)								
	Ripple Voltage	240mV max								
	Voltage Tolerance	±2%								
	Temperature Drift									
	Start-up Time	<1S @230Vac								
	Input Voltage	220-240Vac (voltage limit: 198-264Vac)								
	DC Input Voltage	282-340Vdc (voltage limit: 255-373Vdc)								
	Input Frequency	47Hz-63Hz								
	Input Current	1A Max.								
	Power Factor	≥0.95@230Vac (full load)								
Input	THD	≤10%@230Vac (full load)								
	Efficiency	≥93%@230Vac (full load)								
	Inrush Current	≤73A & 230uS @230Vac								
	Load Quantity	Circuit Breaker Model	B10	C10	B16	C16				
	Carried by the Circuit Breaker	Quantity (pcs)	5	6	9	10				
	Leakage Current	≤0.7mA								
	Open Circuit	≤33.6V								
Protection Characteristics	Over Temperature	No load (auto-recovery)								
	Short Circuit	Hiccup mode (auto-recovery)								
	Operating Temperature	-20℃~+50℃								
Environment Descriptions	Operating Humidity	20-90%RH (no condensation)								
	Storage Temperature/ Humidity	-40℃~+ 80℃ (six months under class I environment); 10-90%RH (no condensation)								
	Atmospheric Pressure	86KPa~106KPa								

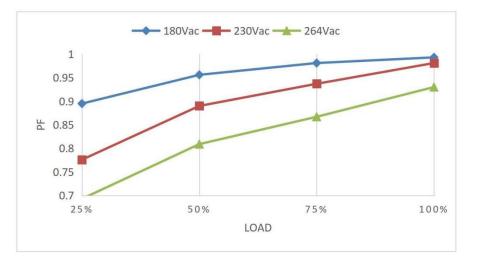


	Certifications	ENEC, CE, CB, RCM, SAA, CCC					
	Withstanding Voltage	I/P-O/P: 3.75KV, 5mA, 60S					
	Insulation Resistance	I/P-O/P: >100MΩ @500Vdc					
		ENEC: EN61347-1:2015, EN 61347-2-13:2014/A1:2017,					
		EN 62384: 2016/A1:2009					
Safety and		CE-LVD: EN 61347-2-13:2014/A1:2017, EN 61347-1:2015,					
Electromagnetic	Safety Standards	EN 62493:2015					
Compatibility	carety clandardo	CB: IEC 61347-1:2015,IE61347-2-3:2014,					
		IEC 61347-2-13:2014/AMD1:2016					
		SAA: AS 61347.2-13:2018					
		CCC: GB19510.1-2009, GB19510.14-2009					
	EMI	CE-EMC/RCM: EN55015,EN61000-3-2,EN61000-3-3					
		CCC: GB/T17743,GB17625.1,GB17625.2					
	EMS	CE-EMC/RCM: EN61000-4-2,3,4,5,6,11					
		CCC:GB/T17626.2,3,4,5,6,11					
	IP Rating	IP20					
Others	RoHS	RoHS 2.0 (EU) 2015/863					
	Warranty Condition	5 yrs (Tc≤85.5℃)					
	devices and s	ded that customer should install overvoltage and undervoltage protection urge protection devices in the power supply circuits of the light fixtures to before connecting to electricity.					
Remarks	2. The PC cover, casing, end caps and other parts of the LED driver inside the LED light fixture must conform to UL94-V0 flammability standard or above.						
	3. As an accessory, the LED driver is not the only factor determining the EMC performance of the LED light fixture. The structure and the wiring of the light fixture are also relevant. Thus it's strongly recommended the LED light fixture manufacturer should re-confirm the EMC of the whole LED light fixture.						
	4. Unless otherwise stated, the parameters of PF, THD and efficiency are test results under the conditions of ambient temperature of $25 \pm 5^{\circ}$ C, humidity of 50%, input voltage of 230Vac and full load.						

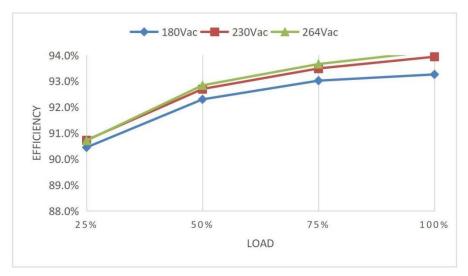
3



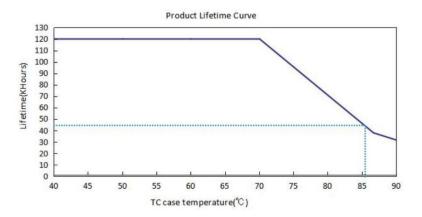
■ PF Curve



Efficiency Curve



■ Lifetime Curve



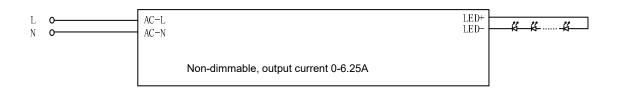


Operations of Dimming

Definitions of Input/Output Terminals

INPUT			OUTPUT		
AC-L	AC live wire input	L	.ED+	Positive electrode output of driver	
AC-N	AC neutral wire input	L	.ED-	Negative electrode output of driver	

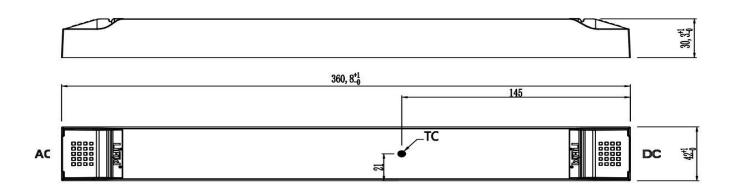
■ Wiring Diagram of Brightness Changing in Push Dimming Mode

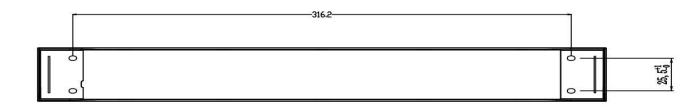


Label

INPUT AC-L AC-N 0.75-1.5	LED Driver Model: LF-GIR150YV024 Input: 220-240V ~ 50/60Hz Max.1.0A Output Voltage: 24V - Prated:max.150W	ŀ						Preparation for input and output 17.5mm	OUTPUT LED+ LED- 0.75-2.5 p
	Irated: 0-6.25A PF:>0.95 ta:50°C tc:90°C For Australia and New Zealand, the marking label with	Ð	0	\bigcirc		SELV	CE	Dimmable 	
			For	LED mod	lesonly	www.l	lifud.com	Made in China	

Dimensions (unit: mm)







Packaging Specification

Model	LF-GIR150YV024		
Packaging Box Size	385*285*210 mm (L*W*H)		
Quantities	6 pcs/layer; 5 layers/ctn; 30 pcs/ctn		
Weights	360 g/pc; 11.8 kg/ctn		

Transportation & Storage

- Transportation
 - Suitable transportation means: vehicles, boats and aircraft.
 - During transportation, there should be awnings for rain protection and sun protection. Civilized loading and unloading are required. There should be no severe vibration or impact.
- Storage
 - Storage in accordance with the provisions of the Class I environment. For products which have been stored for more than six months, they mustn't be used until they pass the re-inspection.

Attention

- Please use this product according to its specifications otherwise there may be malfunction.
- Use light fixtures that have not been certified or are not compatible with the LED drivers may cause fire or other hazards.
- Man-made damage, any use beyond the specification and non-original-factory modification are not covered by warranty.

Remark: The final interpretation right of the contents of this data sheet belongs to Lifud Technology Co., Ltd.



Change Resume

Version	Content of Change	Date	Remark
V1.0	Formal release	21 MAY 2021	