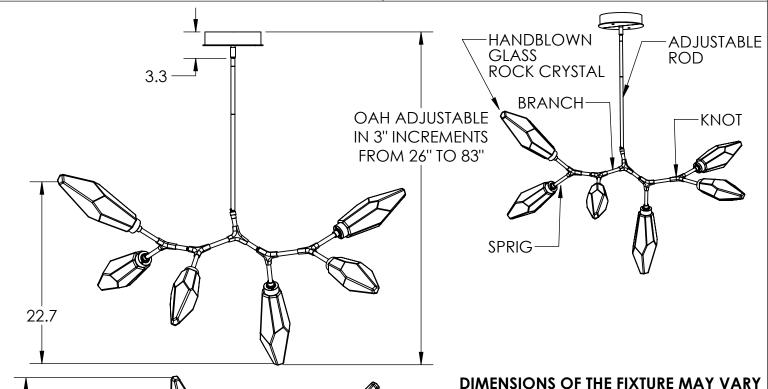
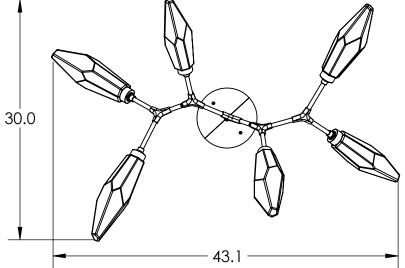
## HAMMERTON STUDIO"

## SPECIFICATION DRAWING

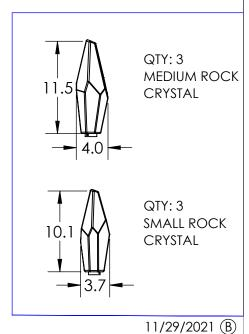
Collection: ROCK CRYSTAL

Product #: PLB0050-BA





**BASED ON POSITION OF KNOTS** 



This design employs both steel and aluminum. If a translucent finish is selected, both the artisan nature of our finish process and our use of mixed metals can result in differences in paint tones within an acceptable range.

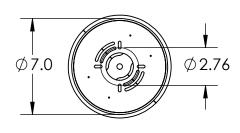
All dimensions are shown in inches unless otherwise stated. Visit <u>hammertonstudio.com</u> for product options.

Mounting Packet: T Weight(lbs.): 23	Electrical Type: LED CCT: 2700/3000 K
UL Location: DRY	Elec. Qty: 6 Wattage: 16 Voltage: 120
Finish: SEE WEB SITE FOR OPTIONS	Source Lumens: Ambient:1080 Down:
Top Diffuser: CLOSED GLASS	Dimmable: Forward/Reverse Phase To 1%
Bottom Diffuser: CLOSED GLASS	CRI: 93+ Power Factor: >0.9
All fixtures created by Hammerton are handcrafted by artisans. Dimensions may vary up to 7/8".	

© Copyright 2019. All rights in design, detail or invention of this drawing are reserved as the property of Hammerton. Any imitation or adaptation without written consent is strictly prohibited.

Hammerton Inc. 217 Wright Brothers Dr. Salt Lake City, UT 84116 (801)973-8095

Canopy Mounting Detail



MOUNTS DIRECTLY TO J-BOX