AQUABAR[®] "B"

HARDWOOD FLOOR & TILE UNDERLAYMENT

In the battle against interior moisture damage, the best defense is a strong offense. When you block moisture vapor from creeping behind finish materials or reaching moisture-sensitive substrates, you help increase the useful

66 An extremely effective moisture vapor retarder for use in a variety of interior construction applications. **99** life and appearance of finish surfaces. To help win the battle, the Fortifiber Building Systems Group[®] offers Aquabar "B" as inexpensive insurance to reduce moisture-related problems.

Aquabar "B" hardwood floor and tile underlayment is an extremely effective moisture vapor retarder for use in a

variety of interior construction applications. Consisting of two layers of kraft paper laminated with asphalt, Aquabar "B" is a non-reinforced 30/30/30 duplex type Grade "B" paper.

An Investment That Pays Dividends

Aquabar "B" passes the stringent requirements of California's Section 01350 Indoor Air Quality emissions standard. Aquabar "B" is often considered to be cleaner and easier to work with than other materials, such as roofing felt, coated paper and poly film. It has little or no odor. Because it is an effective moisture vapor retarder, Aquabar "B" reduces vapor migration to help protect wood floors and tile substrates from the damaging effects of moisture.

Ideal for Wood Flooring and Tile

With a moisture vapor permeance of less than 1, Aquabar "B" is a superior vapor retarder under wood flooring applications. Aquabar "B" helps slow moisture vapor originating below the floor system, allowing the wood flooring to acclimate gradually. By reducing the rate of moisture migration, Aquabar "B" protects against moisture vapor related floor problems such as buckling, cupping or cracking. As a semi-permeable material, Aquabar "B" is much less likely than impermeable common poly film to trap moisture condensation between it and the sub-floor. Aquabar "B" also acts as a "slip sheet" to minimize dust and reduce noise.

Aquabar "B" is also suitable in interior tile and stone applications as a Class II moisture vapor membrane for use behind cement backer units. It is also suitable for use as a cleavage membrane in mortar bed applications over wood or concrete substrates. Aquabar "B" reduces the potential for and extent of damage to wood substrates and wall cavities caused by moisture vapor migration in tile installations. Meets ANSI A108.02 Sec. 3.8.7 materials standard for tile.



Decades of Proven Performance

Aquabar "B" is a product manufactured by the Fortifiber Building Systems Group. With more than a seventy-five year history of proven performance, technical expertise and practical know-how, the company has become a trusted partner to builders, architects and code officials.



Wood Flooring Aquabar "B" Moisture Vapor

Aquabar "B" helps slow moisture vapor originating below the wood floor system.

4	HIGH MOISTURE RESISTANCE
4	Low Vapor Permeance
4	CLEAN & EASY INSTALLATION
4	Semi-Permeable
	CLASS II MEMBRANE
¢	Made in USA
6	Passes California
	CA01350 INDOOR
	AIR QUALITY REQUIREMENTS

AQUABAR"B"

Product Description: Aquabar "B" is a semi-permeable Class II vapor retarder or cleavage membrane for use under wood floor installations and behind or below tile substrates. Aquabar "B" is rated for "moderate" water-vapor resistance.

Composition: Aquabar "B" is a 30/30/30 Grade B asphalt laminated duplex type kraft paper.

Size & Weight: Aquabar "B" is supplied in 36" wide by 167' (500 sq. ft.) and 334' (1000 sq. ft.) rolls; product weight is approximately 3 lbs/100 sq. ft.

Applicable Standards: Meets the International Building Code[®] and International Residential Code[®] as a Class II vapor retarder.

Meets CA01350 Indoor Air Quality Emission Requirements.

Meets ANSI A108.01 Sec. 3.3.3.1 General Requirements: Subsurfaces and Preparations by Other Trades.

Meets ANSI A108.02 Sec. 3.8.7 Materials, Environmental & Workmanship.

Exceeds Federal Specification UU-B-790a, Type I, Grade B, Style 1a.

American Society for Testing & Materials (ASTM)

- ASTM D-779 Standard Test Method For Water Resistance of Paper, Paperboard and Other Sheet Materials by the Dry Indicator Method
- ASTM D-828 Tensile Properties of Paper and Paperboard Using Constant-Rate-of-Elongation Apparatus
- ASTM E-96 Water Vapor Transmission of Materials

Physical Properties: Aquabar "B" is continually tested in accordance with ASTM procedures. The values shown in Table 1 are averages obtained in these tests.

Limitations: Aquabar "B" hardwood floor and tile underlayment is not a vapor barrier or waterproof membrane and should not be used in waterproofing assemblies or where a moisture or vapor barrier is specified. Do not leave exposed to direct moisture contact or use in areas that are soaked or saturated for extended periods of time, such as gang showers, saunas, steam rooms, hot tubs and exterior areas.

Aquabar "B" has no offensive odor; it does contain asphalt. Individual sensitivity to chemicals varies and should be considered prior to purchase of any product. Aquabar "B" may be used as a vapor retarder over radiant heat as long as the sub-floor temperature is limited to a maximum 85°F.

Not recommended for use on exterior surface of studs in wall assemblies as a weather resistant barrier. Properly prepared walls, sub-floors or job site conditions and proper installation of flooring and tile are the responsibility of the installer. In applications where a duplex type reinforced asphalt paper, meeting ASTM C-171, is specified use Fortifiber's Orange Label Sisalkraft[®].

Installation - General: Concrete or wood sub-floor must be dry and tested for moisture, flat, structurally sound, and free of protrusions and

contaminants. Sweep sub-floors clean of debris to avoid punctures and tears. Cut Aquabar "B" to length as required for proper coverage and overlap all seams a minimum of 4 inches. Aquabar "B" may be loose-laid or stapled over sub-floors. Avoid puncturing Aquabar "B" except with required fasteners. **See the Aquabar installation guide** for complete details available at fortifiber.com/aquabar_b.html

For best results when installing wood flooring or tile and stone, Fortifiber suggests using a properly trained or certified installer, such as National Wood Flooring Association Certified Professional, CTEF Certified Installer, NTCA contractor or TCAA contractor.

Installation - Wood Floors: For wood flooring, obtain, read and follow the wood flooring manufacturer's instructions, NWFA Installation Guidelines, and local building codes for proper installation of wood flooring over Aquabar "B" and sub-floor.

For installations **above a crawl space**, make sure the ground has been properly covered by Moistop Ultra®, a Class I vapor retarder meeting ASTM E-1754 with a maximum perm rating of 0.04 or less, and the crawl space is properly cross vented or meets code requirements as a closed crawl space.

Over concrete under a floating wood sub-floor system, screed system or floating floor, apply Fortifiber's Moistop Ultra 6 or FortiFlash® 40 for Floors. Under mechanically-attached wood panels, FortiFlash 40 for Floors is required as the Class I vapor retarder between concrete and plywood. Then install Aquabar "B" over the plywood followed by the wood flooring.

Installation - Tile: Aquabar "B" may be installed on interior walls, floors, and countertops where a moisture retarding membrane or cleavage membrane is specified or required by code. Read and follow the architect/ specifier's installation instructions or applicable ANSI A108 installation procedures as referenced by the TCNA Handbook for ceramic tile installation. Aquabar "B" is not a waterproof membrane.

Availability: The Fortifiber Building Systems Group's products are distributed nationwide. For product information and pricing, please call a Fortifiber distributor near you. If you need assistance locating a participating distributor, please call our Customer Service Department at 1-800-773-4777.

Warranty: Fortifiber Corporation warrants that its products are in compliance with their published specifications and are free from defects in materials and workmanship for a period of two years from the date of purchase. This warranty does not apply to loss due to abuse. Material found to be defective will be replaced at no charge by Fortifiber, but in no event shall Fortifiber be liable for any other costs or damages, including any labor costs.

THIS EXPRESS WARRANTY IS GIVEN IN LIEU OF AND EXCLUDES ALL OTHER EXPRESS OR IMPLIED WARRANTIES, INCLUDING BUT NOT LIMITED TO THE IMPLIED WARRANTIES OF MERCHANTABILITY AND FITNESS FOR A PARTICULAR PURPOSE. Fortifiber's sole obligations under this warranty are as set forth herein. In no event shall Fortifiber be liable for any lost revenue or profits, direct, indirect, special, incidental or consequential damages of any kind.

SPECIFICATION SUMMARY: Provides moderate moisture and moisture vapor retarder underlayment beneath wood flooring, ceramic tile and stone veneer.

MOISTURE VAPOR RETARDER: Fortifiber/Aquabar "B" two-layer, asphalt laminated kraft Grade B paper.

REFERENCE SPECIFICATION: Federal Specification UU-B-790a, Type 1, Grade B, Style 1a.

Table 1- Physical Properties

	CHARACTERISTIC	Теят Метнор	RESULTS	Industry Standard	
,,,,	VOC Emissions	CA01350	Pass (Below Detectable Limit)	Pass	
r.	Water Vapor Transmission	ASTM E-96 (A)	0.87 perms	0.7 ≤ 10 perms ¹	
	Water Resistance	ASTM D-779	16+ hours	16 hours (min.) ²	
	Tensile Strength	ASTM D-828	MD - 20 lb. ^f /inch CD - 20 lb. ^f /inch	MD - 20 lb. ^f /inch ² CD - 20 lb. ^f /inch ²	

¹ NWFA Vapor Retarder Guidelines ©2007

² UU-B-790a



Fortifiber Building Systems Group®

Protecting Your World from the Elements®





Call 1-800-773-4777 or 1-775-333-6400 for sales and technical assistance. On the Internet visit www.fortifiber.com.

© 2014 Fortifiber Building Systems Group. Fortifiber®, Aquabar® "B", FortiFlash®, Orange Label Sisalkraft®, Moistop Ultra® and Protecting Your World from the Elements® are trademarks of Fortifiber Corporation. International Building Code® and International Residential Code® are trademarks of the International Code Council. 4/16

APPLICATIONS FOR AQUABAR[®] "B" UNDERLAYMENT MEMBRANE

THE DETAILS SHOWN HERE REFER TO GENERALLY ACCEPTED WOOD FLOOR INSTALLATION PRACTICES

Aquabar "B" is the most effective moisture vapor retarder for use under wood flooring. It is a cleaner and easier handling product than roofing felt and poly film. Aquabar "B" slows moisture migration and is a superior vapor retarder. It is not a vapor barrier or waterproof membrane. Aquabar "B" meets IBC[®] and IRC[®] code requirements as a Class II membrane.

HARDWOOD FLOORS

Under wood floors, **Aquabar** "**B**" serves as a moisture vapor retarder, reducing or preventing moisture migration from below the floor system, along the wood flooring to acclimate gradually. As a semi-permeable material, **Aquabar** "**B**" is also much less likely than poly film, coated paper or other materials to trap moisture condensation between it and the sub-floor. Installed under wood floors as a "slip sheet", **Aquabar** "**B**" helps keep down dust and reduces squeaks. Aquabar "**B**" may be used in applications over a wood sub-floor, on joists or concrete.

This application guide provides examples of typical wood flooring installations using **Aquabar** "**B**". The descriptions are brief and do not cover all circumstances that the installer may encounter during installation. It is the responsibility of the installer to obtain, read and follow the flooring manufacturer's instructions, NWFA guidelines and all applicable building codes for proper installation of wood flooring.

For best results when installing, we suggest using a NWFA Certified Professional.

JOB SITE CONDITIONS

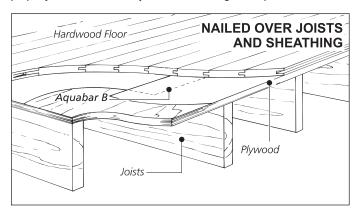
- Building must be completely enclosed
- Site drainage directs water away from foundation
- All other interior work should be completed
- · Interior environmental conditions must be at occupied levels
- · Basements and crawl spaces must be dry
- · Acclimate flooring per manufacturer's recommendation

SUB-FLOOR PREPARATION

- All surface debris and protrusions must be removed
- Check sub-floor for squeaks and repair
- Sweep and vacuum prior to filling or repairing voids
- Fill voids and level high spots, sweep again

WOOD SUB-FLOORS - NAILED

Always read and follow the floor manufacturer's installation instructions. For installations over wood joist construction be sure, if above a crawl space, the ground is covered by **Moistop Ultra**[®] or a vapor retarder with a perm rating of ≤ 0.04 , and crawl space is properly ventilated. Cut **Aquabar** "B" to length and position over



Passes CA01350 Indoor Air Quality Emission Requirements



sub-floor as needed for proper coverage. Overlap all seams a minimum of 4 inches. **Aquabar** "**B**" may be loose-laid or stapled over sub-floor. Once **Aquabar** "**B**" is installed, snap chalk lines to desired layout.

CONCRETE SUB-FLOORS – FLOATED & NAILED

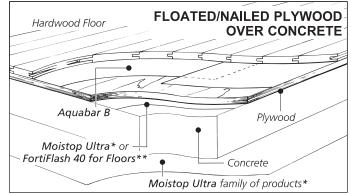
For on-grade slabs, the following conditions must be met:

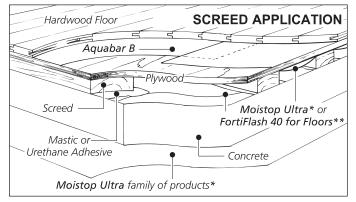
- An underslab vapor retarder has been properly installed, such as Fortifiber's Moistop Ultra® family of products.
- The slab is thoroughly dry before installation of wood flooring. Generally, slabs must be 60 days old. Test for moisture, following flooring manufacturer's recommendations.
- To be certain normal slab moisture does not reach the wood flooring, install a vapor retarder with a perm rating of ≤0.04, such as Fortifiber's **Moistop Ultra**, over the slab.

Then follow wood floor manufacturer's recommendation for placement of plywood. Cut and install **Aquabar** "**B**" over plywood as above.

CONCRETE SUB-FLOORS - SCREED SYSTEM

Install flat, dry, preservative treated 2x4s, cut 18-24" long, laid flat at right angles to finished floor, spaced 12" o.c. and embed in adhesive. Then lay a vapor retarder with a perm rating of ≤ 0.04 over screeds, install plywood and cover with **Aquabar "B**" as above.





- *The Moistop Ultra[®] family of Class I vapor retarders are critical for Wood and Tile floors placed over concrete slabs.
- ** See FortiFlash® 40 for Floors installation guide or warranty for details.

...CONTINUED FROM FRONT

APPLICATIONS FOR AQUABAR[®] "B" TILE & FLOORING UNDERLAYMENT

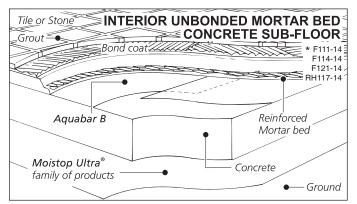
THE DETAILS SHOWN HERE REFER TO GENERALLY ACCEPTED TILE INSTALLATION PRACTICES

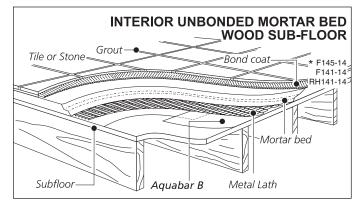
Aquabar "B" is suitable for use in interior tile and stone applications as a moisture retardant membrane, or cleavage membrane on walls, countertops, or residential showers. Aquabar "B" is not a vapor barrier or waterproof membrane and should not be used in waterproofing assemblies or where a waterproof membrane is specified. Meets ANSI A108.02 Sec. 3.8.7 material standards for tile.

TILE & STONE INSTALLATIONS

The following illustrations are examples of typical tile and stone installations using **Aquabar** "**B**". The following illustrations are designed to show the positioning of **Aquabar** "**B**" within the assembly and do not attempt to give step-by-step installation details for the assembly. To obtain detailed installation instructions, please refer to the Handbook for Ceramic Tile Installation, "The Industry's Guide for Installation Practices", or ANSI Standards. Contact The Tile Council of North America, Inc., on-line at www.tileusa.com or call (864) 646-8453.

All tile applications should be installed in accordance with appropriate ANSI A108, A118 and A136 standards for installation of ceramic tile, the architect/specifier instructions, tile and setting manufacturer's recommendations and all local building codes. When installing behind a cementitious backer unit follow the CBU manufacturer's instructions for a moisture retarder membrane or cleavage membrane. In applications where a duplex type reinforced asphalt





LIMITATIONS: Aquabar "B" hardwood floor and tile underlayment is not a vapor barrier or a waterproof membrane and should not be used in waterproofing assemblies where a moisture or vapor barrier is specified. Do not leave exposed to direct moisture contact or use in areas that are soaked or saturated for extended periods of time, such as gang showers, saunas, steam rooms, pools, hot tubs and exterior areas. In applications where duplex type reinforced asphalt paper, meeting ASTM C-171, is specified use Fortifiber's Orange Label Sisalkraft.

Aquabar "B" has no offensive odor, however it does contain asphalt. Individual sensitivity to chemicals varies and should be considered prior to purchase of any product.

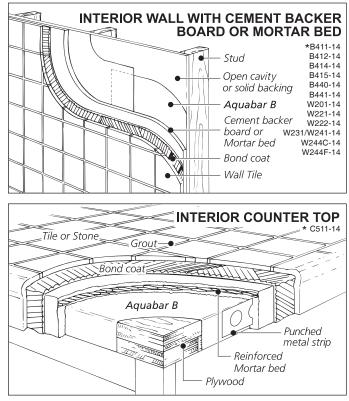
Aquabar "B" may be used following manufacturer's recommendations with radiant heat as long as the substrate temperature is limited to a maximum of 85°F.

Aquabar "B" is not recommended for use on exterior wall assemblies. Properly prepared walls, sub-floors or jobsite conditions and proper installation of flooring and tile are the responsibility of the installer.

paper meeting ASTM C-171 is specified, use Fortifiber's **Orange Label Sisalkraft**[®] paper.

For best results when installing, use a properly trained installer such as a CTEF Certified Installer, NTCA contractor or TCAA contractor.

INSTALLATION – Cut **Aquabar** "**B**" to length and position over substrate as needed for proper coverage. It may be applied to wall framing either horizontally (best method) or vertically. Overlap seams a minimum of 4 inches or more as required by CBU manufacturer or architect/specifier and local building codes. Be sure to overlap tub, shower lip or shower pan membrane and seal gap between the tile installation and tub/shower unit with a high quality elastomeric caulking after tile work and grout are dry.



*See current TCNA Handbook for Ceramic, Glass, and Stone Tile Installation for complete details.



Call 1-800-773-4777 Nationwide for Technical Assistance or visit our website at *www.fortifiber.com*



Protecting Your World from the Elements®