FGDT Series: DualStat

The FGDT DualStat has 2 separate thermostats within one housing. These can be used for independent control of heating and cooling equipment. The FGDT DualStats have an adjustable temperature setting

and the housing has mounting features for attachment to DIN rail (EN 50022).

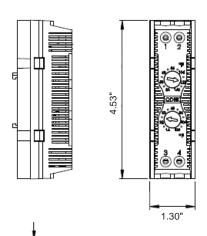
Heating Control -

identified by a Red dial, this is a normally closed thermostat that opens on temperature rise.

※ Cooling Control identified by a Blue dial, this is a normally open thermostat that closes on

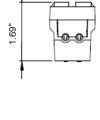
temperature rise.

Design Drawings

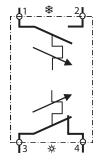




Thermostat Type		Snap Action—Bimetallic Thermostat	
Voltage	VAC	100-250	
VAC		12-24	
Current Rating / A	at 250VAC	NC 16 / NO 10	
	at 110VAC	NC 15 / NO 10	
	at 24VDC	2.5	
	at 12VDC	5	
Hysteresis	°F/K	12.6 ±7 / 7 ± 4	
Switching cycles	at 100-250VAC	100,000	
Degree of enclosure prote	ction	Type 1 (IP20)	
Protection Class		II	
Dimensions	LxWxH (mm / ")	115x33x43 / 4.5x1.3x1.69	
Operating Temperature	°C/°F	-20 to +80 / -4 to +176	
Storage Temperature	°C/°F	-40 to +80 / -40 to +176	
Connection		2 x 2 pole terminals Max clamping torque 4.5 in. lb 14-22 awg	



Part No.	Upper Thermostat (Terminals 1 - 2)		Lower Thermostat (Terminal 3 - 4)	
FGDT2100	NO - close on rise	0 to +60°C	NC - open on rise	-10 to +50°C
FGDT2101	NO - close on rise	+32 to +140°F	NC - open on rise	+14 to +122°F
FGDT2200	NC - open on rise	-10 to +50°C	NC - open on rise	-10 to +50°C
FGDT2201	NC - open on rise	+14 to +122°F	NC - open on rise	+14 to +122°F
FGDT2300	NO - close on rise	0 to +60°C	NO - close on rise	0 to +60°C
FGDT2301	NO - close on rise	+32 to +140°F	NO - close on rise	+32 to +140°F



Circuit Diagram representative of FGDT2100/2101, switch types will change for other models

DBK's knowledge of thermal management gives us the experience to guide and support you with your technical challenges - we can manage the complete project from concept to full production release.

