& AUTOMATED SOLVENT-LESS EQUIPMENT



www. **ACCESS ROSIN** .COM



PRODUCTS DEVELOPED FROM ROSIN











WWW. ACCESS ROSIN .COM
EXTRACTION EQUIPMENT













Patent No. 11.511.465

KWÄD



Patent No. 11,511,465

Operating System



E-Hydraulic Pump

- Quiet operation meets OSHA regulations (80dBA) • Ideal for applications where a
- remote control is required • 2 speed operations allows for faster
- cylinder advance
- Full load starting capabilities

Internal filter



Hand Pump - BVA 2301M

- Double-Acting
- Piston stroke: 0.82 10000 psi/in3 • Operating force: 99 lbs
- Reservoir material: Steel
- Oil outlet port: 3/8"-18 NPTF
- Weight: 32.34 lbs

Key Features

- Automation: 4" Touchscreen
- F.C.T. Software • Innovative Heat Plate
- Multi-bag square heat plate
- Rosin Collection Cavity
- Higher Terpene & Flavonoid Preservation
- Flow Control Technology
- Pouch Channels for fast release of rosin

Specifications

- Power: 110v 120v 1P 60hz • Input: 20A Output: 13.5A
- Pressure: 0-10,000 psi
- Heat Plate: 12" x 12"
- Flow Port: 3" x 3" Multi-bag
- Capacity: Per Bag: 40-60 Per Press: 160-240 g
- Weight: 428 lbs
- Size: 18" (L) x 18" (W) x 31.5" (H)

ACCESS ROSIN Rosin Presses

S3 AIR



Patent No. 11.511.465



Patent No. 11,511,465

Operating System



California Air Tool Compressor

- Maximum pressure of 125 PSI • Runs on 110V/60Hz/1Ph
- Can be used with a 15-amp outlet
- 3000W generator and 14-gauge • 100ft extension cord with GFCI
- Takes <4min to fill from empty to full
- Continually run for up to 8hrs at 90 PSI



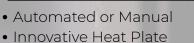
Hand Pump - BVA P1000

- Single Acting
- Ideal tool for lifting & lowering loads • Single-acting design
- Increased portability & convenience
- Delivering up to 10,000 psi of pressure Available in a larger size

SERVICES

Installation

Key Features



- Flow Control Technology
- Adaptive Scaling for KWÄD
- Benchtop Unit
- User Friendly



Specifications

- Power: 110v 120v 1P 60hz • Input: 15A Output: 5A
- Pressure: 0-10,000 psi
- Heat Plate: Trapezoid 36" sq.
- Flow Port: 1" Center: Single Bag • Capacity: Per Bag/Press: 40-60
- S3 Weight: 53 lbs
- S3 Size: 14" (L) 12" (W) 25" (H)
- S2 Weight: 40 lbs
- S2 Size: 14" (L) 12" (W) 18" (H)

Specifications



- Easy Material Unload
- Polyurethane Double-jacketed Tanks • Chiller Compatible

SMART AGITATION

WATER EXTRACTION SYSTEM

Requirements

· Water Inlet

· Drain Outlet

Air Compressor

- · Capacity: 2 Hours (+/- 30 min) Cycles Live WPFF: 105 lb/Wash
- Dry: 25 lb/Wash
- Weight: 1900 lbs
- Size: 11'10" (L) x 5'9" (W) x 8'5" (H)





Freeze Dryer






Large Stainless Pharmaceutical

- Item: Freeze Dryer/Lyophilizer
- Style: Bench/Table Top
- Holding Capacity: 6 Liters of Ice Capacity • Temp. Rating: Collector Cools to 46°F
- Collector Material: Stainless Steel Drying Chamber: Included (Stainless Steel)
- Weight: 143 lbs. Size: 20.25" W x 23.75" D x 30.75" H



X-Large Stainless Pharmaceutical

- Style: Bench/Table Top
- Temp. Rating: Collector Cools to 46°F
- Drying Chamber: Included (Stainless Steel)
- Weight: 258 lbs. Size: 24.3" W x 37.4" D x 35.6" H



- Item: Freeze Dryer/Lyophilizer
- Holding Capacity: 12 Liters of Ice Capacity
- Collector Material: Stainless Steel


Design

MEETING

Floor Plan Mock Up

Cold Room Development

>> Commission >>



sales@accessrosin.com



LET'S TALK





AR Freeze Glycol Chiller 10HP

- Highest-quality craftsmanship
- Unsurpassed refrigeration power
 For Solventless Extraction

WWW. ACCESS ROSIN .COM

- Ensure peak performance
- Accommodates a 3P 60 Hz power supply Designed for high-capacity operations



Canvas Wash Bag

Optimized for cannabis processin











Key Features

Auto Fill, Wash & Dump

• Innovative: Clean-In-Place

High-Volume Throughput

• Smart Agitation:

System





132 Gallon System

Wash Bags

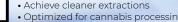
MTA Chiller 10 HP Luxurious, sophisticated chiller Achieve & maintain optimal extraction temps • Perfect for any industrial or commercial space • Elegant design and construction • Performs to the highest standards • A lifetime of superior cooling




Nylon Silk-Screen Micron Mesh "Wash" Bags

All Mesh Wash Bag

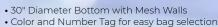
- 30" Diameter Bottom with Mesh Walls · Color and Number Tag for easy bag selection
- Collar with pull lock to secure bag to tank • High-Efficiency All Mesh
- Achieve cleaner extractions











 Collar with pull lock to secure bag to tank • High-Efficiency All Mesh · Achieve cleaner extractions

 Mesh Size:
 25um
 45um
 73um
 90um
 120um
 160um
 190um
 220um



















