# **Instruction Manual**

ZeroLemon MagJuice 10000mAh Magnetic Portable Charger



# How to Use the Magnetic Portable Charger


- 1. Charge your Devices with a Cable: For a cable charging, any connected devices will be automatically recognized
- 2. Charge your Devices Wirelessly: Click the power button ONCE to activate the wireless charging mode, put the device on the wireless charging pad, and charging starts. DOUBLE click the power button to deactivate the wireless charging and cable charging mode.

## How to Charge the Magnetic Portable Charger

- 1. To ensure optimal performance and user safety, only use an official cellphone charger or ZeroLemon authorized charger when charging.
- 2. It takes about 2.5-3 hours to fully charge the magnetic portable charger when you use a 20W USB C PD charger and a USB C to C cable to charge it; it takes about 6 hours to fully charge the magnetic portable charger when you use a 20W USB C PD charger and a USB C to lightning cable to charge it.
- 3. The white LED indicator will flash and the green LED indicator will be on when the magnetic portable charger is being charged. It will be fully charged when all the LED lights are fully lit and no longer flashing. To avoid overcharging, please stop charging once the LEDs are fully lit.

# 10000mAh

Magnetic Portable Charger



#### **User Manual**

Thank you for purchasing our product. To ensure optimal performance and safety, please read the following instructions carefully before operating this product. Please keep this manual for future reference.

# ■ How to Test Remaining Power?

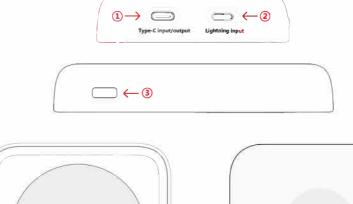
● ON ◎ FLASH ○ OFF ● GREEN

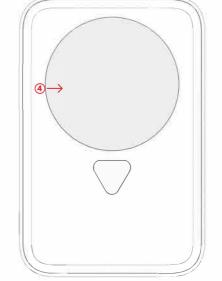
Power	LED Light Status
100%	• • • • •
75%-100%	$\bullet \bullet \bullet \circ \bullet$
50%-75%	$\bullet \bullet \circ \circ \bullet$
25%-50%	• • • •
0%-25%	00000

# ■ How to Charge your Devices?

- 1. To activate the wireless charging mode, please click the power button once. For any cable charging, there is no need to press the power button as any cable connected devices will be automatically recognized.
- 2. Only use the supplied charging cable or your phone's charging cable when charging.
- 3. Disconnect your phone/tablet/Apple Watch from the magnetic portable charger when charging is completed.

#### **■** Functional Introduction







-		
F	Product Part	Operation
1	Type-C input/output	5V/3A 9V/2.22A 12V/1.6 <b>7</b> A
2	Lightning input	5V/3A (Max)
3	Power Button	One-click to activate wireless charging,double-click to deactivate wireless charging and cable charging mode
4	Magnetic wireless output I:	5W/7.5W/10W
(5)	Magnetic wireless output II:	3W

#### **■** Product Features:

- Capacity: 10000mAh
- Charging devices while being recharged
- Two ports for recharge: work with Type-C cable and Lightning cable
- Three charging outputs for simultaneous charge: two magnetic wireless charging with one cable charging
- Smart white LED display shows remaining power, green LED display shows wireless charging status

## **■** Specifications

- Battery Type: Li-ion Battery
- Capacity: 10000mAh/38Wh
- Inputs:
  - **†** Type-C Input: 5V/3A 9V/2.22A 12V/1.67A
  - Lightning Input: 5V/3A (Max)
- Outputs:
  - Type-C Output: 5V/3A 9V/2.22A 12V/1.67A
  - Magnetic wireless output I: 5W/7.5W/10W
  - Magnetic wireless output II: 3W

Weight: 7.8oz/221.3g

Product Dimension: 4.65\*3.09\*0.79 in

#### Caution

- 1. Keep the magnetic portable charger away from high temperatures.
- 2. Do not disassemble the magnetic portable charger
- 3. Recharge the battery at least once every month to maintain optimal performance.
- 4. For optimal use and user safety, use only an official cellphone charger or ZeroLemon charger to recharge.
- 5. Keep the battery away from metallic objects.
- 6. Do not crush the battery.

# ■ Package Contents

- 1 x User Manual
- 1 x USB C to C Charging Cable
- 1 x 10000mAh magnetic portable charger

# ■ Warranty and 100% ZeroLemon Guarantee

This product is covered by our 12-Month ZeroLemon Warranty. Customer satisfaction is always our #1 priority. If your product is not working as it should or if you would like to return it to us for any reason, please let us know by contacting us at info@zerolemon.com .

We promise to deliver only the best quality products and offer 100% customer satisfaction.

#### ■ Statement

- We are only able to provide an after-sales service for purchases made directly from ZeroLemonOfficial or our authorized retailers. If you purchase through an unauthorized retailer, please contact them for any exchange or refund
- Please note that unauthorized reselling of ZeroLemon products is prohibited.

#### Subscribe to us











Sales Inquiry: sales@zerolemon.com Designed by ZeroLemon, LLC in USA Made in China

Copyright 2022 ZeroLemon, LLC All Rights Reserved. All names, brands, logos, and/or trademarks used in this publication are property of their respective owners.

www.zerolemon.com