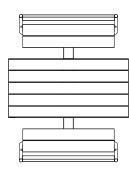
© design by Dirk Wynants

# extremis<sup>®</sup>

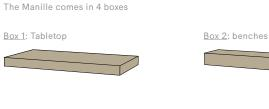


### Dimensions

The Manille is available in one dimension

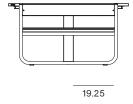






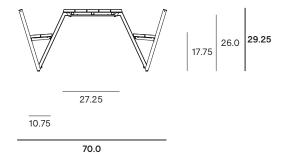






43.25

56.75



Box dimensions (inch)		L	W	н	Qty	Volume (ft3)	Gross weight (Ib)	Net weight (њ)	Packaging weight (њ)
Manille	Box 1	58.25	31.0	4.25	1	4.24	76.94	66.36	10.58
	Box 2	45.75	15.25	5.75	1	2.47	45.42	40.12	5.30
	Box 3	33.25	11.75	5.50	1	1.41	28.66	26.01	2.65
	Box 4	48.25	36.75	6.0	1	5.30	57.98	52.03	5.95
					Total:	13.42	209.0	184.52	24.48

### **Connection piece**

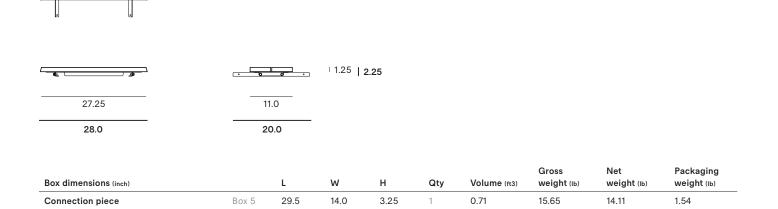
The connetion piece is available in one dimension

### Connection piece box

The connection piece comes in 1 box

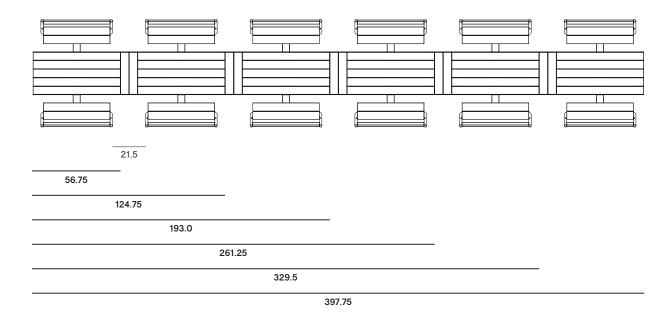
Box 5: connection piece





Multiple Manilles connected with connection pieces

Adding a connection piece and an extra table always results in a 68.25 in extension

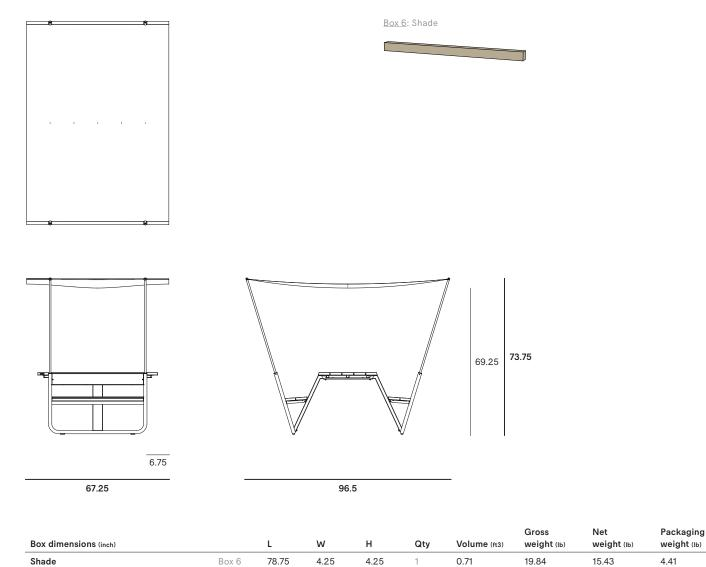


### Shade

The shade is available in one dimension

### Shade box

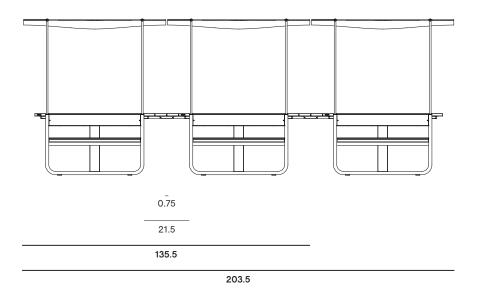
The removable shade comes in 1 tube



hade	Box 6	78.75	4.25	4.25	1	0.71	19.84	15.43

Multiple Manilles with removable shade

Adding a Manille with removable shade always results in a 68.25 in extension



### **Floor fastening**

•

0 0

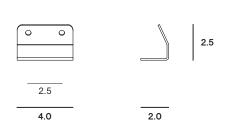
The floor fastening is available in one dimension

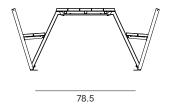
### Floor fastening box

The floor fastening comes in 1 box

Box 7: floor fastening





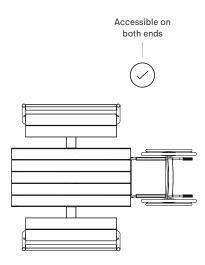


Box dimensions (inch)		L	W	н	Qty	Volume (ft3)	Gross weight (Ib)	Net weight (њ)	Packaging weight (Ib)
Floor fastening	Box 7	6.25	4.75	4.25	1	0.35	1.39	1.17	0.22

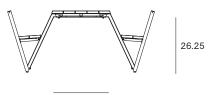
### Wheelchair accessibility dimensions

As specifications for wheelchair accessibility vary around the world,

plesae review the dimensions below to ensure the measurements of each solution meet the specifications of your local requirements







```
26.0
```

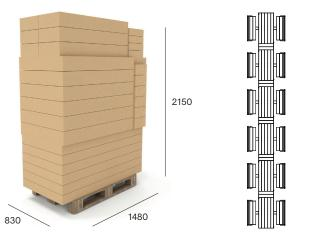
### Materials & colors



Materials	Key facts	Thickness	Layer thickness	Density	In/outdoor	Water	UV color fastness	Flame retarding
		inch	micron					
Hellwood tabletop & benches	<ul> <li>Durability CLASS 1</li> <li>Carries the PEFC<sup>™</sup> label for durable forestry</li> <li>Feels comfortable in all weather conditions</li> <li>Advisable to oil the wood</li> </ul>	1.18	n.a.	37 lb/ft <sup>3</sup>	Outdoor & indoor	n.a.	Untreated wood turns grey after a while	/
Hot dip galvanized steel frame	<ul> <li>Most durable method for protecting metal from rusting</li> <li>Protective layer</li> <li>Very long life span</li> <li>100% recyclable</li> <li>Cradle to Cradle Certified<sup>™</sup></li> </ul>	0.10	50 - 100	0.47 10 <sup>3</sup> lb/ft <sup>3</sup>	Outdoor & indoor	n.a.	Very good, galvanization will however become less shiny when used outdoors	NEN- EN13501- 1 A1 *
Structured powder coated stainless steel legs	<ul> <li>Easy to clean</li> <li>Stainless steel (for protection against rust), then powder coated</li> <li>More scratch-resistant than non structured powder coated</li> </ul>	0.07 - 0.31	80	0.50 10 <sup>3</sup> lb/ft <sup>3</sup>	Outdoor & indoor	n.a.	Very good: color can fade to some extent when expo- sed to UV	NEN- EN13501- 1 A1 *
High-tech polyester fabric	<ul> <li>High UV resistance and ultra strong</li> <li>Low weight / high tear strength</li> <li>Long-term appearance</li> </ul>	0.01	n.a.	8.81 oz/ft <sup>3</sup>	Outdoor & indoor	The fa- bric has a water column of 350 mm (EN 20811)	7/8 (ISO 105-B02)	/
Stainless steel poles	<ul><li>High rusting resistance</li><li>Periodical maintenance required</li></ul>	0.07	n.a.	0.50 10 <sup>3</sup> lb/ft <sup>3</sup>	Outdoor & indoor	n.a.	Very good	NEN- EN13501- 1 A1 *

### Good to know

- PEFC<sup>™</sup> certified wood originates from sustainably managed forests.
- A configuration of six Manilles with connection pieces fits on a high cube pallet.



### Wheelchair accessible

Manille is wheelchair accessible on both ends of the table.



### Certificates

#### PEFC

Cradle to Cradle

### Warnings \Lambda

#### <u>General</u>

- Do not use any sharp tools to open the packaging.
- We strongly advise against using power tools.
- Tripping hazard, mind your step
- Do not put out cigarettes on the table. Not grafitti proof.
- Do not leave children unattended whilst playing on the table.
- To avoid danger of suffocation, keep plastic bags away from babies and children.
- Colors can differ over years and from batch to batch

#### Product

- Do not stand or jump on the table.
- Do not drag the table, but carry it with minimum 2 people
- Max. 2 people or 661 lb per bench.

#### Wood

- When delivered, the wood is untreated.
- Wood is a natural material and its look is different for every slat, plank and tree.
- Wood will gradually become rougher and start to turn grey as a consequence of exposure to the sun and rain. We recommend oiling the wood at regular intervals depending from location and general weather conditions
- Clean regularly with mild detergent. Never use

#### a high pressure cleaner as this will roughen the wood's smooth surface and irreparably damage the wood's fiber.

- Thorough cleaning with Extremis Wood Cleaner. We strongly recommend that you treat your wood
- with wood protector to protect it from stains small cracks and crevices can also appear as part of this process. We strongly advise everyone to treat the furniture with our Wood Protector.

#### Powder coating

- White powder coating requires more maintenance. Do not use abrasive scouring powders or scourers
- as they will scratch the surface. Color can fade to some extent when exposed to UV.
- Flame retarding NEN-EN13501-1 A2-sl Satisfying the same criteria as Class B for the SBI-test according to EN13823. In addition, under conditions of a fully developed fire these products
- will nog significantly contribute to the fire load and fire growth.
- Dark colors can get very hot in sunny weather.

#### Galvanized steel

- Galvanization will become less shiny when used outdoors.
- Flame retarding NEN-EN13501-1 A1 Class A1 products will not contribute to fire in any stage, including fully developed fire. For this reason,

### Maintenance

### POWDER COATED PARTS

White powder coating obviously requires more maintenance.

#### GALVANIZED PARTS

Clean with lukewarm water and a mild detergent or Extremis multi cleaner.

#### WOOD

- Clean regularly with mild detergent.
- Thorough cleaning with Extremis Wood Cleaner.
- Oil the wood with Extremis Wood Protector. We recommend oiling the wood at
- regular intervals depending from location and general weather conditions. In order to smoothen the surface again after a thorough cleaning, lightly sand your wood with 80 grit sanding paper or a sanding pad.

#### RECOMMENDED USE

For Extremis Wood protector:

	0.5L	
2 to 3 wood care treatments	1 wood care treatment	450 - 500 ml for one Manille

#### PARASOL FABRIC

- Shake or brush off loose dirt immediately.
- Spray Extremis Multi Cleaner. Use a soft brush and make circular movements.
- Let the suds soak in for a moment.
- Rinse thoroughly to remove all soap residue.
- Simply allow to dry.

#### STAINLESS STEEL

Clean regularly with a dry cloth and some stainless steel cleaner.

## F.A.Q.

- Q: Do you need to oil the wood?
- A: Just like other types of wood, wood will gradually become rougher and start to turn grey as a consequence of exposure to the sun and rain. Small cracks and crevices can also appear as part of this process. We strongly advise everyone to treat the furniture with our Wood Protector. This 100% natural oil controls the moisture level within the wood, which makes the planks stay stable for longer, and the layer of oil also helps to prevent spilled liquids from being absorbed, so that stains tend to stay superficial. It is best to repeat this treatment at regular intervals.

they are assumed to be capable of satisfying all requirements of all lower classes as well.

- Possible impurities in the immersion tank can cause black marks during galvanization, which are intrinsic to this industrial finishing technique.
- White marks on this zinc layer are also intrinsic to this procedure and will disappear when the furniture is put outdoors.
- This industrial finishing technique may result in a rougher surface. This is intrinsic to the process.

#### High-tech polyester

- Shake or brush off loose dirt immediately.
- Do not use any aggressive detergents as they will remove the protective coating of the fabric.
- We strongly advise you not to use a high-pressure hose for cleaning.

### Stainless steel

- Very good UV color fastness Flame retarding: NEN-EN13501-1 A1 - Class A1 products will not contribute to fire in any stage. including fully developed fire. For this reason,
- they are assumed to be capable of satisfying all requirements of all lower classes as well. Watch out, stainless steel isn't entirely rustproof!
- Be sure to avoid contact with iron objects. If it does show signs of rust, clean with rust remover as quickly as possible.

Tech sheet 20231205