## **LOOM PROGRAM**

DESIGN MASSIMO CASTAGNA





#### STRUCTURE

Top, base, shelves in thickness 4 cm solidwood veneer thermowood or swamp wood from our range. Sides in 1,4 cm wood venered thermowood or swamp wood from our range or covered with black burnished steel. Optional metal backrest in black burnished steel, burnished Platino, burnished Titanio, burnished Brass or stone from our range. Led light recessed into the top (downward).

#### STORAGE UNITS

Solidwood thickness 2 cm veneer, with flap door. Optional metal finishes: black burnished steel, burnished Platino, burnished Titanio, burnished Brass; black Burnished Brass. Cm 100x20x25h or module with XL storage unit h 45 cm.

#### TV PANELS

In solid wood covered with black burnished steel, backlighted.

#### BASE

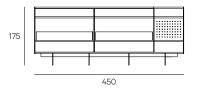
Height 35 cm in black burnished steel.

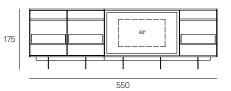
#### **OPTIONAL**

Glass sliding door with metal frame and Stopsol Supersilver 0,5 cm.

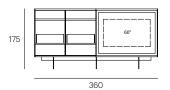
Cm 360x40x175h with TV unit Cm 450x40x175h with winery Cm 440x40x175h Cm 440x40x175h with TV unit Cm 550x40x175h with TV unit

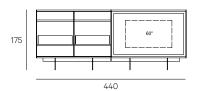
DOORS Cm 180x11,5x140h Cm 220x11.5x140h

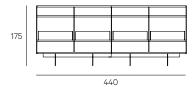




#### **TECHNICAL DRAWINGS**







### CARE AND MAINTENANCE OF WOOD

removing substances or alcohol.

The woods used for our products are of the highest quality and manufactured with the greatest craftsmanship. As wood is a natural material, when placed in a very dry environment it loses humidity and consequently shrinks. In contrast, in a very humid environment wood acquires humidity, increasing in size. These subtle reactions are not flaws but natural movements of a 'living' product, which expands and contracts as the seasons change. Furthermore, the final moisture content of wood also varies according to use, for which particular care is required. For routine maintenance of wood, use a soft, damp, fluffy cloth, or a microfiber cloth. Stubborn stains cleaning wood and does not scratch. To thoroughly clean even the finest grain, follow the direction of the grain using a neutral pH detergent. Next, rinse with a well wrung out cloth and thoroughly dry all surfaces. It is advisable to use neutral pH products and to always test any product on a small hidden part of the object before using it on the outside. To apply the rejuvenating oil provided, carefully follow the instructions printed on the packaging. Bear in mind, however, that the treatment does not make the surface immune to the effects of acidic substances (such as lemon juice). Specific cleaner and care kit for wooden surfaces, including specific products and accessories is available upon request.


Avoid leaving household liquids (oil, red wine, vinegar, etc.) on the surface. In particular, products that contain citric acid (present for

example in fruit, citrus fruit and tomatoes) act on contact with the

while they are still fresh. For routine maintenance use a microfiber

treated surface, removing its original sheen. Always clean stains

cloth and water. Do not use products containing acids, limescale



## **LOOM PROGRAM DOORS**

#### DESIGN MASSIMO CASTAGNA

#### STRUCTURE

Top and base thickness 4 cm, shelves thicknes 1,5 cm solidwood veneered. Sides in 1,5 cm wood veneered. Storage with backrest in bronzed mirror and shelves in bronzed tempered glass thickness 1 cm. Led light recessed into the top (downward) 3000K.

#### STRUCTURE FINISHES

Oak thermowood, Eucalyptus thermowood, Black Eucalyptus thermowood, Swamp oak, Swamp Elm.

#### SIDES FINISHES

Oak thermowood, Eucalyptus thermowood, Black Eucalyptus thermowood, Swamp oak, Swamp Elm, or covered with black burnished Steel.

#### HINGED DOORS

With 3 cm hinged door in solidwood veneered

#### **DOORS FINISHES**

Oak thermowood, Eucalyptus thermowood, Black Eucalyptus thermowood, Swamp oak, Swamp Elm or H-Piuma, with groove handle with insert in black burnished steel.

#### BASE

Height 35 cm in black burnished steel.

#### SLIDING DOORS

Glass sliding door with frame in burnished steel or burnished brass. Glass Stopsol supersilver 0,5 cm

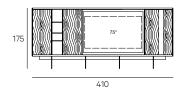
#### OPTIONAL

- Metal backrest in black burnished steel, burnished Platino, burnished Titanio, burnished Brass.
- Stone backrest with stone from our range.
- Doors with front in H-Piuma

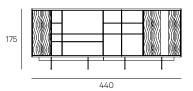
Cm 440x40x175

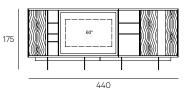
DOORS Cm 175x12x140h

Sizes can be customized.



**TECHNICAL DRAWINGS** 





Avoid leaving household liquids (oil, red wine, vinegar, etc.) on the surface. In particular, products that contain citric acid (present for example in fruit, citrus fruit and tomatoes) act on contact with the treated surface, removing its original sheen. Always clean stains while they are still fresh. For routine maintenance use a microfiber cloth and water. Do not use products containing acids, limescale removing substances or alcohol.

#### CARE AND MAINTENANCE OF WOOD

The woods used for our products are of the highest quality and manufactured with the greatest craftsmanship. As wood is a natural material, when placed in a very dry environment it loses humidity and consequently shrinks. In contrast, in a very humid environment wood acquires humidity, increasing in size. These subtle reactions are not flaws but natural movements of a 'living' product, which expands and contracts as the seasons change. Furthermore, the final moisture content of wood also varies according to use, for which particular care is required. For routine maintenance of wood, use a soft, damp, fluffy cloth, or a microfiber cloth. Stubborn stains cleaning wood and does not scratch. To thoroughly clean even the finest grain, follow the direction of the grain using a neutral pH detergent. Next, rinse with a well wrung out cloth and thoroughly dry all surfaces. It is advisable to use neutral pH products and to always test any product on a small hidden part of the object before using it on the outside. To apply the rejuvenating oil provided, carefully follow the instructions printed on the packaging. Bear in mind, however, that the treatment does not make the surface immune to the effects of acidic substances (such as lemon juice). Specific cleaner and care kit for wooden surfaces, including specific products and accessories is available upon request.

## LOOM SYSTEM

DESIGN MASSIMO CASTAGNA





#### STRUCTURE

Solidwood, thickness 4 cm. Internal and external shell in heat treated woods as our samples and Swamp woods as per our samples.

#### **FRAME**

Frame in Brass and steel. Finish in Burnished Brass, Burnished black steel by hand using traditional techniques.

#### **BACKREST**

Heat treated woods as our samples and Swamp woods as per our samples. Bottle handlers in Burnished Black Brass by hand using traditional techniques.

#### **BASE**

Height 4 cm.

#### STORAGE UNITS WITH FLAP DOORS

Standard finish: solidwood, thickness 2 cm. Heat treated woods as our samples and Swamp woods as per our samples.

Optional finish: Burnished Black Brass, Burnished Brass, Burnished black steel by hand using traditional techniques.

#### PIN

D. 0,15 cm. Hand-Burnished Brass using traditional techniques.

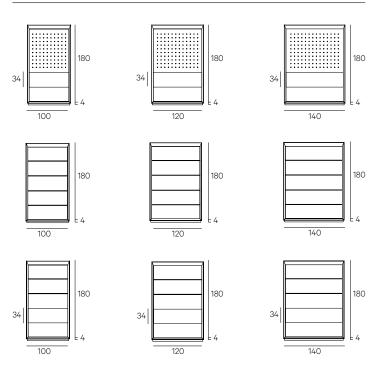
#### **OPTIONAL**

Lights led kit lighting switch system.

Cm 100x55x184h Cm 120x55x184h Cm 140x55x184h

Size can be customized

#### **TECHNICAL DRAWINGS**



Avoid leaving household liquids (oil, red wine, vinegar, etc.) on the surface. In particular, products that contain citric acid (present for example in fruit, citrus fruit and tomatoes) act on contact with the treated surface, removing its original sheen. Always clean stains while they are still fresh. For routine maintenance use a microfiber cloth and water. Do not use products containing acids, limescale removing substances or alcohol.

#### CARE AND MAINTENANCE OF WOOD

The woods used for our products are of the highest quality and manufactured with the greatest craftsmanship. As wood is a natural material, when placed in a very dry environment it loses humidity and consequently shrinks. In contrast, in a very humid environment wood acquires humidity, increasing in size. These subtle reactions are not flaws but natural movements of a 'living' product, which expands and contracts as the seasons change. Furthermore, the final moisture content of wood also varies according to use, for which particular care is required. For routine maintenance of wood, use a soft, damp, fluffy cloth, or a microfiber cloth. Stubborn stains cleaning wood and does not scratch. To thoroughly clean even the finest grain, follow the direction of the grain using a neutral pH detergent. Next, rinse with a well wrung out cloth and thoroughly dry all surfaces. It is advisable to use neutral pH products and to always test any product on a small hidden part of the object before using it on the outside. To apply the rejuvenating oil provided, carefully follow the instructions printed on the packaging. Bear in mind, however, that the treatment does not make the surface immune to the effects of acidic substances (such as lemon juice). Specific cleaner and care kit for wooden surfaces, including specific products and accessories is available upon request.

# LOOM SYSTEM METAL BACK

**DESIGN MASSIMO CASTAGNA** 





#### **STRUCTURE**

Solidwood, thickness 4 cm. Internal and external shell in heat treated woods as our samples and Swamp woods as per our samples.

#### **FRAME**

Frame in Brass and steel. Finish in Burnished Brass, Burnished black steel by hand using traditional techniques.

#### **BACKREST**

Heat treated woods as our samples and Swamp woods as per our samples. Burnished Platino, Burnished Titanio, Burnished Brass or H-Silver by hand using traditional techniques.

#### **BASE**

Height 4 cm.

#### STORAGE UNITS WITH FLAP DOORS

Standard finish: Solidwood, thickness 2 cm. Heat treated woods as our samples and Swamp woods as per our samples.

Optional finish: Burnished Steel, Burnished Titanio, Burnished Platino, Burnished Black Brass or Burnished Brass,by hand using traditional techniques.

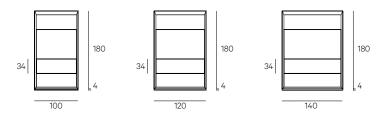
#### **OPTIONAL**

Lights led kit lighting switch system.

Cm 100x55x184h Cm 120x55x184h Cm 140x55x184h

Size can be customized

#### TECHNICAL DRAWINGS



Avoid leaving household liquids (oil, red wine, vinegar, etc.) on the surface. In particular, products that contain citric acid (present for example in fruit, citrus fruit and tomatoes) act on contact with the treated surface, removing its original sheen. Always clean stains while they are still fresh. For routine maintenance use a microfiber cloth and water. Do not use products containing acids, limescale removing substances or alcohol.

#### CARE AND MAINTENANCE OF WOOD

The woods used for our products are of the highest quality and manufactured with the greatest craftsmanship. As wood is a natural material, when placed in a very dry environment it loses humidity and consequently shrinks. In contrast, in a very humid environment wood acquires humidity, increasing in size. These subtle reactions are not flaws but natural movements of a 'living' product, which expands and contracts as the seasons change. Furthermore, the final moisture content of wood also varies according to use, for which particular care is required. For routine maintenance of wood, use a soft, damp, fluffy cloth, or a microfiber cloth. Stubborn stains cleaning wood and does not scratch. To thoroughly clean even the finest grain, follow the direction of the grain using a neutral pH detergent. Next, rinse with a well wrung out cloth and thoroughly dry all surfaces. It is advisable to use neutral pH products and to always test any product on a small hidden part of the object before using it on the outside. To apply the rejuvenating oil provided, carefully follow the instructions printed on the packaging. Bear in mind, however, that the treatment does not make the surface immune to the effects of acidic substances (such as lemon juice). Specific cleaner and care kit for wooden surfaces, including specific products and accessories is available upon request.