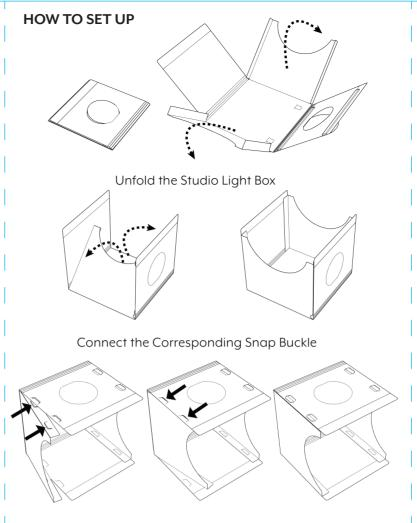
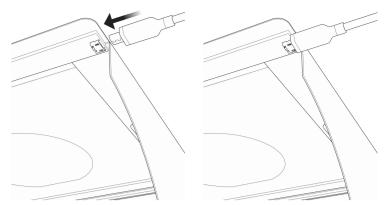


6 Color Backgrounds Light Box (with 2 LED Strips) USB Cable Carry Bag

PRODUCT PARTS INTRODUCTION



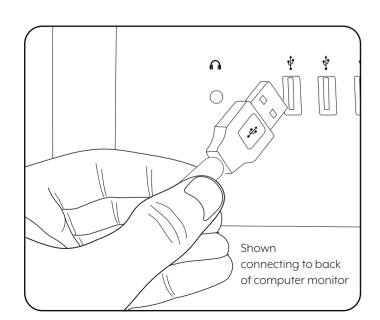
HOW TO SET UP



When connecting/disconnecting the USB cable to/from the micro USB interface, please don't use excessive force. Using excessive force may cause the interface to fall off.

HOW TO USE

Connect USB cable on Light Box to a USB port (Computer/Laptop, Wall Charger, Portable Power Bank, etc).



Power supply: 5V, 1A (Not support the USB power output voltage more than 5V, such as Quick Charge).

FEATURES:

- The photography studio kit includes 6 backgrounds in different colors, and a light box with self contained lighting. Designed for professional use with camera or smartphone.
- · Overhead shooting port for versatile use.
- · Foldable design for maximum portability.
- · Perfect for small object photography.

SPECIFICATION:

Material: PVC

LED Quantity: 2 x 20pcs

Lumen: 2 x 550LM

Color Temperature: 6000-6500K

Power Supply: 5V

Come with USB cable(without power adapter)

Power supply: 5V, 1A

(Not support the USB power output voltage more than 5V,

such as Quick Charge).

Folded Size: 23 X 23 X 1.5cm / 9.06 X 9.06 X 0.59in Unfolded Size: 22 X 23 X 24cm / 8.66 X 9.06 X 9.45in Please read and follow these instructions

Disclaimer. This manual should be kept for future reference and maintenance purposes only. Be sure to review this This manual should be kept for future reference and maintenance purposes only. Be sure to review this manual and become familiar with its features before using this product. Please made sure to never change the light bulb while plugged into an outlet or other power source. Do not open or change wiring in anyway. Keep this product away from children. Clean this product often with a soft, dry cloth. This product shall ONLY be used with rated voltage and frequency. Do not try and alter power supply or adjust voltage. Avoid unplugging the power by pulling the power cord and do not touch the power cord with wet hands. Never attempt to insert any metal objects into the cooling holes of illuminators. Avoid moving the illuminator by pulling the power cable. Stop using this product if the unit is damaged, especially the power cord. Do not use in the rain, bath, or near water source. Please be aware that improper use or inappropriate repair can lead to fire or electroution. Holesse sould be a search back to Rower or rotaget authors require for issues. fire or electrocution. Indoors use only. Please send back to Bower or contact customer service for issues regarding maintenance or repair. Make sure everything is secure before proceeding. Make sure the product is intact and that there are no missing parts. All photos and illustrations are for instruction purposes only.

LIMITED One (1) Year Limited Warranty S. Bower Inc.TM One (1) Year Limited Warranty: This warranty gives you specific legal rights and you may have other rights which vary from

The S. Bower Inc.™ Limited Warranty is a voluntary manufacturer's warranty provided to the consumer. This warranty provides rights separate to rights provided by consumer law, including but not limited to those relating to non-conforming goods. Ś. Bower Inc.™ One-Year Limited Warranty benefits are in addition to, and not instead of, rights provided by consumer law and it does not exclude, limit or suspend a buyer's rights arising from consumer law. Consumers have the right to choose whether to claim service under the S. Bower Inc.™ One-Year Limited Warranty or under their consumer law rights. The S. Bower Inc.TM One-Year Limited Warranty terms and conditions shall not apply to consumer law claims, contact your local consumer organization.

Please note: All claims made under the S. Bower Inc.™ One-Year Limited Warranty will be governed by the terms set out in this warranty document.

S. Bower Inc.TM warrants to the product owner that this product will be free against defects in materials and workmanship for a period of ONE (1) YEAR from the date of original retail purchase when used in accordance with S. Bower Inc.TM 's user manual. Under this warranty, you will be able to send your claims and defective product to S. Bower Inc.™, via freight prepaid, along with proof of purchase, and will be repaired or replaced, based on S. Bower Inc.™ sole discretion. Repair and/or replacement may be made with new or refurbished product components at S. Bower Inc.™ sole discretion. This limited warranty does not cover failures due to abuse, accidental damage or when repairs have been made or attempted by anyone other than S. Bower Inc. $^{\text{TM}}$ personnel. A defective product meeting the warranty conditions set forth herein will be replaced or repaired at no charge in either of two ways: The first, which will result in exchanges only, is to return the product to the retailer from whom it was purchased (provided that the store is a participating retailer). Returns should be made within the time period of the retailer's policy for exchanges. Proof of purchase may be required. Please check with the retailer for its specific return policy regarding time limits for returns or exchanges. The second option is to send the product (prepaid freight) to S. Bower Inc. TM corporate offices located at S. Bower Inc. TM corporate offices located at S. Bower Inc. TM 's option. Proof of purchase is required. Include name, return address, and issues that you are experiencing with S. Bower Inc.™ products. All other guarantees, express or implied, are hereby disclain This warranty does not cover products sold outside of the United States.

All brand names and trademarks belong to their respective owners S. Bower, Inc. LIC, NY 11101 www.BowerUSA.com

©2022 S. Bower, Inc. All rights reserved.