RAPID RESPONSE FAN

Our global team of fan engineers have developed a ceiling exhaust fan like no other. Never before has a ceiling fan had so much engineering and time invested into it. Two years of design and development have resulted in one of the most powerful fans in its class with the quietest noise levels. Every element of the unit has been optimised for peak performance and enhanced efficiency. We have designed the fan with both the installer and homeowner in mind, it is extremely easy to install, has a modern design and a performance you can rely on.

Optimised Impeller

Specially designed forward curved centrifugal impeller with an optimised variable radius inlet path. Blades are positioned at specific angles and intervals to achieve maximum air flow and efficiency, resulting in more power and less noise.

Aerodynamic Design

All parts of the fan have been aerodynamically engineered to allow air to flow through the fan with the least possible resistance, resulting in powerful performance matched with smooth and quiet operation. The inlet has been shaped to provide the smoothest entry for air and the expansion chamber is situated in the optimum position to guide air flow out of the fan.

Engineered Grilles

The matching grilles have been aerodynamically engineered to allow air to flow into the fan with minimal possible resistance, resulting in smooth efficient air flow and low noise levels.

Quiet Backdraft Shutter

Our engineering team have developed an ultra quiet backdraft shutter. It produces minimal air flow resistance and requires no power to operate.

Powerful Motor

Dynamically balanced motor with hardened steel shaft and sealed for life silicone ball bearings guarantee an extra long life span matched with high speed operation and performance.

Built To Last

We know this fan has been built correctly with only quality components. This means we can offer a 3 year warranty on our Rapid Response 250 models and a groundbreaking 5 year warranty on our Rapid Response 200 and 250HP models.



RAPID RESPONSE SELECTION GUIDE

ESID	RAPID RESPONSE SELECTION GUIDE						
Z Ste	р	SE	LECT SUITABLE FAN BODY	/ SIZE			
RESIDENTIAL RANGE //	Application	Toilets Image: Constraint of the second	Small/ medium bathrooms	Medium/ large Bathrooms Medium/ large Ensuites			
	Fan body Model	Rapid Response 200 (RESPF8/-T)	Rapid Response 250	Rapid Response 250HP (RESPF150/T)			
Ste			SELECT GRILLE TYPE				
2		+	+	+			
		Square grille white finish (RESPG8-SQWH)	Fan body comes with square grille white finish (RESPFG10SQWH)	Square grille white finish (RESPG150SQWH)			
		Square grille white finish (RESPG8-SQWH) Square grille white finish with Tri-Switch LED light (RESPG8-SQWH-LED)	white finish				
		(RESPG8-SQWH) Square grille white finish with Tri-Switch LED light (RESPG8-SQWH-LED) Round grille white finish (RESPG8-RNWH)	white finish (RESPFG10SQWH) Fan body comes with round grille white finish	(RESPG150SQWH) Square grille white finish with Tri-Switch LED light			
		(RESPG8-SQWH) Square grille white finish with Tri-Switch LED light (RESPG8-SQWH-LED) Round grille white finish	white finish (RESPFG10SQWH) Fan body comes with round grille white finish	(RESPG150SQWH) Square grille white finish with Tri-Switch LED light (RESPG150SQWH-LED) Square grille black finish (RESPG150SQBK) Round grille white finish (RESPG150RNWH)			
		(RESPG8-SQWH) Square grille white finish with Tri-Switch LED light (RESPG8-SQWH-LED) Round grille white finish (RESPG8-RNWH) Round grille white finish with Tri-Switch LED light white finish with Tri-Switch LED light	white finish (RESPFG10SQWH) Fan body comes with round grille white finish	(RESPG150SQWH) Square grille white finish with Tri-Switch LED light (RESPG150SQWH-LED) Square grille black finish (RESPG150SQBK) Round grille white finish			

INSTALLATION MADE EASY



Rotate swing clips to hold fan body in place.



Tighten screws so clips clamp onto ceiling board.



Long clip-in spigot makes installation & duct connection easier.



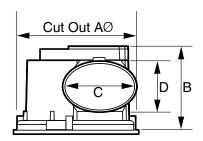
RAPID RESPONSE 200

DUCTED CEILING EXHAUST FAN



The ultra quiet Rapid Response 200 header box exhaust fan is ideal for odour and dampness removal from toilets, powder rooms, laundries and cupboards. It includes features such as a unique swing clip and removable spigot that makes it very easy to install.

- Advanced impeller and housing design provides powerful air flow with minimal noise.
- Can be retrofitted into an existing standard 8" round fan cut out.
- Low resistance non-return backdraft damper maximises air flow performance.
- Matching grilles are easy to remove, which makes cleaning easy.
- Includes sealed for life ball bearings.
- High strength swing clips make installation easy.
- Available with a modern square or round grille (See page 32-33). Square grille can be easily rotated to align with walls.
- Available with 3-15 minute adjustable run-on timer (RESPF8-T).
- Comes with spigot to suit both 100mm and 150mm duct.




MODEL NO.	DESC	RIPTION	CUT OUT AØ	в	C 100/150mm spigot	D
RESPF8	Far	body	250		105/170	94/120
RESPF8-T	Fan body with run-on timer		200	195	105/170	54/120
					All dimens	ions in mm
			FAN	AVG.	WATTS	VOLTS

MODEL NO.	FLOW M ³ /HR [†]	FLOW L/SEC [†]	SPEED RPM	dB(A) @ 3M	WATTS	VOLTS
RESPF8 RESPF8-T	216	60	950	29	30	230-240
				[†] Air flow	without due	ct and fittings

SPECIAL NOTE

Timer model RESPF8-T includes a plug and lead to suit HPM 33, or Clipsal 413/4P bases (with 4 $\rm pin$ sockets).



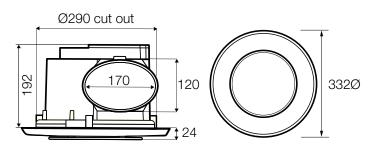
RAPID RESPONSE 250

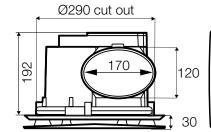
DUCTED CEILING EXHAUST FAN WITH GRILLE

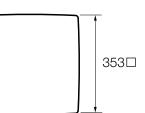


The Rapid Response 250 ceiling mounted header box fan features quiet operation and powerful air flow performance. It includes a fully optimised inlet cone and centrifugal impeller that maximises air pressure and ensures rooms are quickly cleared of steam and unpleasant odours. It includes a unique swing clip and removable spigot that makes it very easy to install into a standard 10" round fan cut out.

- Advanced impeller and housing design provides powerful air flow and minimises noise.
- Available with a modern square or round grille.
- Low resistance non-return backdraft damper maximises air flow performance.
- Can be retrofitted into a standard 10" round fan cut out.
- Fitted plug and lead simplifies installation.
- Includes high quality sealed for life ball bearings.







All dimensions in mm

MODEL NO.	DESCRIPTION	AIR FLOW M³/HR⁺	AIR FLOW L/SEC [†]	AVG. dB(A) @ 3M	WATTS	VOLTS	HERTZ
RESPFG10RN	Fan body with round grille	288	80	39	40	230-240	50
RESPFG10SQ	Fan body with square grille	288	80	39	40	230-240	50

[†] Air flow without duct and fittings



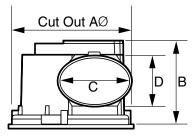
RAPID RESPONSE 250HP

DUCTED CEILING EXHAUST FAN



The Rapid Response 250HP header box exhaust fan is the quietest and most powerful in its class. Its aerodynamic and fully optimised design minimises air flow resistance and produces powerful, efficient performance.

- Rapid Response 250HP provides strong air flow performance to ensure steam is cleared from rooms such as bathrooms and ensuites.
- It includes features such as a unique swing clip and removable spigot that makes it very easy to install.
- Advanced impeller and housing design provides powerful air flow and minimises noise.
- Can be retrofitted into an existing standard 10" round fan cut out.
- Low resistance non-return backdraft damper maximises air flow performance.
- Matching grilles are easy to remove, which makes cleaning easy.
- Includes high quality sealed for life ball bearings.
- High strength swing clips make installation easy.
- Modern square or round grilles available (See page 32-33). Square grilles can be easily rotated to align with walls.
- Available with 3-15 minute adjustable run-on timer (RESPF150T).



RESPF150 comes with spigot to suit 150mm duct.

MODEL NO.	DESC	RIPTION	CUT OUT AØ	в	с	D
RESPF150 RESPF150T	Far Fan body wi	290 r	197	170	120	
					All dimen	isions in mm
MODEL NO.	AIR FLOW M ³ /HR [†]	AIR FLOW L/SEC [†]	FAN SPEED RPM	AVG. dB(A) @ 3M	WATTS	VOLTS

	M°/HR†	L/SEC [†]	RPM	@ 3M		
RESPF150 RESPF150T	349	97	950	37	60	230-240
				[†] Air flow without duct and fittin		

SPECIAL NOTE

Timer model RESPF150T includes a plug and lead to suit HPM 33, or Clipsal 413/4P bases (with 4 pin sockets).



2





See page 67 for grille to duct connector & ceiling grille with clip-in spigot.

RESPG8-RNWH RESPG150RNWH RESPG8-SQWH RESPG150SQWH

RAPID RESPONSE

GRILLES



The stylish Rapid Response Grilles have a contemporary design and are available in a white or black finish.

- Available in Round and Square models.
- Available in 2 sizes to suit 8" and 10" Rapid Response header box fan models.
- Stylish, contemporary design.
- Quick & easy to install.
- Can be retrofitted to a previously installed Rapid Response Fan.



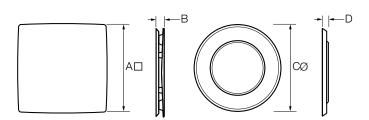
Round Grille Installation Pinch the ends of the metal spring clips together.

Feed the clips through the small slots on either side of the fan body.



Square Grille Installation Push the grille onto the base of the fan until the clips click into place.

Rotate the grille to the desired position.



MODEL NO.	GRILLE	A	в	cø	D
RESPG8-SQWH	8" Square Grille White Finish	300	28	-	-
RESPG8-RNWH	8" Round Grille White Finish	-	-	294	19
RESPG150SQWH	10" Square Grille White Finish	353	30	-	-
RESPG150RNWH	10" Round Grille White Finish	-	-	332	24
RESPG150SQBK	10" Square Grille Black Finish	353	30	-	-
RESPG150RNBK	10" Round Grille Black Finish	-	-	332	24

All dimensions in mm



Scan the code or take a look on our website to watch the fan in action





temperature LED light and 10" square grille with LED light.

AΠ

GRILLE

8" Square Grille White

Finish with Tri-Switch LED

8" Round Grille White

Finish with Tri-Switch LED 10" Square Grille White Finish with LED

10" Round Grille White

Finish with Tri-Switch LED

GRILLE

Square

Round

Square

Round

LUMENS

(LM)

1000

800

1000

800

MODEL NO.

MODEL NO.

RESPG8-SQWH-TRILED

RESPG8-RNWH-TRILED

RESPG150RNWH-TRILED

RESPG8-SQWH-TRILED

RESPG8-RNWH-TRILED

RESPG150RNWH-TRILED

Warm White

(Colour Temperature: 3000K)

RESPG150SQWH-LED

RESPG150SQWH-LED

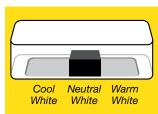
RAPID RESPONSE

GRILLES WITH LED



The stylish and modern Rapid Response Grille with LED light will brighten up any bathroom, ensuite or toilet. LED light (excluding 10" square grille) can be set to cool, neutral or warm white by changing the Tri-Switch's position. The Rapid Response grilles are quick to install and can be easily removed for cleaning.

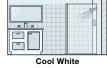
- Available in Round and Square models.
- Available in 2 sizes to suit 8" and 10" Rapid Response header box fan models.
- Stylish, contemporary design.
- LED light & Rapid Response Fan can be controlled separately.
- Quick & easy to install.
- Can be retrofitted to a previously installed Rapid Response Fan.
- LED light (excluding square 10" grille) can be set to cool, neutral or warm white to match other installed lights.
- Complies to: AS/NZS 60598.2.2:2001 and AS/NZS 60598.1:2013 Certificate No.: SAA152082.



TRI-SWITCH LED (EXCLUDING 10" SQUARE GRILLE)

Grilles (excluding 10" square grille) come factory pre-set to neutral white (4200K), but can be changed to warm white (3000K) or cool white (6000K) by changing the position of Tri-Switch located on back of grille.

Neutral White	Cool V
(Colour Temperature: 4200K)	(Colour Temper



-D

cø

_

294

332

All dimensions in mm

D

19

24

BEAM

ANGLE

(°C)

180

180

180

180

CØ

в

28

30

COLOUR TEMP

(K)

3000/4200/6000

3000/4200/6000

4200

3000/4200/6000

AΠ

300

353

INPUT

POWER

(W)

12

9

12

9

(Colour Temperature: 6000K)



EFFECTIVE VENTILATION FOR INTERNAL POWDER ROOMS

Internal powder rooms can be difficult to ventilate properly due to the long duct runs associated with the installation. The Fantech Trade Rapid Response is the most powerful ducted ceiling mounted exhaust fan on the market.

VENTILATION SYSTEMS FOR CATHEDRAL CEILING AND SUB-FLOOR INSTALLATIONS

Don't trap your fan between tight ceiling spaces. Low profile fans and rigid flat duct are ideal for cathedral ceilings or between sub-floors in multi-story apartments or houses.

