2000W & 4000W BLACK

TUNGSTEN SMART-HEAT™ ELECTRIC

Our Tungsten Smart-Heat[™] Electric series offers high performance radiant heating to outdoor and semi-enclosed spaces alike, with an industrial design style. It also boasts a high-temperature coating to suit all environments. With a stainless-steel construction, its durable element will emit a soft red glow to create a warm ambience in your space.

3000W & 6000W BLACK



SPECIFICATIONS

Reference the specification guide below to help you select the correct solution for your needs.

MODEL NUMBER	2000 SERIES	3000 SERIES	4000 SERIES	6000 SERIES
FUEL TYPE	ELECTRIC	ELECTRIC	ELECTRIC	ELECTRIC
COLOUR	BLACK	BLACK	BLACK	BLACK
HEAT AREA	6M ²	9M ²	12M ²	15M ²
RATED CURRENT	230 - 240V/8.3/	a 230 - 240V/12.5A	a 230 - 240V/16.6/	A 230 - 240V/25A
MINIMUM FLOOR CLEARANCE	WALL 1800MM	CEILING 2400MM	WALL 1800MM	CEILING 2400MM

MOUNTING OPTIONS

CEILING MOUNT	\checkmark	\checkmark	\checkmark	\checkmark
WALL MOUNT	\checkmark	\checkmark	\checkmark	\checkmark
RECESSED FLUSH MOUNT	\checkmark	✓	√	~
CEILING POLE MOUNT	✓	\checkmark	\checkmark	\checkmark
FREESTANDING	-	-	-	-

CONTROL OPTIONS

ON OFF	\checkmark	\checkmark	\checkmark	\checkmark
DIMMER	✓	\checkmark	√	\checkmark
MASTER REMOTE *	\checkmark	\checkmark	√	\checkmark

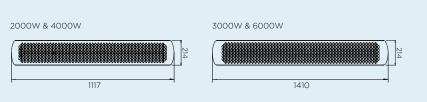
* Control up to six zones of heaters with unlimited heaters per zone from a single control. Works only with dimming controllers. Control operates within 30m of heaters.

Measurements displayed within this document are minimum requirements for installation. Bromic takes no responsibility for incorrect or non-compliant installations. All measurement in this document are displayed in mm.

DIMENSIONS

With a wide range of sizes available, find the ideal heater to suit your outdoor space.


PROFILE



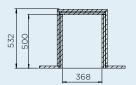
CEILING RECESS

CEILING RECESS FRAME 2000W & 4000W

CEILING RECESS FRAME 3000W & 6000W

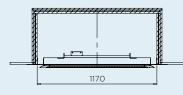


CEILING RECESS



MINIMUM CEILING CAVITY

2000W & 4000W





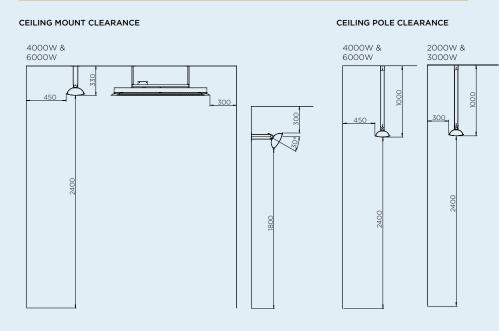
.

3000W & 6000W

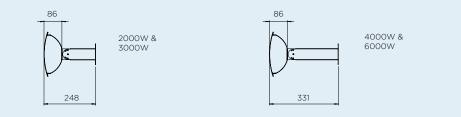
MOUNT OPTIONS

With a wide array of mounting options, Bromic offers solutions to complete any décor and provide functionality for ambiance and comfort.

CEILING & WALL MOUNT

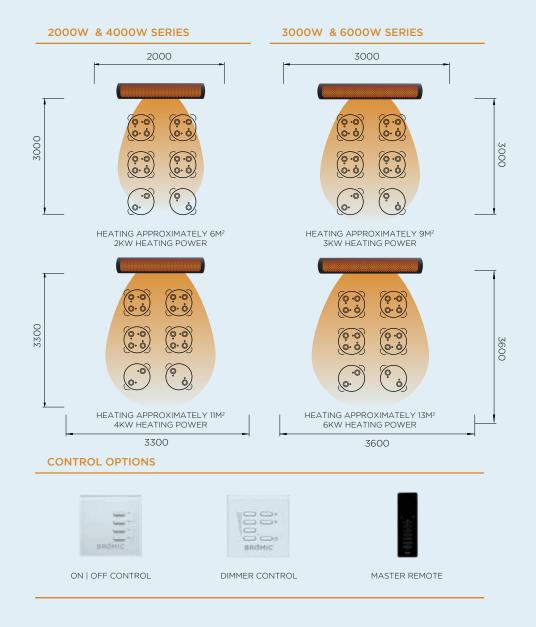


WALL BRACKET



HEATING REACH

Creating ideal comfort levels, Bromic heaters offer a variety of heat distribution to suit your outdoor heating needs.



三部2007月

TATA

EXTEND YOUR COMFORT OUTDOORS WITH THE SUPERIOR HEAT AND AWARD-WINNING DESIGN OF OUR SMART-HEAT[™] OUTDOOR HEATERS.

- ----

HA HANA

and the second

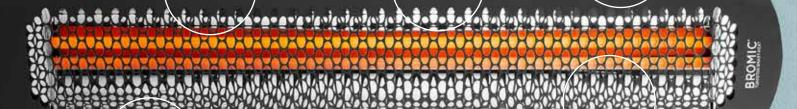
200 deter and

TOTAL MOUNTING FLEXIBILITY

HIGH PERFORMANCE

Matte finish stainless-steel constructio

ANGLED BRACKET Provides precise directional heat



PATENTED PERFORMANCE

UNIQUE DESIGN

Honeycomb fascia enables precise heat distribution

BROMIC.COM/HEAT

ASIA PACIFIC | NORTH AMERICA | EUROPE

Bromic pursues a policy of continuing improvement in design and performance of its products. The right is therefore reserved to vary specifications without notice.