

Z E N K O ® omega

Tutorial & Songbook



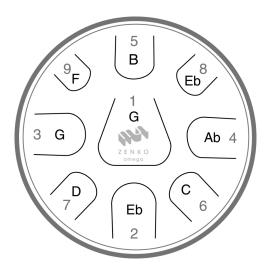


Zenko Omega - Tutorial & Songbook

Introduction

Dear client, thank you for choosing our **Zenko omega!** The Zenko, created by **Metal Sounds**, producers of the finest percussion instruments, hand making high quality stainless steel drums in France, since 2014.

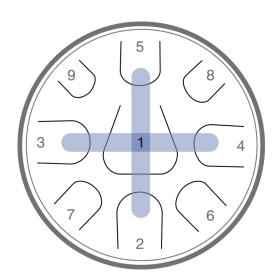
The Zenko is an 8 or 9 note Steel tongue drum, coming in 10 different models, with many scales and note layouts to choose from. For more information on our Zenko range please visit: https://metalsounds-shop.com



Range

The Zenko omega comes tuned to G3, Eb4, G4, Ab4, B4, C5, D5, Eb5 and F5. This range corresponds to the harmonic C minor scale.

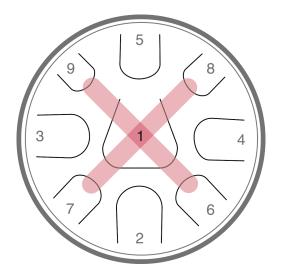




Note Layout 1-5

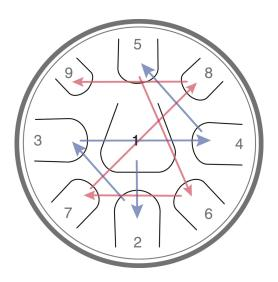
The Zenko's notes are arranged in a cross and an X formation in terms of pitch range. The lowest note (1) is in the middle and the following four (2-5) are the end points of the cross shape.





Note Layout 6-9

The 6, 7, 8 and 9 notes are positioned and the ends of the 'X' shape, these differ from the lower notes (1-5) not only by their position but also by their size.



Playing the Zenko Scale

To go up the scale, you start with the center note (1), then follow the blue arrows at each of the ends of the cross (2, 3, 4 and 5). Then continue following the red arrows at the end of each of the "X" bars (6, 7, 8 and 9).

To descend the scale, you just reverse the order. You can play this scale by alternating between the right and left hand, starting with the left to avoid crossing them.

Notation

The staff is complemented by a tablature which shows the position of the hands (right / left) as well as each note's pitch, represented by a number. In many cases, if reading notes is not your strong point, it is easier to find the right note by the tablature number on the sheet music.





Playing Position

Playing Position

To play the Zenko in a sitting position, place it flat on your lap, with the 2nd note closest to you, making sure it's far enough away that you don't have to bend your arms to reach the nearer notes.



Alternatively you can play the Zenko by placing it on a stool. chair or table top using the foam support provided with your drum.

If you wish to play the Zenko in a standing position, we advise you to use the special Metal Sounds stand which the Zenko can be screwed to.

Technique

The easiest way to play the Zenko is to use mallets. Use the rubber head mallets included with the drum or your own of similar hardness. Playing with your hands is more demanding but gives a richer sound. You can also play with your thumb or index finger. The thumb gives a rounder sound and



is more suitable for the lower notes. The index finger produces a more accurate tone and is suitable for all notes. The best method is to hit the tongue directly letting your finger bounce away from the note immediately to avoid



omega



dampening or muffling its resonance.





Thumb Slap



Index Finger Slap

When playing with your hands, you can dampen the sounds by applying light pressure with your fingertips on the note after hitting it with your hand.



Dampen Sound with Fingertips

In addition to playing with your hands, you can play two adjacent notes simultaneously with one hand by using your thumb and index finger and start a different chord.



Thumb and Index Finger

Sunrise





This simple melody is easy to play and well suited for getting to know the layout of the notes. Perfect for the beginner.



Desert Colors



Video




remember to keep a slow and steady tempo!



Rabatango Conny Sommer

Oriental Melody



This piece mostly uses the major fifth and sixth chords of the harmonic minor scale. The oriental character of the piece becomes evident only in its context.



You too?







The base of this groove is a binary rhythm, which is played by both the right and left hands. Enjoy yourself!





Chord Exercise
















METAL SOUNDS

tel +33 (0)5 34 27 20 10

mobile +33 (0)6 21 10 10 18

ZA Piossane II

2 impasse d'Occitanie

31590 VERFEIL

FRANCE

https://metalsounds-shop.com

info@metalsounds.fr

