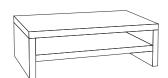
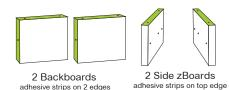
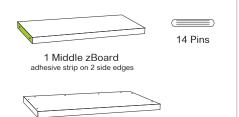
2 SHELF MONITOR STAND





Included

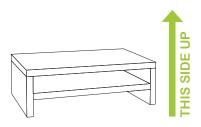






Important

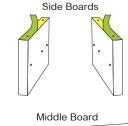
1 Top zBoard



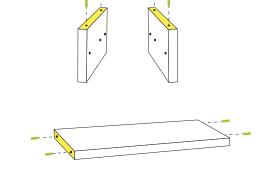
CAUTION placing unit on its side or back will compromise structural integrity. Use right side up.

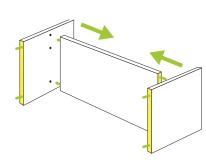


- · Assemble your unit on a flat even surface
- Make sure zBoard surfaces are clean and dry
- When moving your Way Basics unit, lift from the bottom
- Indoor use only. Not in bathroom.



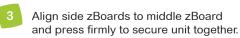


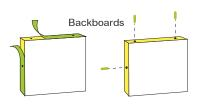


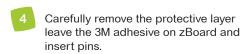


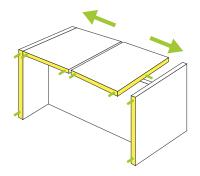
Carefully remove the protective layer leaving the 3M adhesive on zBoard (adhesive shown in yellow).



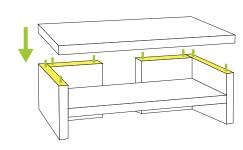








With adhesive on zBoard all facing same direction, align left and right Backboard to side zBoards.



Align top zBoard to unit as shown. Press down firmly to secure.

Enjoy building possibilities!