

**User Manual** 

# **Powering tomorrow**

### Welcome on board!

Congratulations on becoming a proud owner of the Woodie Hub!

Thanks to you we are now one step closer to achieve our mission to make people's charging life easier and sleeker.

By combining wireless charging technology, Italian design and the finest materials our aim is to create products that are unique and extraordinarily useful.

> To discover all Woodie Milano products, visit woodie-milano.com

> > So there is only one thing left to do Keep calm and #GoWireless

### **Woodie Hub**

Woodie Hub is the evolution of power strips. Not only design, Woodie Hub integrates a multitude of technologies. The innovative wireless charging module allows you to charge your smartphones wirelessly through magnetic induction. Usb ports with high amperage supply rapid and safe charging to numerous devices such as smartphones, tablets and cameras. Universal AC sockets accept plugs from more than 150 countries around the world. A rubber bottom pad allows it to have the perfect grip on any flat surface.

> Finally, you can easily charge all your devices with style and elegance.

**((★))** 

Wireless

Charging

Usb

Ports

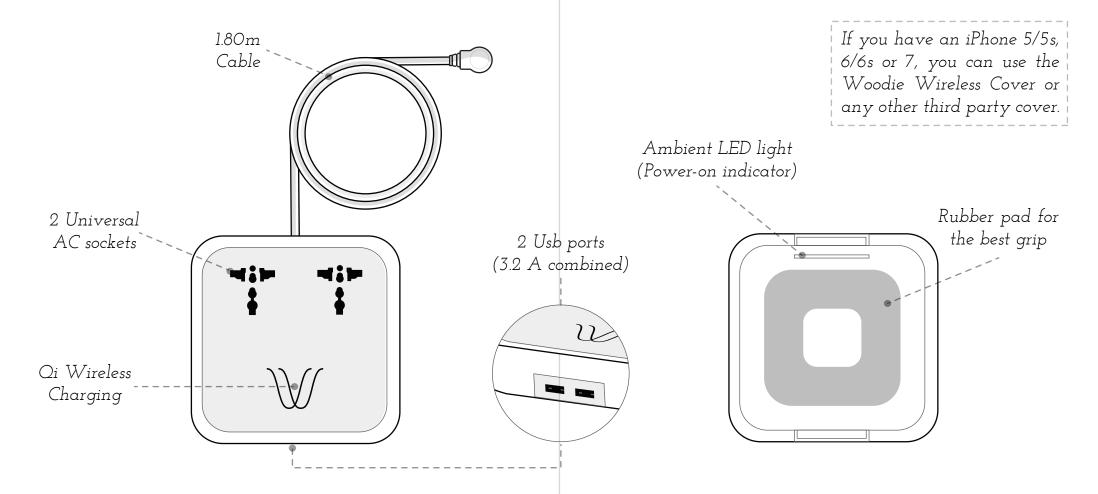
AC



Sockets

Ł Grip

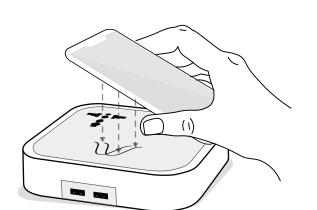
## **Know your Woodie Hub**



# How to use your Woodie Hub

1. Connect the Woodie Hub to a power outlet.

2. Place your Qi compatible smartphone on the  $\mathbb{W}$ and Enjoy!



### How to use the universal AC socket

Type A & B



• Canada • Malaysia

• Taiwan • China

• Colombia • Thailand • Japan • USA

• Korea

Type G



· Hong Kong • Malaysia

Singapore

• UAE

• UK



Type F

 Austria Russia

 Germany • Spain

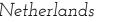
Italy • Korea


• Sweden Turkey

Netherlands



Type I









## **Tech Specs**

- AC Sockets:
   International use Power Rating: 100-240 V,
   50/60 Hz
   Outlet type: Universal Sockets with Grounding Number of Outlets: 2
- Wireless Charging:
   Wireless Output: 5 V, 1 A (5W)
   Efficiency Up to 78%
   Oi Standard: WPC 1.1 (WPC 1.0 compatible)
- USB Ports:
   USB Output: 5 V, 3.2 A combined
   (Smart Dual Usb Ports)

## Tips and tricks

#### Overload Protector

In the event of the Woodie Hub being overloaded, the fuse will automatically trip and cut the circuit. In this case remove the plugs and after few minutes the overload protector will automatically restore the system.

- Use the AC sockets as guided in the "How to use your Woodie Hub" section.
- If in case the Ambient LED light is ON and the Hub is not charging, kindly contact us on how to proceed.

### Terms and conditions

Read all instructions and warnings prior to using this product. All warnings on the appliance and in the operating instructions should be adhered to. Improper use of this product may result in product damage, excess heat, fire or explosion, for which damages you ("Purchaser") and not Woodie S.r.l. ("Manufacturer") are responsible. Do not use the device in a high temperature environment, including heat caused by intense sunlight. Do not place device in fire or other excessively hot environments. Do not use it in wet and dusty places. It may lead to heat, fire and electric shock. Be cautious of drops, bumps, abrasions or other impacts to this device. If there is any damage to the device such as dents, punctures, tears, deformities or corrosion, due to any cause, discontinue use, and contact Manufacturer or dispose of it in an appropriate manner. Do not expose this device to moisture or submerge it in liquid. Putting metal objects on the surface of the product is prohibited. Do not disassemble this device or attempt to re-purpose or modify it in any manner. The device should always be located in such a way that it maintains proper ventilation.

Power cables should be routed so they are not likely to be stepped on or crushed by items placed on them or against them. If this device is intended by Purchaser to be used by a minor, purchasing adult agrees to provide detailed instructions and warnings to any minor prior to use. Failure to do so is sole responsibility of Purchaser, who agrees to indemnify Manufacturer for any unintended use/misuse by a minor. Use a dry cloth to clean the charger and ensure the device is disconnected before cleaning.

All products have gone through a thorough quality assurance inspection. If you find that your device is excessively hot (above 50°C), is emitting odour, is deformed, abraded, cut or is experiencing or demonstrating an abnormal phenomenon, immediately stop all product use and contact Manufacturer. To comply with FCC RF exposure compliance requirements, the wireless charging base must be used with a separation distance of at least 10cm from all persons.

# Warranty

Woodie Milano is dedicated to creating outstanding products with unparalleled quality and craftsmanship. As a sign of our dedication to this belief your Woodie Hub has a 2-year warranty from the date of your purchase. If the device fails due to manufacturer defects, please contact us via email at support@woodie.it to launch a warranty claim. We will instruct you on how to return the product for repair or replacement.

Keep a copy of your purchase receipt as proof of purchase.

Failure to provide proof of purchase may void the warranty. Any modifications of this device could void the warranty.

### Legal

This product is meant for use only in conjunction with the appropriate device. Please consult your device packaging to determine whether this product is compatible with your particular device. Manufacturer is not responsible for any damages to any device incurred through the use of this product. Manufacturer shall not in any way be liable to you or to any third party for any damages you or any third party may suffer as a result of use, intended or unintended, or misuse of this product in conjunction with any device or accessory other than the appropriate device for which this product is designed. Manufacturer will not be responsible for any damages you or any third party may suffer as a result of misuse of this product as outlined above. Purchaser agrees to defend, indemnify, and hold Manufacturer harmless for any claims or damages arising from unintended use or misuse, including use with an unintended device.

Woodie is trademark of Woodie Srl. iPhone is a trademark of Apple Inc. The 'Qi' symbol is a trademark of the Wireless Power Consortium.

### Compliance

Woodie Srl is authorized to apply the CE Mark on the Woodie Hub, hereby declaring conformity to the essential requirements and other provisions:

2014/35/EU known as "Low Voltage Directive"

2014/30/EU directive known as "Electromagnetic Compatibility"
FCC Rules and Regulations Part 15, Subpart B, Class B
2011/65/EC RoHs Directive
2012/19/EU "WEEE "Directive

2001/95/EC known as "the general product safety Directive"

Model no. WH01

#### Manufacturer name: Woodie Srl

Caution: To comply with the limits of the Class B digital device, pursuant to Part 15 of the FCC Rules, this device must be used with certified peripherals and shielded cables. All peripherals must be shielded and grounded. Operation with non-certified peripherals or non-shielded cables may result in interference to radio/reception.

Environmental protection: All of our products are marked with the WEEE symbol; this indicates that this product must NOT be disposed of with other waste. Please recycle where facilities exist. Check with your Local Authority, Woodie Srl or retailer/distributor for recycling advice.

X CEFE

To read the user manual online, visit woodie-milano.com.

Per leggere il libretto di istruzioni in italiano vai su woodie-milano.com.

Pour lire le mode d'emploi en français, visitez woodie-milano.com.

Para leer el manual de usuario en Castillano, visite woodie-milano.com.

Para ler o manual do usuário em Português, visite woodie-milano.com.

Um die Bedienungsanleitung in Deutsch zu lesen, besuch woodie-milano.com.

For at læse brugervejledningen på dansk, besøge woodie-milano.com.

Om de handleiding in het Nederlands te lezen, bezoek woodie-milano.com.

türk kullanıcı kılavuzunu okumak için, woodie-milano.com ziyaret edin.

Чтобы прочитать инструкцию на русском языке, посетите

woodie-milano.com 日本語でマニュアルを読むには、woodie-milano.com をご覧ください。

中文用户使用手册,请访问 woodie-milano.com

한국어에서 사용자 설명서를 읽으려면 woodie-milano.com 를 방문하십시오.

We would be glad to hear from you!