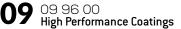
GHOSTSHIELD*



Sections

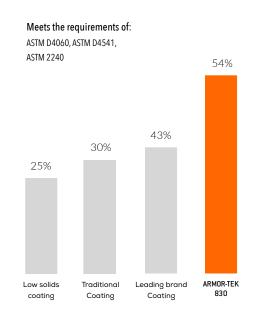


ARMOR-TEK **830**

POLYSILOXANE TOPCOAT

Solids Description 83% Armor-Tek 830 is a high performance, two-component, Appearance/Color high solids, low VOC polysiloxane floor coating that Available in clear provides superior resistance against abrasion, chemicals, Finish corrosion, UV exposure and High-Gloss weathering. Satin Best used as a topcoat in metallic floor systems. Coverage 300-500ft²/gallon.

ABRASION RESISTANCE



Percentage Improvement vs. Control

KreteTek Industries Inc. 66 River Road Hudson NH 03051

855-573-8383 //

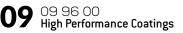
Technical Data Sheet

GHOSTSHIELD*



Technical Data Sheet

Sections



TECHNOLOGY // ADVANTAGES

ADVANTAGES

- **Composition** 83% solids nanotechnology driven highperformance topcoat
- Excellent abrasion resistance and chemical resistance
- Excellent gloss and UV stability
- Easy to Apply on warehouse floors and auto repair shops
- Best used as a topcoat with metallic additives
- Excellent acid and corrosion resistance

TYPICAL PROPERTIES

Appearance - Clear

Packaging - 1 gallon Kit

 $\boldsymbol{VOC's}$ - $<\!100~g/L$

Recommended Thickness - 2-5mils WFT

APPLICATIONS

- Interior
- Horizontal
- Garages
- Shop Floors
- Warehouses

SUBSTRATES

• Concrete

*For interior use only

GHOSTSHIELD[®]



Sections

09 96 00 High Performance Coatings

TESTING DATA

TECHNICAL SPECS	ดเ
Chemistry: Polysiloxane	Po
Color: Clear	Та
Finish: High-Gloss & Satin	Liç
Carrier: 83% Solids	Fu
Packaging: 1 Gallon Kit , 2 Component Kit	
Coverage: 300-500 sq. ft. per gallon at 3-5 mils wet film thickness.	
Application Method: Brush, roller or squeegee	
Application Temperature: 45°-95°F with relative humidity below 75% and at least 5° over the current dew point.	
Number of Coats: 1	
VOC Content: <100 g/L	
Film Thickness: 2 - 5 mils	
Adhesion: >400 psi	
Abrasion Resistance: 40 mg loss	
Hardness Shore D: 70	

Technical Data Sheet

CURE TIMES (75°F) 50% RH

Pot Life - 20-30 minutes

Tack Free (dry to touch): 3-5 hours

Light Foot Traffic: 12-16 hours

Full Cure (Heavy Traffic): 3-5 days

Test results are averages obtained in a controlled environment, material and curing conditions of 75°F and 50% relative humidity. Reasonable variations should be expected .

GHOSTSHIELD®



Technical Data Sheet

Sections

19 09 96 00 High Performance Coatings

APPLICATION

SURFACE PREP

Surface must be clean, dry, and completely free of loose particles, grease, oil, or any substance that would interfere with proper bond. Perform vapor testing to verify that the vapor pressure is below 3lb/ 24hr/1000 sq. ft. If moisture vapor transmission exceeds 3lbs, first use Vapor-Tek 440. When applying directly to concrete, we recommend either mechanical scarification or acid etching until a suitable profile is achieved (CSP Level 1 or 2). If acid is used to clean the concrete, neutralize the surface completely and rinse it with water prior to application. Concrete must be dry for at least 24-48 hours prior to application.

When applying on a newly coated epoxy, be sure to apply within the epoxy re-coat window to ensure proper adhesion to the epoxy coating. If applying top coat outside of the epoxy's recoat window the surface must be abraded by using an 80/100 grit sandpaper, diamond or Diamabrush. Be sure to sand the previous coating until no gloss is visible. Before applying the coating, be sure the sanded surface is clean, dry and free of contaminants such as dirt, dust, or other foreign materials.

APPLICATION EQUIPMENT

Best applied using a 3/8" nap shed-resistant roller. If using a squeegee, we recommend a flat/straight flexible rubber solvent resistant blade. A synthetic bristle brush may be appropriate for cutting in or small-scale applications. Mixing containers are also recommended.

MIXING

Combine two (2) Part A to one (1) Part B, by volume. Kits come prepackaged and should be used in their entirety and should not be broken down. Do not combine multiple kits when mixing. Once the material is opened, it cannot be re-sealed for later use. Mix Part A in original container by hand using stir stick for one (1) minute. DO NOT MIX AT HIGH SPEED. DO NOT DRILL MIX.

Add Part B into Part A and mix by hand using stir stick for three (3) minutes or until uniform. DO NOT MIX AT HIGH SPEED. DO NOT DRILL MIX. No induction time is required. Material is ready to use once combined. Do not combine more material than can be applied within a 10 - 15 minutes time frame.

APPLICATION

Using a brush, cut in any edges. Working directly out of 5 gallon mixing pail, dip and apply to the floor using a 3/8" nap roller. Apply in a smooth, even, uniform manner. To help prevent visual differences in application be sure to minimize the time between tieins. Use control joints or natural breaks as breaking points between mixes. Continue to blend overlaps and roller marks. Do not back roll coating if it begins to tack up. This could trap air into film or cause roller marks. Use a new mixing pail for each kit.

APPLICATION NOTES

- To help prevent visual differences between application be sure to minimize the time between tie-ins.
- Use control joints or natural breaks as breaking points between mixes.
- Apply at 300 to 500 sq ft. per gal kit for best results.
- Use a new mixing pail for each kit.

CLEAN UP

Clean brushes, rollers, tools and equipment with lacquer thinner or xylene, follow solvent manufactures safety instructions.

GHOSTSHIELD*



Technical Data Sheet

Sections

19 09 96 00 High Performance Coatings

APPLICATION

PRECAUTIONS/SAFETY

Refer to the SDS sheet before use. Safety precautions must be strictly followed during storage, handling, and use. Personal Protective Equipment (PPE) should be worn at all times. PPE will include (but is not limited to): Safety glasses with side shields and high-quality nitrile gloves.

MAINTENANCE

To maintain the appearance, it is imperative to have a routine maintenance program. Dirt and debris can quickly scratch and dull the surface. Sweep and mop/scrub floors regularly using soft bristles/ pads and a mild cleaner. Some cleaning products and equipment or improper use of these can damage a surface. Remove spills quickly to minimize damage and/or stains. For systems that support parked vehicles or other heavy items on rubber wheels, place a small piece of nonporous material, such as sheet metal or plexiglass between the tires and floor to prevent tire marks. Reapplication may be necessary in heavy traffic areas.

SHELF LIFE

Shelf life is 12 months when stored in factory-sealed containers indoors at 55°F to 95°F (13°C to 35°C) for Base and Activator. Keep containers tightly sealed. Do not freeze.

CONTACT

KreteTek Industries Inc. 66 River Road Hudson, NH 03051 www.Ghostshield.com

Customer Service and Technical Support 1-855-KreteTek (1-855-573-8383)

WARRANTY

KreteTek Industries Inc. warrants our products are manufactured to strict quality assurance specifications and that the information supplied by us is accurate to the best of our knowledge. Such information supplied about our products is not a representation or a warranty. It is supplied on the condition that you shall make your own tests to determine the suitability of our product for your particular purpose. Any use or application other than recommenced herein is the sole responsibility of the user. Listed physical properties are typical and should not be construed as specifications. No warranty is made, expressed or implied, regarding such other information, the data on which it is based or the results you will obtain from its use. We shall have no liability for incidental or consequential damages, direct or indirect. No representative is authorized to make any representation or warranty or assume any other liability on our behalf with any sale of our products.

Acceptance of delivery of our product means that you have accepted the terms of this warranty whether or not purchase orders or other documents state terms that vary from this warranty. No representative is authorized to make any representation or warranty or assume any other liability on our behalf with any sales of our products. Our products contain chemicals that may cause serious physical injury. Before using, read the Safety Data Sheet and follow the precautions to prevent bodily harm.

Purchaser must determine the suitability of the products for the intended use and assumes all risks and liabilities in connection therewith. This information and all further technical advise are based on KreteTek Industries Inc. present knowledge and experience. However, KreteTek Industries Inc. assumes no liability for providing such information and advice including the extent to which such information and advice may relate to existing third party intellectual property rights, especially patent rights, nor shall any legal relationship be created by or arise from the provision of such information and advice. KreteTek Industries Inc. reserves the right to make any changes according to technological progress or further developments. The Purchaser of the Product(s) must test the product(s) for suitability for the intended application and purpose before proceeding with a full application of the product(s). Performance of the product described herein should be verified by testing and carried out by qualified experts.

For professional use only. Last revised 5/23