

Thank you for your purchase!

Enjoy our 3D pen stencils. They are meant to serve as guide to make 3D pen creations more accurate and enjoyable. You can use them free hand,but they work best with our **3Dmate BASE Design Mat**


- **Free hand -** place the stencil on a flat surface and trace the printed lines with the 3D pen (you may cover the printout with parchment or tracing paper). Oncefilament cools,remove the pieces from the paper and fuse them together as instructed.
- **3Dmate BASE Design Mat** the easy way to improve the quality of your creations. Place the stencil under the mat, draw within the indicated grooves. Once the filament cools, bend the mat and remove the piece and fuse together with other parts as instructed. Enjoy your perfect 3D creations.

NOTE: These and additional stencils are available for download at: www.the3dmate.com/projects. Please enjoy.

3Dmate BASE can be purchased on Amazon. Search for keyword: **"3Dmate BASE 3D Pen Mat"** or use the QR code:

Choose 3Dmate BASE branded mat

to assure stencil compatibility.







Please leave us a review on Amazon. Your review helps other customers and is greatly appreciated.

Get all the filament colors needed to complete this creation and more! Buy Filamate 36 color PLA filament pack on Amazon at: www.bit.ly/filamate-stencils



You can find helpful YouTube video guide

showing how to complete this stencil here:

www.bit.ly/3dmate-yt-appliances









Kitchen

Video Tutorial Available at: www.bit.ly/3dmate-yt-appliances



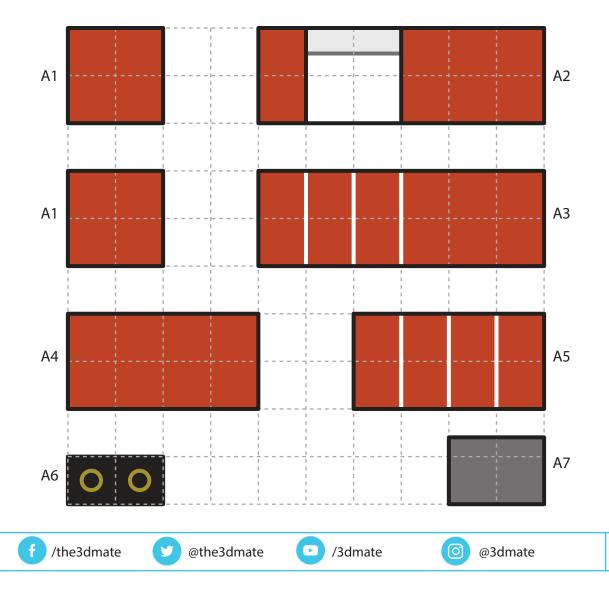
Lower Right Square







Coppe





Fridge

Video Tutorial Available at: www.bit.lv/3dmate-vt-appliances

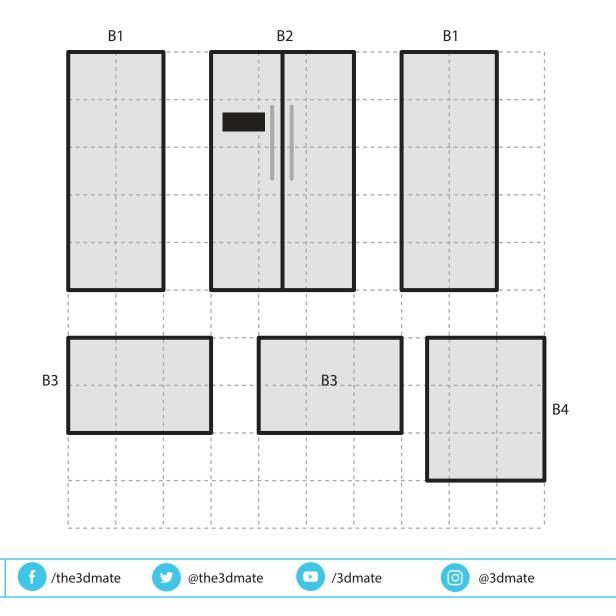


Lower Right Square



Recommended filament colors:








3Dmate BASE design mat is available on Amazon at: www.bit.ly/3dmate-base-stencil

Table

Video Tutorial Available at: www.bit.ly/3dmate-yt-appliances

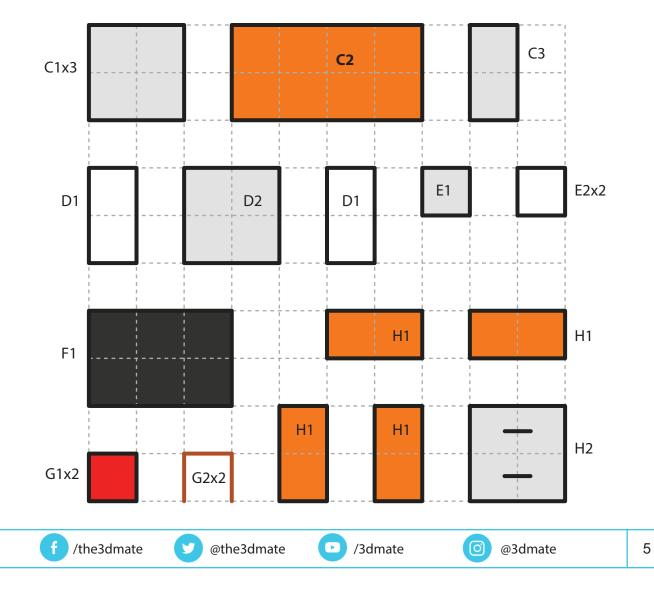


ower Right Square











Table

Video Tutorial Available at: www.bit.lv/3dmate-vt-appliances

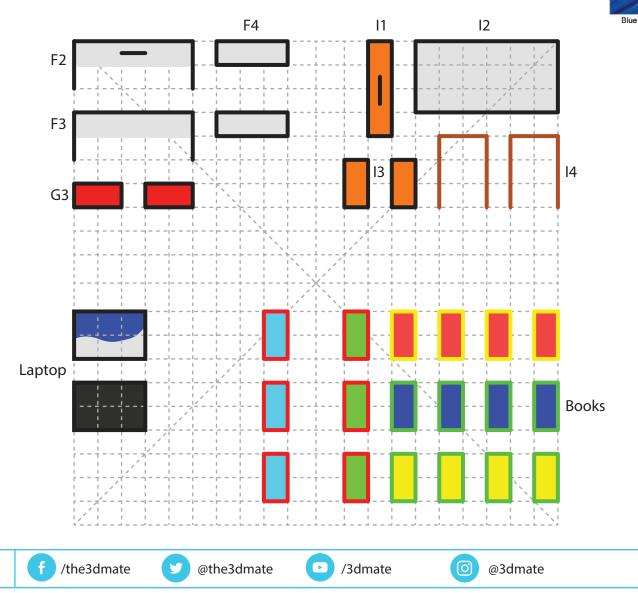


Lower Middle Square



Recommended filament colors:

Red Yellow Sky Blue Fluo-Green







Cooler & Bed

Video Tutorial Available at: www.bit.lv/3dmate-vt-applianc

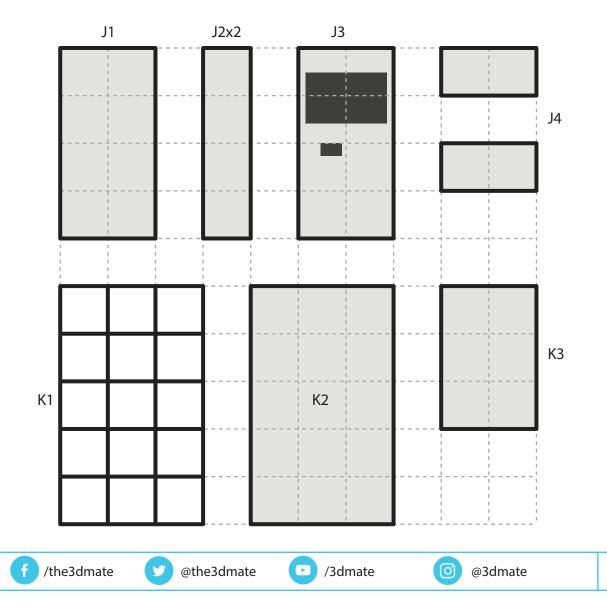


Lower Right Square











Book Stand

Video Tutorial Available at: www.bit.ly/3dmate-yt-appliances



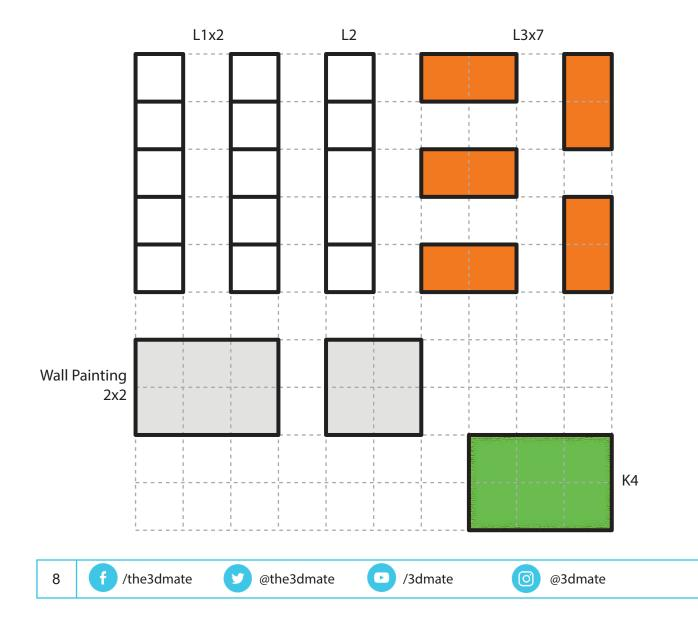
Lower Right Square







Orange







Sofa

Video Tutorial Available at:

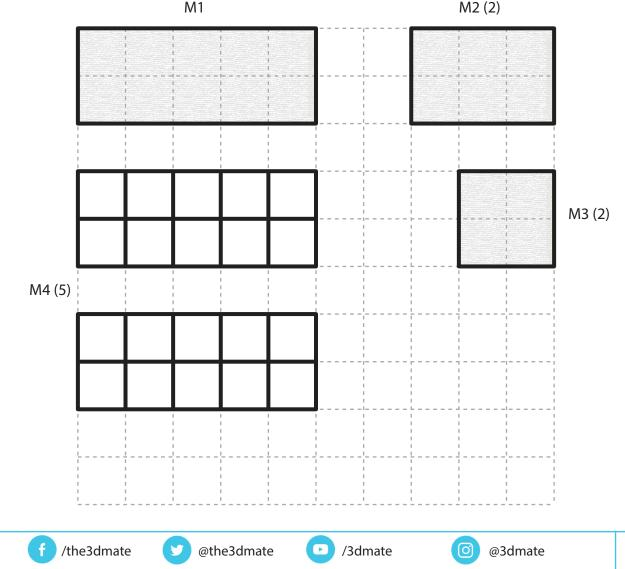


Lower Right Square











るいるい

Ν

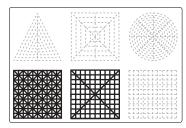
10

Sofa

Video Tutorial Available at: www.bit.lv/3dmate-vt-appliand



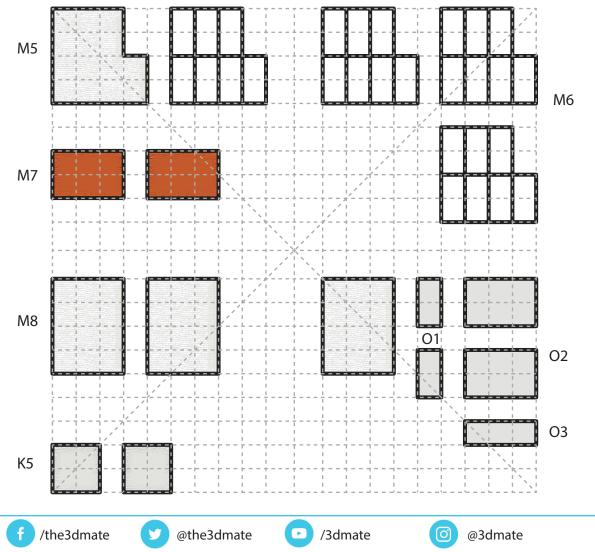
Lower Left Square Lower Middle Square



Recommended filament colors:







-*---*--*--*--*-

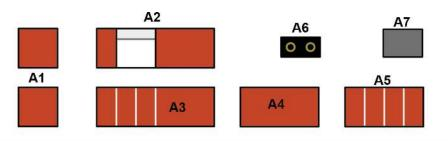
45.

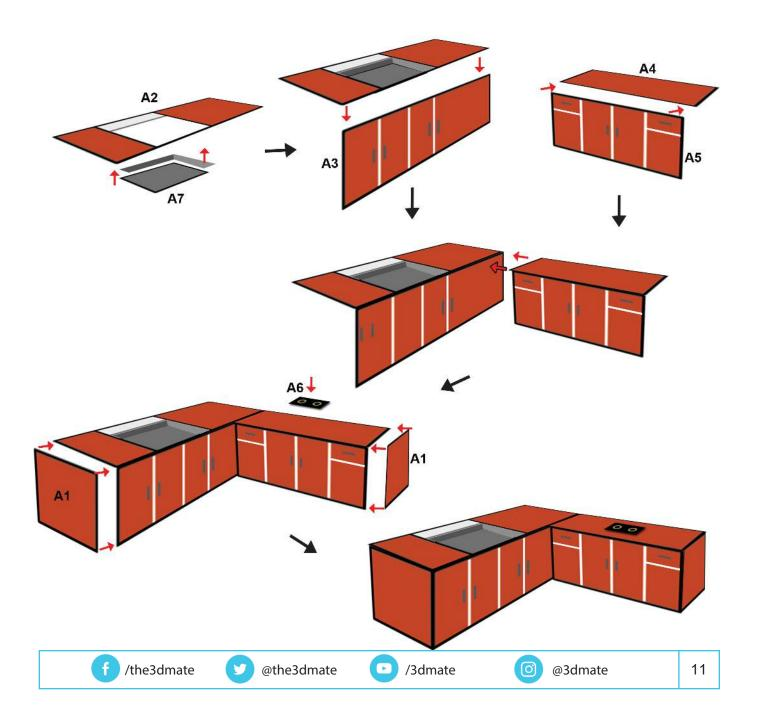


Kitchen

Video Tutorial Available at: www.bit.ly/3dmate-yt-appliances







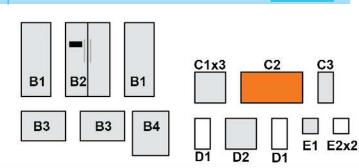


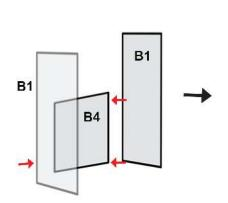
Table

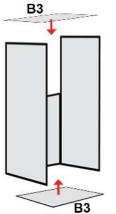


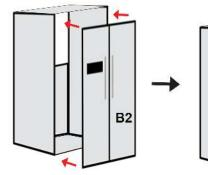
3Dmate BASE design mat is available on Amazon at: www.bit.ly/3dmate-base-stencil

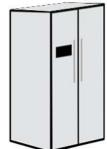




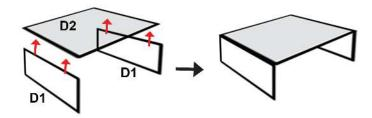




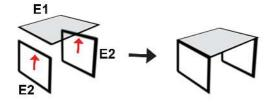




C2 T C1 C1 C1



y



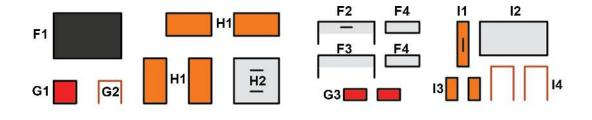
Þ /3dmate

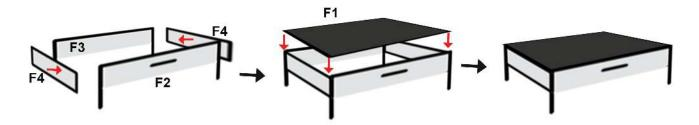


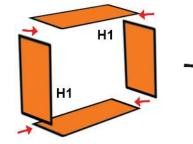


Table, Drawer & Chair

3Dmate BASE design mat is available on Amazon at: www.bit.ly/3dmate-base-stencil

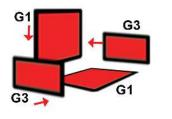


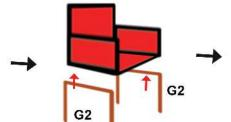




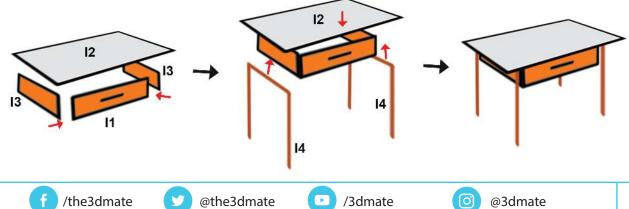












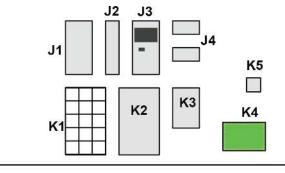


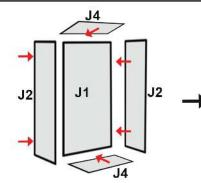
Cooler & Bed

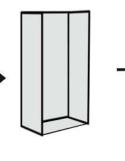
Video Tutorial Available at: www.bit.ly/3dmate-yt-appliances

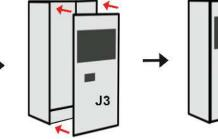







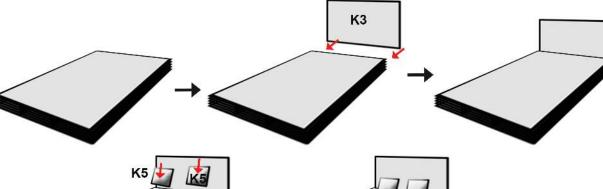












Þ

/3dmate

@3dmate



@the3dmate

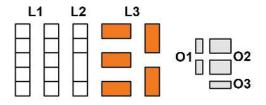
y

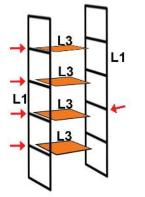


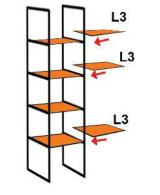
Book Stand

3Dmate BASE design mat is available on Amazon at: www.bit.ly/3dmate-base-stencil

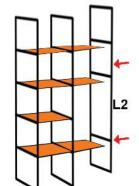




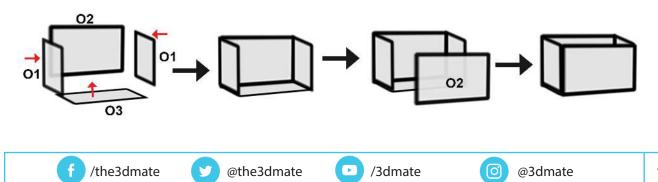













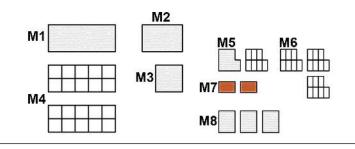


Sofa

Video Tutorial Available at: www.bit.ly/3dmate-yt-appliances

3Dmate BASE design mat is available on Amazon at: www.bit.ly/3dmate-base-stencil





⊡Ÿ

