## 4 FT FOLDING TABLE

## 6 FT FOLDING TABLE MODEL RTA-06FLT



### **Owner's Manual**

REV.EB-7367-0623

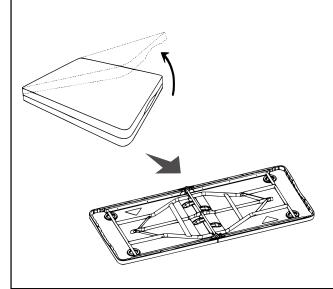


Thank you for purchasing our product

SEE OTHER SIDE FOR DIMENSIONS, WARNINGS AND CARE

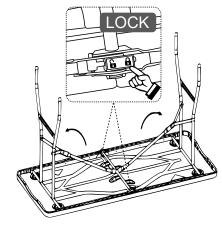
#### INSTRUCTIONS FOR SETTING UP AND FOLDING THE TABLE:

1. Open and unfold completely.

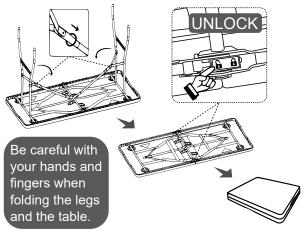


3. Flip the table upright and move the rings to the center of the Y-shaped supports to secure the legs.

2. **FIRST** press the switch in the middle to *LOCK*, **THEN** unfold the legs one at a time making sure the Y-shaped supports are fully stretched.



To store the table, **FIRST** flip it upside-down, **THEN** move the rings away from the center of the Y-shaped supports and fold the legs. **LASTLY**, press the switch to **UNLOCK** and fold the table ready for storage.



Customer Service: support@rtaproducts.com

## 4 FT FOLDING TABLE MODEL RTA-04FLT

# 6 FT FOLDING TABLE MODEL RTA-06FLT



### **Owner's Manual**

REV.EB-7367-0623



Thank you for purchasing our product

SEE OTHER SIDE FOR INSTRUCTIONS FOR FOLDING-UNFOLDING

