



HDMI ARC Audio Down-mixer

USER MANUAL

Follow us on Youtube



www.orei.com

Table of Contents

Introduction	04
Features	05
Package Contents	05
Specifications	06
Operation Controls and Functions	08
Application Example	10

Thank you for purchasing this product

Thank you for purchasing this product. For optimum performance and safety, please read these instructions carefully before connecting, operating or adjusting this product. Please keep this manual for future reference.

Surge protection device recommended

This product contains sensitive electrical components that may be damaged by electrical spikes, surges, electric shock, lightning strikes, etc. Use of surge protection systems is highly recommended in order to protect and extend the service life of your equipment.

Registration Page

Please Activate your warranty by registering our product through the link below - **www.orei.com/register**

Technical Support

Need Help?

Our experienced Technical Support Team is here for you to answer your questions, give technical advice or help trouble-shoot your project to get you installed on time and on budget. Call, email or chat with us now.

OREI Live Technical Support Hours

US team (US/Canada/Mexico): Monday-Friday, 9 a.m. - 6 p.m. Central Time Support Email - info@orei.com | Support Number - 877-290-5530

Or

Chat Live on www.orei.com

Send us an instant message now. Our Technical Support Team will respond momentarily. Available during live support hours. The DA26 HDMI ARC audio down-mixer can extract audio signal from ARC enabled HDTV to 2 channels analog stereo audio output, for audio receiver/amplifier/ headphone applications. It supports PCM 2.0/Dolby 5.1 /DTS 5.1 audio down-mixing. TV remote can control the volume via CEC function.





For DTS patents, see http://patents.dts. com. Manufactured under license from DTS Licensing Limited. DTS, the Symbol, DTS and the Symbol together, and Digital Surround are registered trademarks or trademarks of DTS, Inc. in the United States and/or other countries. © DTS, Inc. All Rights Reserved.

Dolby Audio

Manufactured under license from Dolby Laboratories. Dolby and the double-D symbol are trademarks of Dolby Laboratories.



- 1. HDMI 1.3 compliant
- Input: HDMI × 1; Output: 3.5mm L/R × 1, RCA × 2
- ARC Enabled: Extract audio signal from ARC (Audio Return Channel) enabled HDTV to analog stereo output, for audio receiver/amplifier/headphone applications
- Supports PCM 2.0, Dolby 5.1, DTS 5.1 audio down-mix to 2 channels stereo audio output
- 5. Supports CEC function (TV remote can control the volume)

Package Contents

1.	DA26 HDMI ARC Audio Down-mixer	1 pcs
2.	USB Cable (USB-A to Micro USB)	1 pcs
3.	User Manual	1 pcs

Specifications

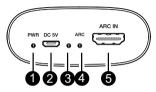
Technical			
HDMI Compliance	HDMI 1.3 or above		
Vmax	2Vrms		
SNR	> 90dB		
THD+N Ratio	> 0.1% (V_max) 0.001%~0.01% (V_best)		
Crosstalk	> 80dB		
Frequency Response	20Hz~20kHz±1dB		
HDMI Audio Formats	PCM 2.0, Dolby 5.1, DTS 5.1		
L/R Audio Formats	Analog Stereo 2CH		
ESD Protection	Human-body Model: ±8kV (Air-gap discharge), ±4kV (Contact discharge)		
Connection			
Inputs	1 × HDMI Type A [19-pin female] 1 × Micro USB		
Outputs	1 × L/R Audio Out [RCA] 1 × 3.5mm L/R		

Specifications

Mechanical			
Housing	Aluminium Enclosure		
Silkscreen Color	Silver		
Dimensions	70mm (W) × 65mm (D) × 27mm (H)		
Weight	80g		
Power Supply	USB 5V/500mA		
Power Consumption	0.86W (Max)		
Operation Temperature	32~104°F/0~40°C		
Storage Temperature	-4~140°F/-20~60°C		
Relative Humidity	20~90% RH (non-condensing)		

Operation Controls and Functions

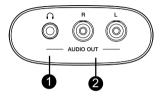
Left Panel



No.	Name	Function Description
1.	Power LED	When the device is powered on, red LED will be on.
2.	DC 5V	DV 5V input port for power supply.
3.	Audio Decoding LED	Red illuminating: PCM decoding or No signal. Red blinking: Dolby decoding. Green blinking: DTS decoding.
4.	ARC LED	On: ARC IN port is connected to active signal. Off: No signal.
5.	ARC IN	HDMI port. Connects to TV with ARC function.

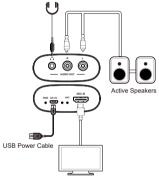
Operation Controls and Functions

Rear Panel



No.	Name	Function Description
1.	Stereo AUDIO OUT	3.5mm stereo audio output port. Connects to a headphone or amplifier.
	RCA AUDIO OUT	RCA audio output port. Connects to an amplifier or speaker.

Application Example



TV with ARC function



HDMI ARC Audio Down-mixer

www.orei.com

© 2023