For Non-Health Hazard Applications

Job Name	Contractor
Job Location	Approval
Engineer	Contractor's P.O. No.
Approval	Representative

LEAD FREE Series 860U

Reduced Pressure Zone Assemblies with Union End Ball Valves

Size: 1/2" - 2" (15 - 50mm)**

The FEBCO Series 860U Reduced Pressure Zone Assemblies are designed for and suitable for use in health hazard applications. Series 860U are designed to protect drinking water supplies from dangerous cross-connections in accordance with national plumbing codes and water authority requirements for non-potable service applications such as irrigation, fireline, or industrial processing.

End Connections - NPT ANSI / ASME B1.20.1

Pressure - Temperature

Maximum Working Pressure: 175psi (12.1 bar) Hydrostatic Test Press: 350psi (24.1 bar)

Temperature Range: 32°F to 140°F (0°C to 60°C)

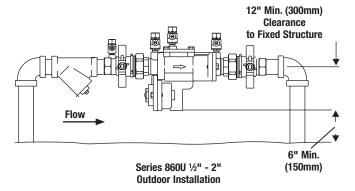
Approvals - Standards

- ANSI/AWWA Conformance (C511)
- Approved by the Foundation for Cross-Connection Control and Hydraulic Research at the University of Southern California.





Typical Installation

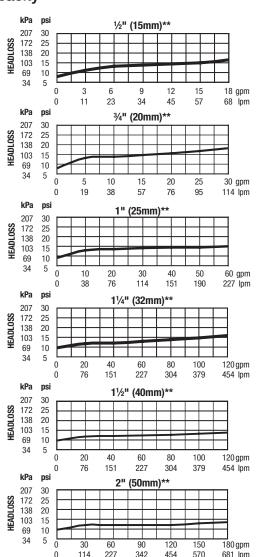


^{**}Metric Dimensions are nominal pipe diameter. This product is produced with NPT threaded end connections.



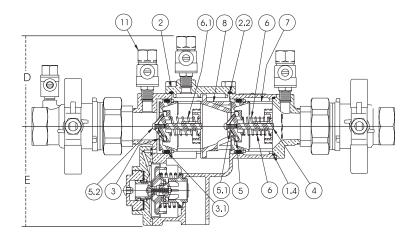
Series 860U

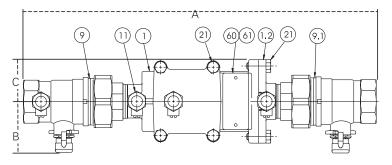
Capacity



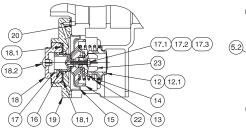


Series 860U / Size: 1/2" - 2" (15 - 50mm)**

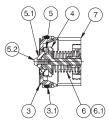




Relief Valve Assembly



Check Assembly



Dimensions and Weights

Size: 1/2" - 2" (15 - 50mm)**

SIZE (DN) DIMENSIONS WEIGH									GHT				
		l l	A	E	3	(2	[)		E		
in.	mm	in.	mm	in.	mm	in.	mm	in.	mm	in.	mm	lbs.	kgs.
1/2	15	11¾	299	11/2	38	1½	38	31//8	79	3½	89	6.0	2.7
3/4	20	121/2	318	11/2	38	1½	38	31//8	79	3½	89	6.9	3.1
1	25	145//8	372	17//8	48	15/8	41	3%	86	35/8	92	9.3	4.2
11/4	32	181/4	464	3	76	2½	64	41/4	108	5%	143	19.3	8.8
1½	40	187/8	479	3	76	2½	64	41/4	108	5%	143	22.4	10.2
2	50	201/2	521	31/2	89	2½	64	41/4	108	5%	143	26.9	12.2

^{**}Metric Dimensions are nominal pipe diameter. This product is produced with NPT threaded end connections.



A WATTS Brand

ITEM	DESCRIPTION	MATERIALS
1	Body	Bronze
1.2	Tailpiece	Bronze
1.4	O-Ring	Silicone
2	Cover	Bronze
2.2	O-Ring	Silicone
3	Seat	Noryl®
3.1	O-Ring	Silicone
4	Poppet	Noryl [®]
5	Seat Disc	Silicone Rubber
5.1	Disc Retainer	Noryl [®]
5.2	Rnd HD Screw	Phillips, 18-8 SS
6	Spring	SS
6.1	Spring	SS
7	Guide	Noryl®
8	Retainer Spacer	Noryl [®]
9	Union End Ball Valve	Bronze
9.1	Union End Ball Valve	Bronze
11	Test Cock	Bronze
12	Seat Ring-RV	Noryl®
12.1	Gasket Ring-RV	Silicone Rubber
13	Spring-RV	SS
14	Seat Disc-RV	Silicone Rubber/SS
15	Diaphragm-RV	Rubber/Fabric
16	Outer Diaphragm-RV	Rubber/Fabric
17	Small Piston-RV	Noryl [®]
17.1	Rnd HD Screw	Phillips, 18-8 SS
17.2	Washer	18-8 SS
17.3	Hex Nut	18-8 SS
18	Cylinder-RV	Brass
18.1	Slip Ring-Cylinder	Acetal
18.2	Slide (Plug)	Nylon
19	Cover-RV	Bronze
20	O-Ring	Silicone
21	Hex HD Capscrew	18-8 SS
22	Large Piston-RV	Noryl®
23	Guide-RV	Noryl [®]
60	Identification Plate	Brass
61	Drive Screw Stick	SS

A WARNING

It is illegal to use this product in any plumbing system providing water for human consumption, such as drinking or dishwashing, in the United States. Before installing standard material product, consult your local water authority, building and plumbing codes.

NOTICE

The gap drain is not designed to catch the maximum discharge possible from the relief valve. The installation of FEBCO air gap with the drain line terminating above a floor drain will handle any normal discharge or nuisance spitting through the relief valve. However, floor drain size may need to be designed to prevent water damage caused by a catastrophic failure condition. Do not reduce the size of the drain line from the air gap fitting.

NOTICE

Inquire with governing authorities for local installation requirements

USA: Tel: (800) 767-1234 • Fax: (800) 788-4491 • FEBCOonline.com
Canada: Tel: (905) 332-4090 • Fax: (905) 332-7068 • FEBCOonline.ca
Latin America: (52) 81-1001-8600 • Fax: (52) 81-8000-7091 • FEBCOonline.com