

Model 975XL

Reduced Pressure Principle Assembly

Application

Designed for installation on water lines to protect against both backsiphonage and backpressure of contaminated water into the potable water supply. Assembly shall provide protection where a potential health hazard exists.

Standards Compliance

- ASSE® Listed 1013
- IAPMO® Listed
- UL® Classified (less shut-off valves or with OS&Y valves
- C-UL® Classified
- CSA® Certified B64.4
- AWWA compliant C511
- Approved by the Foundation for Cross Connection Control and Hydraulic Research at the University of Southern California
- NYC MEA 425-89-M VOL 3

Materials

Main valve body
Access covers
Cast Bronze ASTM B 584
Cast Bronze ASTM B 584
Cast Bronze ASTM B 584
Fasteners
Stainless Steel, 300 Series
Silicone (FDA Approved)
Buna Nitrile (FDA Approved)

Polymers Noryl™, NSF Listed Springs Stainless Steel, 300 series

Features

Sizes: 3/4", 1", 1-1/4", 1-1/2", 2"

Maximum working water pressure175 PSIMaximum working water temperature180°FHydrostatic test pressure350 PSIEnd connections ThreadedANSI B1.20.1

Relief Valve discharge port:

3/4" - 1" - 0.63 sq. in. 1 1/4" - 2" - 1.19 sq. in.



Options

(Suffixes can be combined)

 with full port QT ball valves (standard)
L - less ball valves, male pipe thread
U - with union ball valves
MS - with integral relief valve monitor switch

S - with bronze "Y" type strainer

-	_		
	BMS	-	with battery operated monitor switch
	FDC	-	with fire hydrant connection; 2" only
	FT	-	with integral male 45° flare SAE test fitting

TCU - with test cocks up

V - with union swivel elbows (3/4" & 1") SE - with street elbows (3/4" & 1")

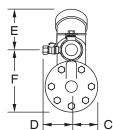
Accessories

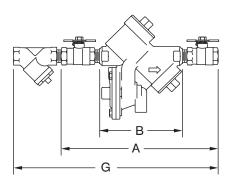
Air gap (Model AG)

☐ Repair kits

☐ Thermal expansion tank (Mdl. XT)☐ Soft seated check valve (Model 40XL)☐ Shock arrester (Model 1250XL)

☐ QT-SET Quick Test Fitting Set☐ Ball valve handle locks





Dimensions & Weights (do not include pkg.)

	. = .	DIMENSIONS (approximate)															
975 SIZ	XL	A		В		С		Г)	E		F		G		1	I BALL VES
in.	mm	in.	mm	in.	mm	in.	mm	in.	mm	in.	mm	in.	mm	in.	mm	lbs.	kg
3/4	20	12	305	7 3/4	197	2 1/8	54	3	76	3 1/2	89	5	127	16 1/8	410	12	5.5
1	25	13	330	7 3/4	197	2 1/8	54	3	76	3 1/2	89	5	127	17 3/8	441	14	6.4
1 1/4	32	17	432	10 15/16	278	2 3/4	70	3 1/2	89	5	127	6 3/4	171	22 9/16	573	28	12.7
1 1/2	40	17 3/8	441	10 15/16	278	2 3/4	70	3 1/2	89	5	127	6 3/4	171	24 1/16	611	28	12.7
2	50	18 1/2	470	10 15/16	278	2 3/4	70	3 1/2	89	5	127	6 3/4	171	26 1/2	673	34	15.4

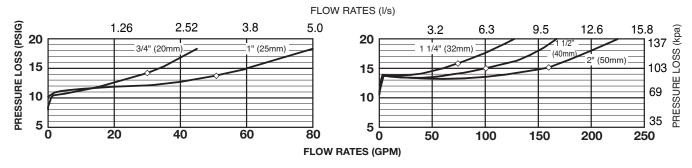
Zurn Industries, LLC | Wilkins

1747 Commerce Way, Paso Robles, CA U.S.A. 93446 Ph. 855-663-9876, Fax 805-238-5766 In Canada | **Zurn Industries Limited**

3544 Nashua Drive, Mississauga, Ontario L4V 1L2 Ph. 905-405-8272, Fax 905-405-1292

Rev. C Date: 6/14 Document No. BF-975XL Product No. Model 975XL

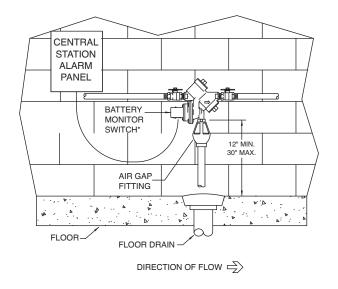
MODEL 975XL 3/4", 1", 1 1/4", 1 1/2" & 2" (STANDARD & METRIC)

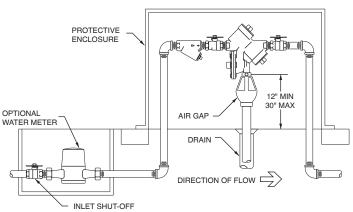


Typical Installation

Local codes shall govern installation requirements. To be installed in accordance with the manufacturers' instructions and the latest edition of the Uniform Plumbing Code. Unless otherwise specified, the assembly shall be mounted at a minimum of 12" (305mm) and a maximum of 30" (762mm) above adequate drains with sufficient side clearance for testing and maintenance. The installation shall be made so that no part of the unit can be submerged.

Capacity thru Schedule 40 Pipe									
Pipe size	5 ft/sec	7.5 ft/sec	10 ft/sec	15 ft/sec					
1/8"	1	1	2	3					
1/4"	2	2	3	5					
3/8"	3	4	6	9					
1/2"	5	7	9	14					
3/4"	8	12	17	25					
1"	13	20	27	40					
1 1/4"	23	35	47	70					
1 1/2"	32	48	63	95					
2"	52	78	105	167					





INDOOR INSTALLATION

(Shown w/optional BMS)

OUTDOOR INSTALLATION

Specifications

The Reduced Pressure Principle Backflow Preventer shall be shall be ASSE® Listed 1013, rated to 180°F, and supplied with full port ball valves. The main body and access covers shall be bronze (ASTM B 584), the seat ring and all internal polymers shall be NSF® Listed Noryl™ and the seat disc elastomers shall be silicone. The first and second checks shall be accessible for maintenance without removing the relief valve or the entire device from the line. If installed indoors, the installation shall be supplied with an air gap adapter and integral monitor switch. The Reduced Pressure Principle Backflow Preventer shall be a ZURN WILKINS Model 975XL.