


# Bronco Gama XG-704 USER MANUAL

Fits Bronco 2021- Current Patent Number: USD877037S1

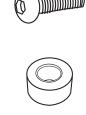


• 2 Gama Bags w/ Quick Release Mounts



• 4 Spacers





## SCAN FOR INSTRUCTIONAL VIDEO:



Scan the QR code with your smartphone and it will take you to the link below:

https://qrgo.page.link/yYQYH

## **INSTALLATION TIME & SKILL LEVEL:**

15-20 minutes, Skill Level 01

#### WARNING!

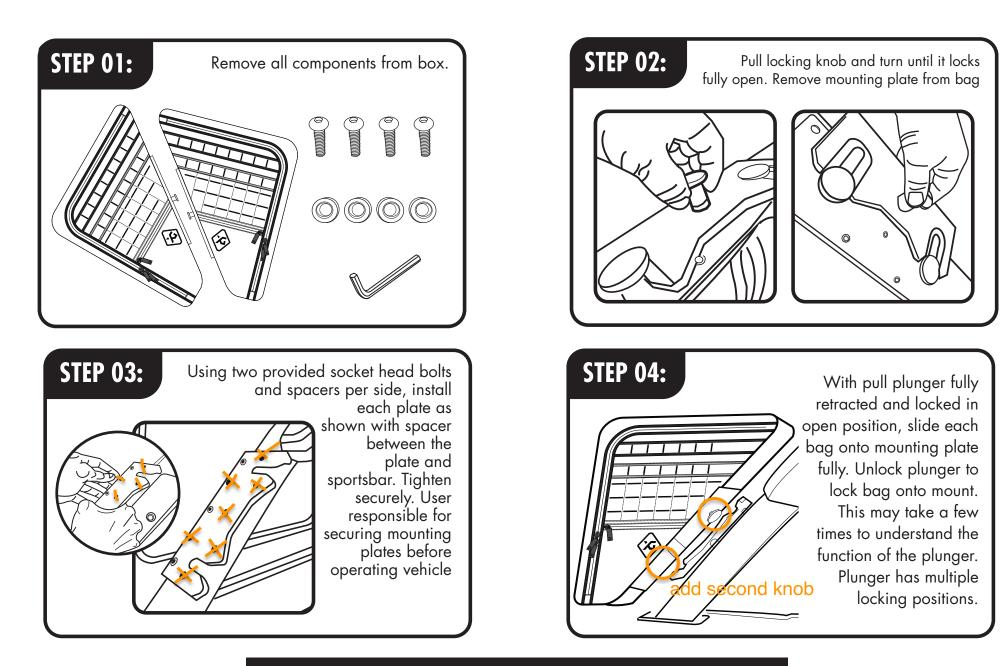
Be sure all hardware is secured according to instructions. Attachment hardware can loosen over time. Check before each use, and tighten if necessary.

Do not exceed the maximum load specified for each cargo bag, accessory or the maximum load recommended by the vehicle manufacturer.

Do not load more than 8lbs of cargo in each bag.

#### MAINTENANCE

The cargo storage components should be carefully cleaned and maintained. Use only a solution of water and soap without any alcohol, bleach or ammonium additives. Periodically inspect cargo storage components for damage. Replace lost, damaged or worn parts. Use only original spare parts obtained from a stocking specialist, dealer or manufacturer. Any changes made to the cargo storage system and components as well as the use of spare parts or accessories other than those supplied by the manufacturer will lead to the lapsing of the manufacturer's warranty and liability for any material damage or accidents. You should observe these instructions to the letter and only use the original parts supplied.



Note: Be sure plunger is fully retracted into open position for installation and removal as damage may occur to coated surfaces.



Technical Support No. 1-833-575-8885 www.xgcargo.com

### Bronco Gama XG-704 USER MANUAL Fits Bronco 2021- Current