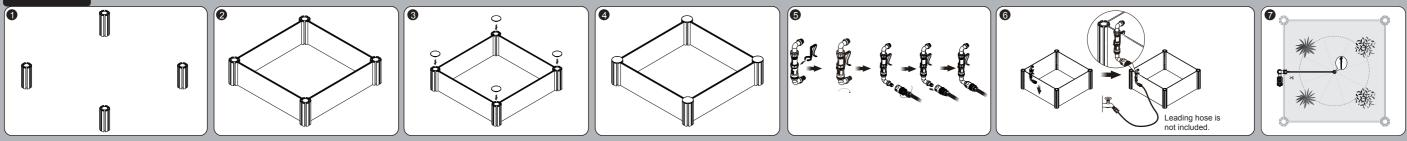
INSTALLATION MANUAL Raised Garden Bed Kit(1004-1U/2U/3U/4U)

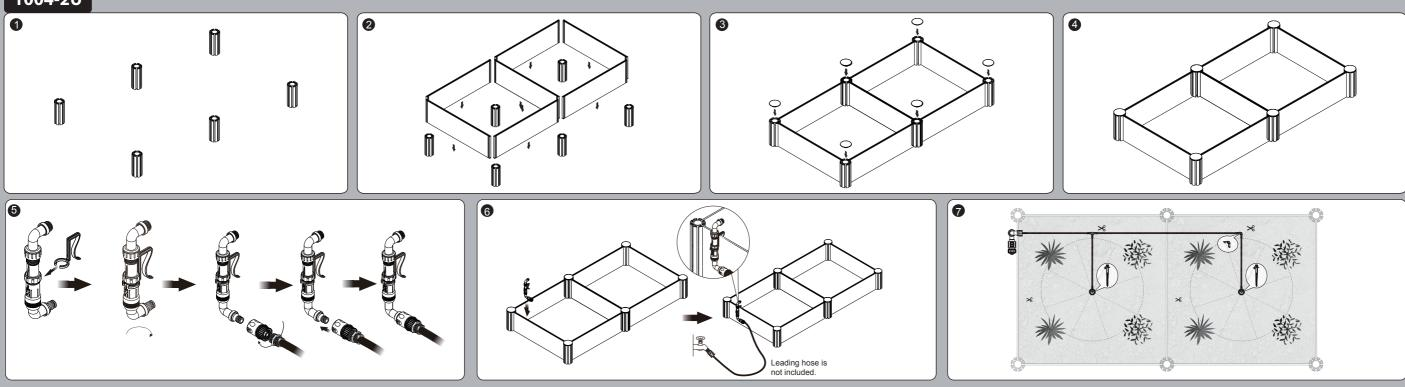
Components Lists

Part No.	Discription	Qty			
		1004-1U	1004-2U	1004-3U	1004-4U
GB-02-01	Pillar and pillar end cap set- H: 6 inch(15.24cm)	4 Sets	6 Sets	8 Sets	12 Sets
GB-02-02	Side panel, dimensions WxH: 20.2 x 6 inches (51.5 x 15.24 cm)	4 PCS	7 PCS	10 PCS	14 PCS
GB-02-03	Hang n' hook	1 PC	1 PC	1 PC	1 PC
5614	1/4 inch (4mm) micro poly tubing	1.96 ft. (0.6m)	3.93 ft. (1.2m)	5.9 ft. (1.8m)	7.87 ft. (2.4 m)
1286	1/2"F-1/4 inch (13mmF x4 mm) drip faucet adaptor	1 PC	1 PC	1 PC	1 PC
0273	1/4 inch (4mm) tee	/	1 PC	2 PCS	3 PCS
0272	1/4 inch (4mm) elbow	/	/	1 PC	/
0274	1/4 inch (4mm) Cross	/	/	/	1 PC
0322-360J	360J Twista spray on 160 spike	1 PC	2 PCS	3 PCS	4 PCS
4017	Female connector with shut-off	1 PC	1 PC	1 PC	1 PC
0301-3	Inlet connection kit (pressure regulator and filter included)	1 PC	1 PC	1 PC	1 PC

1004-1U



1004-2U



Contact Watex Customer Support

f



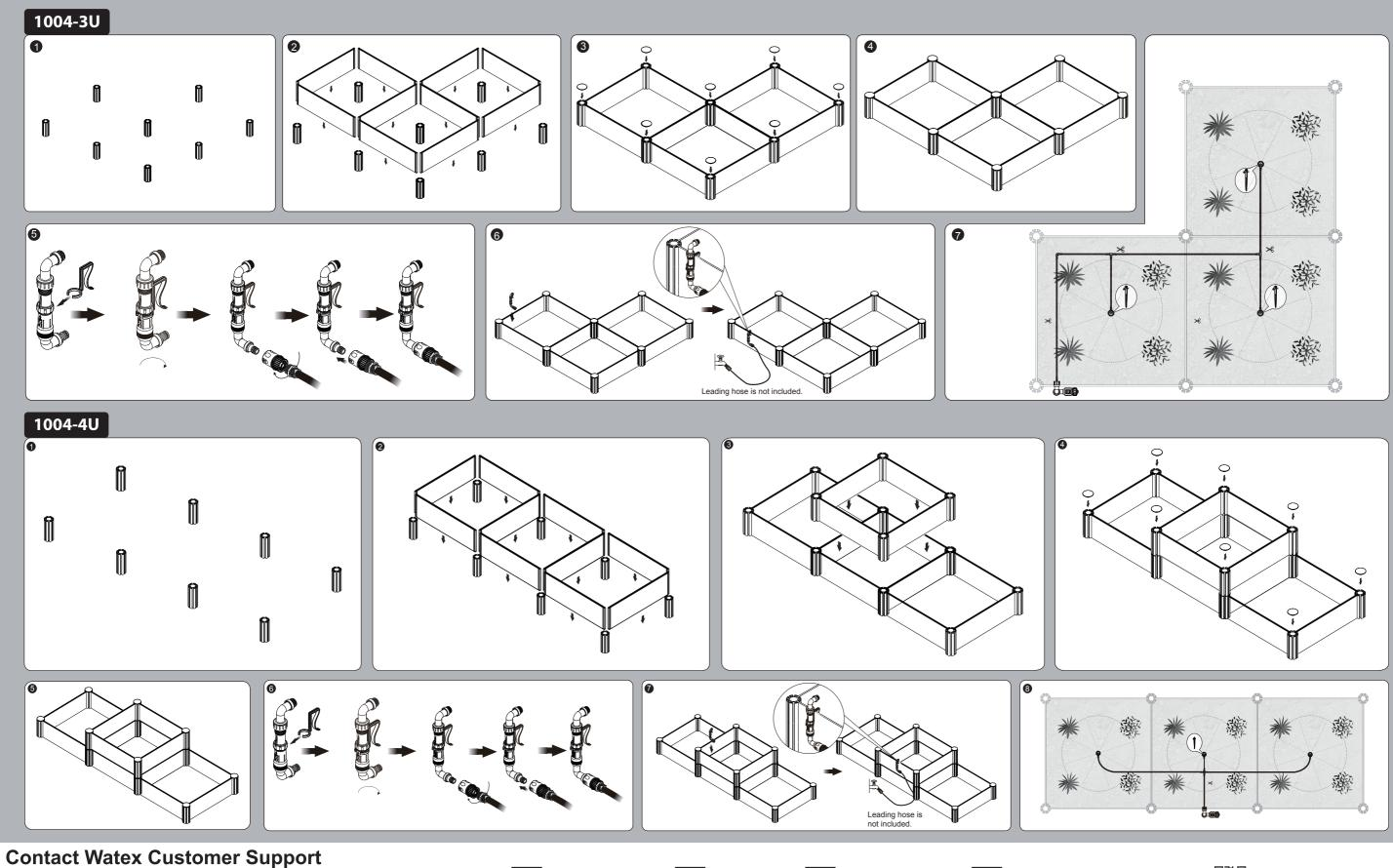
0







INSTALLATION MANUAL Raised Garden Bed Kit(1004-1U/2U/3U/4U)



f

watexgreenliving

(949)382-7788 customer-support@watexgreenliving.com



(O)

watex.greenliving

watexliving

Y

