

EILUSSO

MANUFACTURER OF THE REPORT OF

CONTENTS

)3	OUR	STORY
04		BUILT-IN FREESTANDING COOKERS
12	COOI 13 14	KTOPS INDUCTION CERAMIC
18	STEA	M OVENS
	20 21	BUILT-IN COMBI FREESTANDING COMBI BUILT-IN STEAM FREESTANDING STEAM
23		OWAVE OVENS
24	RAN (25 26 28	GEHOODS CONCEALED TELESCOPIC CANOPY
32	32	WASHERS FREESTANDING FULLY INTEGRATED



EXPERIENCE THE DI LUSSO DIFFERENCE!

Di Lusso presents to you a collection of opulent appliances that will turn your passion for cooking into reality.

Di Lusso Appliances showcases the latest in kitchen technology as well as style. Our niche collection combines premium quality with intuitive features to bring inspiration to your kitchen and cooking.

OUR STORY

Translated from Italian, meaning "Of Luxury", Di Lusso Appliances offer European style with value added features and designs.

With the customer at the forefront of everything we create, our collection includes built-in ovens, freestanding cookers, designer steam ovens, electric and gas cooktops, stainless steel dishwashers and rangehoods – everything a serious home cook could desire.

Di Lusso is a brand of Shinda Australia, who are renowned for reliability and superior customer service in the Australian market.

Shinda has been committed to providing Australians with innovative and quality products for the kitchen and bathroom since 1995.

This commitment is founded on strong relationships with manufacturers, stringent quality control and a dedicated Australian customer support team.

FINGERPRINT RESISTANT STAINLESS STEEL*

Keeps your oven exterior shiny and free of marks. Any stains can be removed with an easy wipe.



TRIPLE GLAZED DOORS

Triple glazed doors are an added safety feature as 3 layers of glass leaves the oven door cool to touch.

Di Lusso, giving you peace of mind when you have small children who are interested in "What's cooking?"



TRUE FAN FORCE

All Di Lusso ovens have a true fan force function even our most basic model. Fan force functionality, unlike fan assisted, has a circular heating element at the back of the oven, where the fan circulates heat evenly inside the cooking chamber, cooking your food evenly.



TELESCOPIC RAILS*

Telescopic rails allow the oven rack to extend right out, making it easier for you to baste your food, check on the cooking progress and remove the baking tray. Most **Di Lusso** ovens include two wire racks and a baking tray, giving you flexibility to cook on all different levels.

OVENS

Fan force baking

Triple glazed door

Telescopic rails

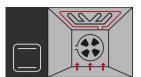
experience the Difference

O V E N F U N C T I O N S



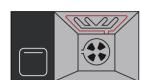
Defrost

The fan operates without the heating elements. Can be used to defrost frozen food. The required time for defrosting depends on the type and quantity of food, and the room temperature. Always check food packaging for instructions. (All models)



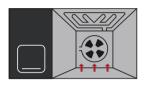
Conventional

The traditional way of cooking, using the bottom and top outer heating elements to provide heat from above and below. It is ideal for pastries and for slow cooking at a low temperature. Best positions are shelf levels 2 and 3



Top Heat

Top outer heating element radiates heat down directly to your food, giving your food a golden brown finish. Also suitable for gentle cooking and reheating meals.



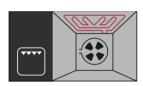
Bottom Heat

Operates the bottom heating element, for more focused heat and control. Use this function to achieve crispy bases in pies and pizzas. Also suitable for slow cooking or reheating meals.



Half Grill

The inner top heating element operates. Provides direct heat to the top surface of the food. It is suitable for small portions of foods, e.g. toast. Keep oven door closed when in use.



Full Grill

Both outer and inner part of the top heating element operates. It is more suitable for grilling larger portions of foods than the half grill function, e.g. sausages, steaks, fish. Keep oven door closed when in use.



Half Grill + Fan

With fan assisted, the inner top heating element is able to give a very generous coverage of the grill tray from rear to front. Suitable for cooking small portions of food.



Full Grill + Fan

Both inner and outer part of the top heating element operates with fan assistance. The fan disperses the radiant heat from the elements. Suitable for browning food, whilst keeping it moist. The door must be closed whilst grilling.



Bottom Heating + Fan

Bottom heating element operates with fan assistance. It is perfect for dishes with a pastry base and filling, such as custard tarts. It is also suitable for heating precooked foods, or to sterilize preserving jars.



Top + Bottom Heating Element + Fan

Provides even heating with the top and bottom element and the fan operating simultaneously. Food will be browned on top and heated from the bottom.



Fan Forced

The circular heating element and the fan comes into operation. Heat is distributed evenly to all levels. Several dishes can be cooked on different shelves. Fan forced mode is ideal for baking, cooking large serves of food and cooking different dishes together. (All Di Lusso models)

BUILT-IN OVENS

ELECTRIC OVEN - 600MM 5 FUNCTION

0V605D



		CMACAAA
FINISH	Exterior	Black glass with stainless steel trim Triple glazed cool touch door
	Interior	High grade easy clean enamel
DIMENSIONS	595(W) x 596(H) x 546	5mm(D)
CAPACITY	82L	
POWER SOURCE	Electricity 10amp plug	in
FUNCTIONS	₩ ® ™₩	
STD ACCESSORIES	1 x wire rack 1 x baking tray 1 x grill insert	
SHELVES	5 levels	
FEATURES	5 functions including for Modern slim display pa 120min mechanical tim Oven ventilation system Triple glazed cool touch Removable oven door f	nnel ner n n oven door
WARRANTY	3 years	

ELECTRIC OVEN - 600MM 5 FUNCTION

0V605DA



		OV605DMB
FINISH	Exterior	Black glass Triple glazed cool touch door
	Interior	High grade easy clean enamel
DIMENSIONS	595(W) x 596(H) x 546mm(D)	
CAPACITY	82L	
POWER SOURCE	Electricity 10amp plug	in
FUNCTIONS	**************************************	
STD ACCESSORIES	1 x wire rack 1 x baking tray 1 x grill insert	
SHELVES	5 levels	
FEATURES	5 functions including for Modern slim display po 120min mechanical tin Oven ventilation system Triple glazed cool touck Removable oven door	inel ner n n oven door
WARRANTY	3 years	

BUILT-IN OVENS

ELECTRIC OVEN - 600MM 9 FUNCTION OV609DDS



FINISH	Exterior	Black glass with stainless steel trim Triple glazed cool touch door	
	Interior	High grade easy clean enamel	
DIMENSIONS	595(W) x 596(H) x 546mm(D)		
CAPACITY	82L		
POWER SOURCE	Electricity 15amp plug in		
FUNCTIONS	₩ ₩		
STD ACCESSORIES	2 x wire racks 1 x baking tray 1 x grill insert 2 x telescopic rails (full length)		
SHELVES	5 levels		
FEATURES	9 functions including fan forced 2 pairs of fully extendable telescopic rails Modern slim display panel Digital clock Programmable digital timer Oven ventilation system Triple glazed cool touch oven door Removable oven door for easy cleaning		
WARRANTY	3 years		

OV609DDB

ELECTRIC OVEN - 600MM 9 FUNCTION



FINISH	Exterior	Black glass Triple glazed cool touch door	
	Interior	High grade easy clean enamel	
DIMENSIONS	595(W) x 596(H) x 546mm(D)		
CAPACITY	82L		
POWER SOURCE	Electricity 15amp plug in		
FUNCTIONS	♥ **		
STD ACCESSORIES	2 x wire racks 1 x baking tray 1 x grill insert 2 x telescopic rails (full length)		
SHELVES	5 levels		
FEATURES	9 functions including fan forced 2 pairs of fully extendable telescopic rails Modern slim display panel Digital clock Programmable digital timer Oven ventilation system Triple glazed cool touch oven door Removable oven door for easy cleaning		
WARRANTY	3 years		

BUILT-IN OVENS

ELECTRIC OVEN - 600MM SIDE OPENING 9 FUNCTION





/ TORCHOR		01000303	
FINISH	Exterior	Fingerprint resistant stainless steel Triple glazed cool touch door	
	Interior	High grade easy clean enamel	
DIMENSIONS	595(W) x 596(H) x 546	6mm(D)	
CAPACITY	73L		
POWER SOURCE	Electricity 15amp plug	in	
FUNCTIONS		~~~****	
STD ACCESSORIES	1 x wire rack 1 x baking tray 1 x grill insert		
SHELVES	5 levels		
FEATURES	Side opening door (car 9 functions including for Ergonomic easy turn kn Digital clock Fingerprint resistant sto Removable cool touch	nobs uinless steel	
WARRANTY	3 years		

ELECTRIC OVEN - 900MM SS 9 FUNCTION

00000



		07908D2F
FINISH	Exterior	Fingerprint resistant stainless steel Triple glazed cool touch door
	Interior	High grade easy clean enamel
DIMENSIONS	895(W) x 475(H) x 56	8mm(D)
CAPACITY	100L	
POWER SOURCE	Electricity 15amp plug	in
FUNCTIONS		
STD ACCESSORIES	1 x telescopic rail 1 x telescopic rack 1 x baking tray 1 x grill insert 1 x tray handle 1 x multiple skewer rot	isserie
SHELVES	4 levels	
FEATURES	9 functions including for Rotisserie 1 set of telescopic rack Programmable digital Digital clock Digital thermostat Removable cool touch	c and rails timer (up to 23hrs 59mins)
WARRANTY	3 years	

BUILT-IN OVENS

ELECTRIC OVEN - 900MM BLACK GLASS 12 FUNCTION OV911TBL



FINISH	Exterior	Black glass Triple glazed cool touch door	
	Interior	High grade easy clean enamel	
DIMENSIONS	895(W) x 475(H) x 568mm(D)		
CAPACITY	100L		
POWER SOURCE	Electricity 15amp plug	in	
FUNCTIONS	5 [] [] [] [] [] [] [] [] [] [
STD ACCESSORIES	1 x telescopic rail 1 x telescopic rack 1 x baking tray 1 x grill insert 1 x tray handle 1 x multiple skewer rotisserie		
SHELVES	4 levels		
FEATURES	12 function oven with rotisserie Full digital touch controls 1 set of telescopic rack and rails Programmable digital timer (up to 23hrs 59mins) Digital thermostat Removable cool touch triple glazed door		
WARRANTY	3 years		

Italian Sabaf burners

Flame failure devices

FREESTANDING COOKERS

FREESTANDING DUAL FUEL COOKER - 600MM FS607G4DS

HOB

4 burner gas cooktop



	1105	Cast iron trivets	Under knob ignition	
		BURNERS	MJ/HR	
		Wok Medium x 2 Auxiliary	12.5 6.7 4.0	
		58L, 8 function oven		
			<u>*</u>	
	OVEN	High grade easy clean enamel LED programmable timer Triple glazed removable cool touch door Cavity cooling system		
	DIMENSIONS	603(W) x 600 (D) x 900 (H)		
	POWER SOURCE	Cooktop - Natural gas/LPG Oven - Electric		
	STD ACCESSORIES	2 x wire racks 1 x baking tray 1 x grill insert	1 x rack tong Pull out storage drawer LPG converter	
	OPTIONS	Stainless steel kickboard		
	SHELVES	4 positions		
	WARRANTY	3 years		

FREESTANDING COOKERS

FREESTANDING DUAL FUEL COOKER - 900MM DESIGNER

FS909G5CSD



НОВ	5 burner gas cooktop with central wok burner Cast iron trivets Triple ring wok burner	Italian Sabaf burners Flame Failure Device on all burners Under knob ignition
	BURNERS	MJ/HR
	Wok Large Medium x 2 Auxiliary	12.5 11.5 6.7 4.0
OVEN	98L, 10 function oven ()	High grade easy clean enamel LED programmable timer Triple glazed removable cool touch door Cavity cooling system
DIMENSIONS	903(W) x 605 (D) x 948 (H)	
POWER SOURCE	Cooktop - Natural gas/LPG Oven - Electric	
STD ACCESSORIES	4 telescopic rails 2 x telescopic rack 1 x telescopic baking tray	1 x grill insert 2 x rack tong Push in pop out storage drawer
OPTIONS	LPG converter	
SHELVES	4 positions	
WARRANTY	3 years	

FREESTANDING DUAL FUEL COOKER - 900MM PRESTIGE

WARRANTY

3 years

FS909G5SSD



НОВ	5 burner gas cooktop with side wok burner Cast iron trivets Triple ring wok burner	Italian Sabaf burners Flame Failure Device on all burners Stainless steel coloured knobs Under knob ignition
	BURNERS	MJ/HR
	Wok Large Medium x 2 Auxiliary	12.5 11.5 6.7 4.0
	98L, 10 function oven	

OVEN	High grade easy clean enamel LED programmable timer Triple glazed removable cool touc Cavity cooling system	ch door
DIMENSIONS	903(W) x 605 (D) x 948 (H)	
POWER SOURCE	Cooktop - Natural gas/LPG	Oven - Electric
STD ACCESSORIES	4 telescopic rails 2 x telescopic rack 1 x telescopic baking tray	1 x grill insert 2 x rack tong Push in pop out storage drawer
OPTIONS	LPG converter	
SHELVES	4 positions	

COOKTOPS

Induction

Ceramic

Gas

designed with you in mind

INDUCTION COOKTOP - 600MM FLEXI ZONE



L		עאטפטטאו
	FINISH	EuroKera bevelled edged black glass
	DIMENSIONS	590(W) x 520mm(D)
	POWER SOURCE	30amp hard wired
	ZONES	1 x 2000/3000W booster 1 x 1500/2000W booster 1 x 2000/2600W booster 1 x 1500/2000W booster Flexi - 3000/3600W booster
	CONTROLS	Sensor touch Slider controls 9 variable heating levels
	FEATURES	Flexi Zone Power booster function Auto off timer Pause function Cookware detection Residual heat Indicators Overheating protection Child lock Bevelled edged EuroKera glass for a flush finish
	WARRANTY	3 years

INDUCTION COOKTOP - 900MM FLEXI ZONE





	1670 1011
FINISH	EuroKera bevelled edged black glass
DIMENSIONS	900(W) x 520mm(D)
POWER SOURCE	32amp hard wired
ZONES	1 x 2300 / 3000W booster 2 x 1500 / 2000W booster 2 x 2000 / 2600W booster Flexi - 3000 / 3600W booster
CONTROLS	Sensor touch Slider controls 9 variable heating levels
FEATURES	5 zones + Flexi Zone Power booster function on all zones Auto off timer Pause function Cookware detection Residual heat Indicators Overheating protection Child lock Bevelled edged EuroKera glass for a flush finish
WARRANTY	3 years

12 1:

C O O K T O P S

CERAMIC COOKTOP - 300MM TOUCH CONTROL

CC302GC



FINISH	Black glass
DIMENSIONS	288(W) x 520mm(D)
POWER SOURCE	16amp hard wired
ZONES	1 x 1800 watt 1 x 1200 watt
CONTROLS	Touch control
FEATURES	9 variable heating levels Individual timer Pause function Residual heat indicator Child lock Overheat protection
WARRANTY	3 years

CERAMIC COOKTOP - 600MM KNOB CONTROL

CC604MK



FINISH	Schott black glass
DIMENSIONS	590(W) x 520mm(D)
POWER SOURCE	30amp hard wired
ZONES	2 x 1200watt 2 x 1800watt
CONTROLS	Knob Control 12 variable heating levels
FEATURES	Power indicator Residual heat Indicators Overheating protection
WARRANTY	3 years



C O O K T O P S

CERAMIC COOKTOP - 600MM TOUCH CONTROL

CC604MBT



FINISH	Schott bevelled edged black glass
DIMENSIONS	590(W) x 520mm(D)
POWER SOURCE	30amp hard wired
ZONES	2 x 1200watt 2 x 1800watt
CONTROLS	Sensor touch
FEATURES	Auto off timer Residual heat Indicators Overheating protection Child lock Bevelled edged Schott glass for a flush finish
WARRANTY	3 years

CERAMIC COOKTOP - 900MM TOUCH CONTROL

CC905MBT



FINISH	Schott bevelled edged black glass
DIMENSIONS	900(W) x 520mm(D)
POWER SOURCE	35amp hard wired
ZONES	2 x 1200watt 1 x 1800watt 1 x 1100/2000 watt expandable zone 1 x 1000/2200 watt expandable zone
CONTROLS	Sensor touch 9 variable heating levels
FEATURES	Auto off timer Residual heat Indicators Overheating protection Child lock Bevelled edged Schott glass for a flush finish
WARRANTY	3 years

C O O K T O P S

C O O K T O P S

GAS COOKTOP - 600MM SS ENAMEL TRIVETS


GC604MSFE



FINISH	Stainless steel	
DIMENSIONS	590(W) x 500mm(D)	
POWER SOURCE	Natural Gas / LPG	
TRIVETS	Black enameled steel	
BURNERS	Triple ring wok burner Semi-rapid burner (2) Auxiliary burner	13.5MJ/h 6.3MJ/h 4.3MJ/h
CONTROLS	Side controls	
FEATURES	Flame failure devices Italian SABAF burners Wok trivet	Automatic under knob ignition All trivets, burner caps and knobs are removable and dishwasher safe LPG converter included
OPTIONS	Cast iron trivets	
WARRANTY	3 years	

GAS COOKTOP - 600MM SS CAST IRON TRIVETS

GC604MSFC



-	- 6
	J. 6

LINIOL	Stainless steel	
DIMENSIONS	590(W) x 500mm(D)	
POWER SOURCE	Natural Gas / LPG	
TRIVETS	Cast iron trivets	
BURNERS	Triple ring wok burner Semi-rapid burner (2) Auxiliary burner	13.5MJ/h 6.3MJ/h 4.3MJ/h
CONTROLS	Side controls	
FEATURES	Flame failure devices Italian SABAF burners Cast iron trivets Wok trivet	Automatic under knob ignition All trivets, burner caps and knobs are removable and dishwasher safe LPG converter included
WARRANTY	3 years	

GAS COOKTOP - 600MM BLACK GLASS

GC604MBFC



FINISH	Black glass	
DIMENSIONS	600(W) x 510mm(D)	
POWER SOURCE	Natural Gas / LPG	
TRIVETS	Cast iron trivets	
BURNERS	Triple ring wok burner Semi-rapid burner (2) Auxiliary burner	13.5MJ/h 6.3MJ/h 4.3MJ/h
CONTROLS	Side controls	
FEATURES	Flame failure devices Italian SABAF burners Cast iron trivets Wok trivet	Automatic under knob ignition All trivets, burner caps and knobs are removable and dishwasher safe LPG converter included
WARRANTY	3 years	

GAS COOKTOP - 900MM STAINLESS STEEL

GC905MSFC



FINISH	Stainless steel	
DIMENSIONS	860(W) x 510mm(D)	
POWER SOURCE	Natural Gas / LPG	
TRIVETS	Cast iron trivets	
BURNERS	Triple ring wok burner Rapid burner Semi-rapid burner (2) Auxiliary burner	13.5MJ/h 10.8MJ/h 6.3MJ/h 4.3MJ/h
CONTROLS	Front knob controls	
FEATURES	Flame failure devices Italian SABAF burners Side triple ring wok burner Wok trivet included Cast iron trivets	Automatic under knob ignition All trivets, burner caps and knobs are removable and dishwasher safe LPG converter included
WARRANTY	3 years	

GAS COOKTOP - 900MM BLACK GLASS

GC905MBFCC



FINISH	Black glass	
DIMENSIONS	900(W) x 510mm(D)	
POWER SOURCE	Natural Gas / LPG	
TRIVETS	Cast iron trivets	
BURNERS	Triple ring wok burner Rapid burner Semi-rapid burner (2) Auxiliary burner	13.5MJ/h 10.8MJ/h 6.3MJ/h 4.3MJ/h
CONTROLS	Front knob controls	
FEATURES	Flame failure devices Italian SABAF burners Side triple ring wok burner Wok trivet included Cast iron trivets	Automatic under knob ignition All trivets, burner caps and knobs are removable and dishwasher safe LPG converter included
WARRANTY	3 years	'



STEAM OVENS

a Different way to cook

Steam offers a healthier way of cooking. Nutrients are not lost, food is moist and the steam oven is ideal for those who prefer not to use a microwave.

Di Lusso combi ovens and steam ovens have one of the largest capacities in the market. You can cook on several levels at a time and our combi ovens give you the benefits of steaming and baking in the one oven.

The advantage of steam cooking is that food smells are not transferred, so you can steam fish, vegetables and rice together without it all smelling like fish. A three course meal can be cooked together.

Our water reservoir is built into the steam oven, giving you a larger cooking chamber. The reservoir is easily topped up via the patented push and pop out spout. The reservoir can be easily topped up during cooking, a warning bell will ring advising you to top up with water. This can be all done without interruption to the cooking process.

All Di Lusso steam ovens come with a stainless steel rack and a perforated and solid steaming tray, giving you options to cook on all levels.

There are both built-in and table top models available.

STEAM OVENS

BUILT-IN COMBI STEAM OVEN - SS





FINISH	Exterior	Finger print resistant stainless steel
	Interior	Full stainless steel Triple Glazed Door
DIMENSIONS	597(W) x 454(H) x 480	Omm(D)
CAPACITY	45L	
POWER SOURCE	15amp plug in	
STD ACCESSORIES	1 x stainless steel rack 1 x stainless steel perfo 1 x stainless steel solid 1 x water pitcher	
LEVELS	3 levels	
FEATURES	Steam, Fan Forced, Top element Baking and Grill functions Programmable steam combi functions Digital touch LCD controls Water reservoir can be topped up during use Soft opening water filling mechanism Warning alarm when reservoir is full or near empty Auto shut off when oven door is opened Child lock	
WARRANTY	3 years	

BUILT-IN COMBI STEAM OVEN - BLACK GLASS

CSO45BBI



FINISH	Exterior	Black glass
	Interior	Full stainless steel Triple Glazed Door
DIMENSIONS	597(W) x 454(H) x 480	Omm(D)
CAPACITY	45L	
POWER SOURCE	15amp plug in	
STD ACCESSORIES	1 x stainless steel rack 1 x stainless steel perforated tray 1 x stainless steel solid tray 1 x water pitcher	
LEVELS	3 levels	
FEATURES	Steam, Fan Forced, Top element Baking and Grill functions Programmable steam combi functions Digital touch LCD controls Water reservoir can be topped up during use Soft opening water filling mechanism Warning alarm when reservoir is full or near empty Auto shut off when oven door is opened Child lock	
WARRANTY	3 years	

18

S T E A M O V E N S

FREESTANDING COMBI STEAM OVEN



FINISH	Exterior options	Silver and Black Black Red
	Interior	Full stainless steel Triple Glazed Door
DIMENSIONS	490(W) x 415(H) x 380	Omm(D)
CAPACITY	28L	
POWER SOURCE	Electricity 10amp plug in	
STD ACCESSORIES	1 x stainless steel perforated tray 1 x stainless steel solid tray 1 x element guard 1 x water pitcher	
LEVELS	3 levels	
FEATURES	Steam, High Temperature Steam, Steam Assist, Convention and Grill functions Programmable steam combi functions Table top design Digital touch LCD controls Top opening water reservoir Water reservoir can be refilled during use Warning alarm when reservoir is full or near empty Auto shut off when oven door is opened Child lock	
WARRANTY	3 years	







CSO28SBFS - SILVER

CSO28ABFS - BLACK

CSO28RBFS - RED

S T E A M O V E N S

BUILT-IN STEAM OVEN - STAINLESS STEEL





FINISH	Exterior	Finger print resistant stainless steel
	Interior	Full stainless steel
DIMENSIONS	597(W) x 395(H) x 460mm(D)	
CAPACITY	33L	
POWER SOURCE	Electricity 10amp plug	in
STD ACCESSORIES	1 x stainless steel rack 1 x stainless steel perforated tray 1 x stainless steel solid tray 1 x water pitcher 3 levels	
LEVELS		
FEATURES	Warning alarm when reservoir is full or near empty Water reservoir drains effortlessly with a touch of a button Auto shut off when oven door is opened	
WARRANTY		

BUILT-IN STEAM OVEN - BLACK GLASS

SO60BBBI



	FINISH	Exterior	Full black glass
		Interior	Full stainless steel
	DIMENSIONS	597(W) x 395(H) x 460mm(D)	
	CAPACITY	33L	
POWER SOURCE		Electricity 10amp plug in	
	STD ACCESSORIES	1 x stainless steel rack 1 x stainless steel perforated tray 1 x stainless steel solid tray 1 x water pitcher	
	LEVELS	3 levels	
	FEATURES	Extra large oven capacity Digital touch LED controls Water reservoir can be topped up during use Patented built-in water reservoir and filling mechanism Warning alarm when reservoir is full or near empty Water reservoir drains effortlessly with a touch of a button Over heating protection system Auto shut off when oven door is opened	
	WARRANTY	3 years	

S T E A M O V E N S

MICROWAVE OVENS

COMBINATION MICROWAVE OVEN

MLUSSO

FREESTANDING STEAM OVEN - BLACK GLASS SO633BBFS



		30000013
FINISH	Exterior	Full black glass
	Interior	Full stainless steel
DIMENSIONS	539(W) x 393(H) x 459mm(D)	
CAPACITY	33L	
POWER SOURCE	Electricity 10amp plug	in
STD ACCESSORIES	1 x stainless steel racks 1 x stainless steel perforated tray 1 x stainless steel solid tray 1 x water pitcher	
LEVELS	3 levels	
FEATURES	Tabletop plug in design - able to fit into most microwave cabinets Extra large oven capacity Digital touch LED controls Water reservoir can be topped up during use Patented built-in water reservoir and filling mechanism Warning alarm when reservoir is full or near empty Water reservoir drains automatically via flip out spout Over heating protection system Auto shut off when oven door is opened	
WARRANTY	3 years	

	FINISH	Black glass
	DIMENSIONS	595 x 388 x 475mm
8888	CAPACITY	25L
= 0 = 0	POWER SOURCE	Electricity 10amp plug in
	CONTROLS	Touch controls
ELUSSO ELUSSO	FUNCTIONS	Fan Forced Baking 900W Microwave Grill Defrost Combination cooking
	FEATURES	Built-in design Programmable multistage cooking 10 Preset menu options Auto weight defrost Stainless steel cooking chamber Glass turn-table Metal grill rack Digital clock and timer Child Lock
	WARRANTY	3 years

FREESTANDING STEAM OVEN - WHITE GLASS SO633WWFS



FINISH	Exterior	Full white glass
	Interior	Full stainless steel
DIMENSIONS	539(W) x 393(H) x 459mm(D)	
CAPACITY	33L	
POWER SOURCE	Electricity 10amp plug	in
STD ACCESSORIES	1 x stainless steel racks 1 x stainless steel perforated tray 1 x stainless steel solid tray 1 x water pitcher	
LEVELS	3 levels	
	Tabletop plug in design - able to fit into most microwave cabinets Extra large oven capacity Digital touch LED controls Water reservoir can be topped up during use Patented built-in water reservoir and filling mechanism Warning alarm when reservoir is full or near empty Water reservoir drains automatically via flip out spout Over heating protection system Auto shut off when oven door is opened	
FEATURES	Patented built-in water re Warning alarm when re Water reservoir drains a Over heating protection	eservoir and filling mechanism eservoir is full or near empty utomatically via flip out spout n system

FINISH Stainless steel DIMENSIONS 595(W) x 388(H) x 440mm(D) CAPACITY 28L POWER SOURCE Electricity 10amp plug in CONTROLS Digital and knob control

MCO25FTB

MOV28S2M

CONCEALED RANGEHOOD - 520MM

CE5281



	CLJZUMI
FINISH	Stainless steel
DIMENSIONS	520 x 284mm
POWER SOURCE	10amp
INSTALLATION	Undermount
DUCTING	Ducted or recirculating
FLUE Ø	150mm
CAPACITY	800m3/hr
MOTOR	290 watt motor
noise rating	< 69db
SPEEDS	3 speed mechanical controls
FILTER	1 x Aluminium filter, removable and washable
ILLUMINATION	2 x 1.5W LED bulbs
OPTIONS	Charcoal filters
WARRANTY	3 years

RANGEHOODS

Concealed

Telescopic

Canopy

CONCEALED RANGEHOOD - 700MM

CF798MI



		CE728MP
FINISH	Stainless steel	
DIMENSIONS	700 x 284mm	
POWER SOURCE	10amp	
INSTALLATION	Undermount	
DUCTING	Ducted or recirculating	
FLUE Ø	150mm	
CAPACITY	800m3/hr	
MOTOR	290 watt motor	
NOISE RATING	< 69db	
SPEEDS	3 speed mechanical controls	
FILTER	1 x Aluminium filter, removable and washable	
ILLUMINATION	2 x 1.5W LED bulbs	
OPTIONS	Charcoal filters	
WARRANTY	3 years	

experience the Difference

RANGEHOODS

CONCEALED RANGEHOOD - 900MM CE928MP



FINISH	Stainless steel
DIMENSIONS	900 x 284mm
POWER SOURCE	10amp
INSTALLATION	Undermount
DUCTING	Ducted or recirculating
FLUE Ø	150mm
CAPACITY	800m3/hr
MOTOR	290 watt motor
NOISE RATING	< 69db
SPEEDS	3 speed mechanical controls
FILTER	2 x Aluminium filter, removable and washable
ILLUMINATION	2 x 1.5W LED bulbs
OPTIONS	Charcoal filters
WARRANTY	3 years

TELESCOPIC RANGEHOOD - 600MM TH602MSL



	THOUZIMSE
FINISH	Stainless steel
DIMENSIONS	595(W) x 305mm(D) (441mm fully extended)
	43mm fascia
POWER SOURCE	10amp
INSTALLATION	Built-in, integrated fascia
DUCTING	Ducted only
FLUE Ø	120mm
CAPACITY	220m3/hr
MOTOR	125W single motor
NOISE RATING	< 65db
SPEEDS	2 speed mechanical controls
FILTER	2 x Aluminium filters, removable and washable
ILLUMINATION	2 X LED lights
WARRANTY	3 years

TELESCOPIC RANGEHOOD - 600MM



	TH604MSL
FINISH	Stainless steel
DIMENSIONS	595(W) x 300mm(D) (434mm fully extended)
	80mm fascia (recirculating mode) 43mm fascia (ducted mode)
POWER SOURCE	10amp
INSTALLATION	Built-in, integrated fascia
DUCTING	Ducted or Recirculating
FLUE Ø	120mm
CAPACITY	400m3/hr
MOTOR	100W twin motors
NOISE RATING	< 71db
SPEEDS	2 speed mechanical controls
FILTER	2 x Aluminium filters, removable and washable
ILLUMINATION	2 X LED lights
OPTIONS	Charcoal filters
WARRANTY	3 years

TELESCOPIC RANGEHOOD - 900MM





	1H933D2L
FINISH	Stainless steel fascia
DIMENSIONS	898 x 297mm (467mm fully extended)
	72mm fascia
POWER SOURCE	10amp
INSTALLATION	Built-in, integrated fascia
DUCTING	Ducted or Recirculating
FLUE Ø	122mm
CAPACITY	330m3/hr
MOTOR	130W twin motors
NOISE RATING	< 67db
SPEEDS	2 speed mechanical controls
FILTER	2 x Aluminium filters, removable and washable
ILLUMINATION	2 x LED lights
OPTIONS	Charcoal filters
WARRANTY	3 years

RANGEHOODS

SS CANOPY RANGEHOOD - 600MM CH606SS



FINISH	Stainless steel
DIMENSIONS	600 x 472mm
POWER SOURCE	10amp
INSTALLATION	Wall mounted
DUCTING	Ducted or recirculating
FLUE Ø	150mm
MAX HEIGHT	1200mm including body
CAPACITY	600m3/hr
MOTOR	210W motor with stainless steel chassis
NOISE RATING	< 69db
SPEEDS	3 speed soft touch controls
FILTER	2 x Aluminium filters, removable and washable
ILLUMINATION	2 x LED lights
OPTIONS	Charcoal filters
WARRANTY	3 years

CH906SS SS CANOPY RANGEHOOD - 900MM



	FINISH	Stainless steel
	DIMENSIONS	900 x 472mm
	POWER SOURCE	10amp
	INSTALLATION	Wall mounted
	DUCTING	Ducted or recirculating
	FLUE Ø	150mm
	MAX HEIGHT	1200mm including body
	CAPACITY	600m3/hr
	MOTOR	210W motor with stainless steel chassis
	noise rating	< 69db
	SPEEDS	3 speed soft touch controls
	FILTER	3 x Aluminium filters, removable and washable
	ILLUMINATION	2 x LED lights
	OPTIONS	Charcoal filters
	WARRANTY	3 years

GLASS CANOPY RANGEHOOD - 600MM





FINISH	Stainless steel	
DIMENSIONS	600(W) x 460mm(D)	
POWER SOURCE	10amp	
INSTALLATION	Wall mounted	
DUCTING	Ducted or recirculating	
FLUE Ø	150mm	
MAX HEIGHT	980mm including body	
CAPACITY	750m³/hr	
MOTOR	260W motor with stainless steel chassis	
NOISE RATING	<59db	
SPEEDS	3 speed soft touch controls	
FILTER	2 x Aluminium filters, removable and washable	
ILLUMINATION	2 x LED lights	
OPTIONS	Charcoal filters Interchangeable motor options	
WARRANTY	3 years	

GLASS CANOPY RANGEHOOD - 900MM



	C1170/033	
FINISH	Stainless steel	
DIMENSIONS	900(W) x 460mm(D)	
POWER SOURCE	10amp	
INSTALLATION	Wall mounted	
DUCTING	Ducted or recirculating	
FLUE Ø	150mm	
MAX HEIGHT	980mm including body	
CAPACITY	750m³/hr	
MOTOR	260W motor with stainless steel chassis	
NOISE RATING	<59db	
SPEEDS	3 speed soft touch controls	
FILTER	2 x Aluminium filters, removable and washable	
ILLUMINATION	2 x LED lights	
OPTIONS	Charcoal filters Interchangeable motor options	
WARRANTY	3 years	

SERIES Selected Di Lusso rangehoods can be installed with an offboard motor, providing a quieter alternative. For more options with your rangehood, see our Q SERIES brochure for more details.

RANGEHOODS

T STYLE CANOPY RANGEHOOD - 600MM CH624SL



FINISH	Stainless steel with black glass display	
DIMENSIONS	598(W) x 500mm(D)	
POWER SOURCE	10amp	
INSTALLATION	Wall mounted	
DUCTING	Ducted or recirculating	
FLUE Ø	150mm	
MAX HEIGHT	995mm including body	
CAPACITY	1000m3/hr	
MOTOR	400W motor with stainless steel chassis	
NOISE RATING	<59db	
SPEEDS	4 speed concealed LED touch control	
FILTER	2 x Aluminium filters, removable and washable	
ILLUMINATION	LED light bar	
OPTIONS	Charcoal filters Remote Control Interchangeable motor options	
WARRANTY	3 years	

CURVED GLASS CANOPY RANGEHOOD - 900MM



	CH903GSTL	
FINISH	Stainless steel with tempered glass	
DIMENSIONS	898(W) x 460mm(D)	
POWER SOURCE	10amp	
INSTALLATION	Wall mounted	
DUCTING	Ducted or recirculating	
FLUE Ø	150mm	
MAX HEIGHT	981mm including body	
CAPACITY	1000m3/hr	
MOTOR	400W motor with stainless steel chassis	
NOISE RATING	<59db	
SPEEDS	4 speed concealed LED touch control	
FILTER	2 x Aluminium filters, removable and washable	
ILLUMINATION	LED light bar	
OPTIONS	Charcoal filters Remote Control Interchangeable motor options	
WARRANTY	3 years	

T STYLE CANOPY RANGEHOOD - 900MM CH924SL



FINISH	Stainless steel with black glass display	
DIMENSIONS	898(W) x 500mm(D)	
POWER SOURCE	10amp	
INSTALLATION	Wall mounted	
DUCTING	Ducted or recirculating	
FLUE Ø	150mm	
MAX HEIGHT	995mm including body	
CAPACITY	1000m3/hr	
MOTOR	400W motor with stainless steel chassis	
NOISE RATING	<59db	
SPEEDS	4 speed concealed LED touch control	
FILTER	3 x Aluminium filters, removable and washable	
ILLUMINATION	LED light bar	
OPTIONS	Charcoal filters Remote Control Interchangeable motor options	
WARRANTY	3 years	

BLACK GLASS BAFFLE FILTER RANGEHOOD - 900MM



M		CH917BSL
FINISH	Stainless steel with black glass display	
DIMENSIONS	898(W) x 500mm(D)	
POWER SOURCE	10amp	
INSTALLATION	Wall mounted	
DUCTING	Ducted or recirculating	
FLUE Ø	150mm	
MAX HEIGHT	1010mm including body	
CAPACITY	1000m3/hr	
MOTOR	400W motor with stainless steel chassis	
noise rating	<59db	
SPEEDS	4 speed concealed LED touch control	
FILTER	3 x Stainless steel Baffle Filters	
ILLUMINATION	LED light bar	
OPTIONS	Charcoal filters Remote Control Interchangeable motor options	
WARRANTY	3 years	

DISHWASHERS

DISHWASHERS

FREESTANDING DISHWASHER – 450MM 9 PLACE SETTINGS

DW45MS



FINISH	Stainless steel	
DIMENSIONS	448 (W) x 610 (D) x 845mm (H)	
WELS WATER EFFICIENCY	3 stars	
WELS WATER CONSUMPTION	11.2L	
ENERGY RATING	3 stars	
NOISE LEVEL	49dB	
CONTROLS	Press button	
FUNCTIONS	6 washing programs	
CAPACITY	9 place settings	
FEATURES	Space saving Half load option Extra dry option LED display Delay start	Child lock Stainless steel door panel Stainless steel drum Removable top cover
WARRANTY	3 years	

000 made

FREESTANDING DISHWASHER - 600MM

14 PLACE SETTINGS

FINISH	Stainless steel	
DIMENSIONS	600(W) x 600(D) x 845mm(H)	
WELS WATER EFFICIENCY	4.5 stars	
WELS WATER CONSUMPTION	12.7L	
ENERGY RATING	3.5 stars	
NOISE LEVEL	49dB	
CONTROLS	Electronic touch with LED display	
FUNCTIONS	6 washing programs	
CAPACITY	14 place settings	
FEATURES	Dry+ option Third level cutlery drawer Concealed heating element Foldable lower racks Height adjustable upper basket	Aquasafe flood protection Stainless steel door panel Stainless steel drum Removable top cover Delay start Child lock
WARRANTY	3 years	

FREESTANDING DISHWASHER - 600MM 12 PLACE SETTINGS

DW269SS



FINISH	Stainless steel
DIMENSIONS	598 (W) x 604 (D) x 845mm (H)
WELS WATER EFFICIENCY	4.5 stars
WELS WATER CONSUMPTION	10.5L
ENERGY RATING	3 stars
NOISE LEVEL	49dB
CONTROLS	Press button
FUNCTIONS	6 washing programs
CAPACITY	12 place settings
FEATURES	Extra dry option Half load option Height adjustable upper basket Concealed heating element Stainless steel door panel Stainless steel drum Removable top cover Delay start Child lock
WARRANTY	3 years

FULLY INTEGRATED DISHWASHER - 600MM 14 PLACE SETTINGS

DW0/0F

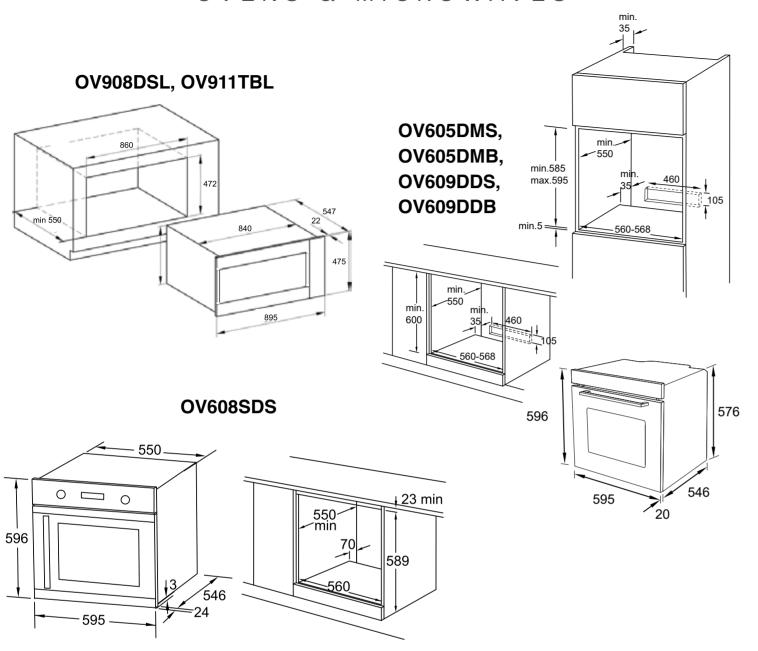
DW365DGS

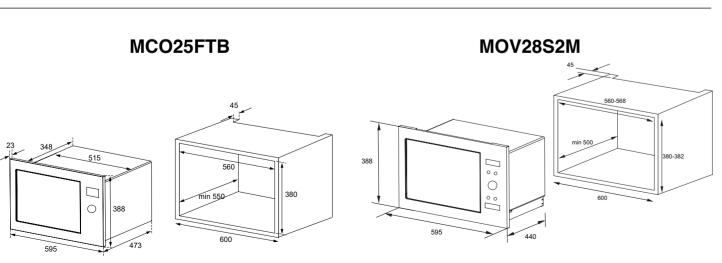


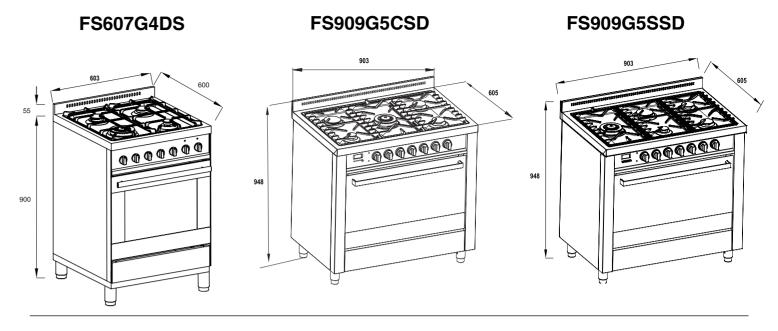
DOOR SOLD SEPARATELY

m m		DW360FI
FINISH	Stainless steel	
DIMENSIONS	598(W) x 550(D) x 845mm(H)	
WELS WATER EFFICIENCY	4.5 stars	
WELS WATER CONSUMPTION	12L	
ENERGY RATING	3.5 stars	
NOISE LEVEL	49dB	
CONTROLS	Push button controls with LED display	
FUNCTIONS	8 washing programs	
CAPACITY	14 place settings	
FEATURES	Turbo drying Half load option Concealed heating element Foldable lower racks Height adjustable upper basket	Third level cutlery drawer Aquasafe flood protection Stainless steel drum Delay start
OPTIONS	Door panel with handle	
WARRANTY	3 years	

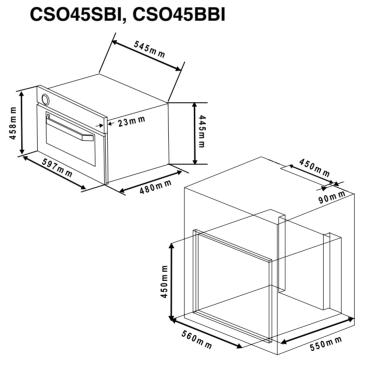
FREESTANDING OVENS







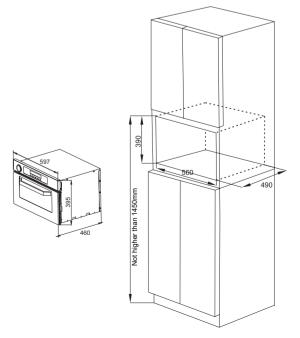
STEAM OVENS

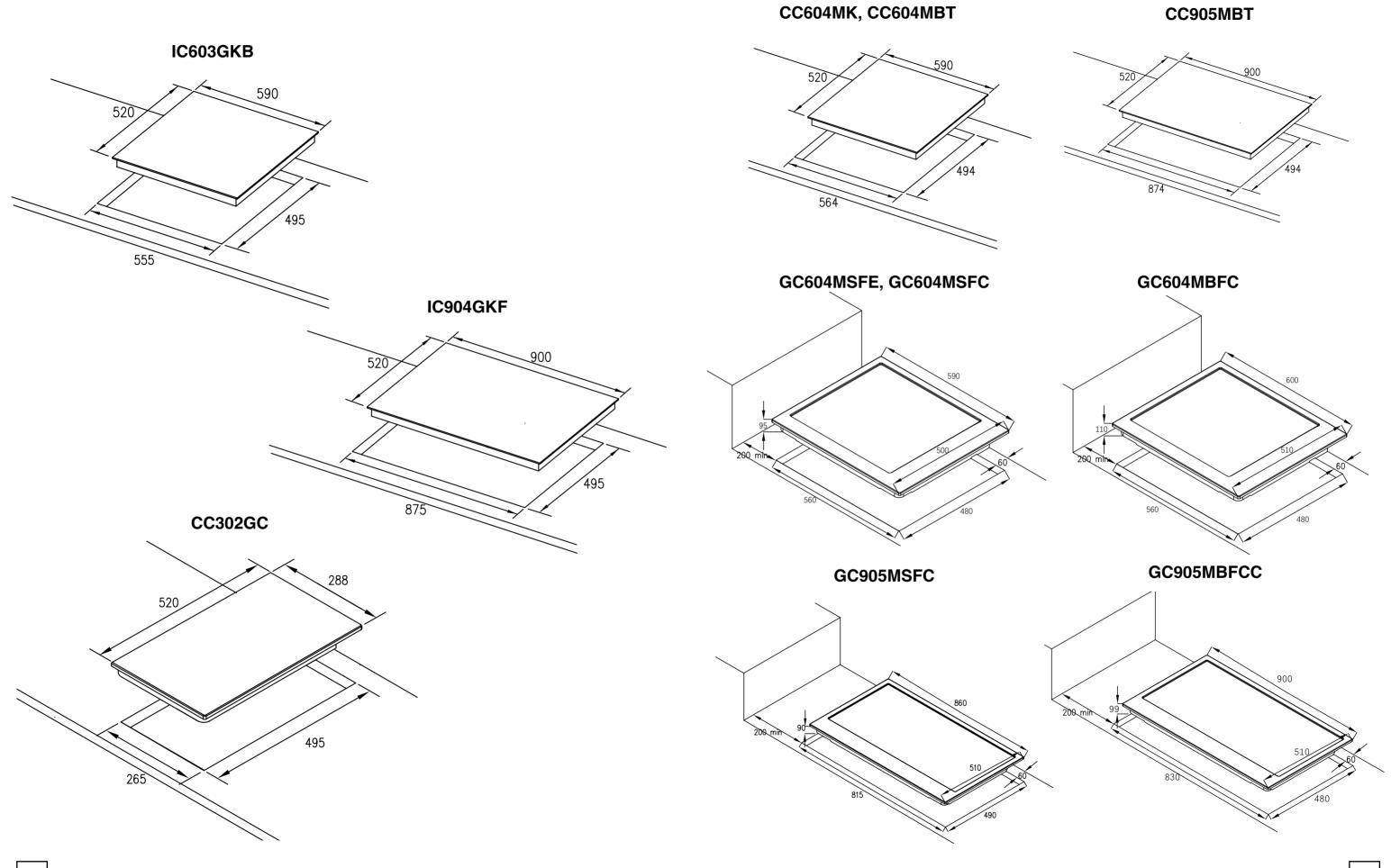


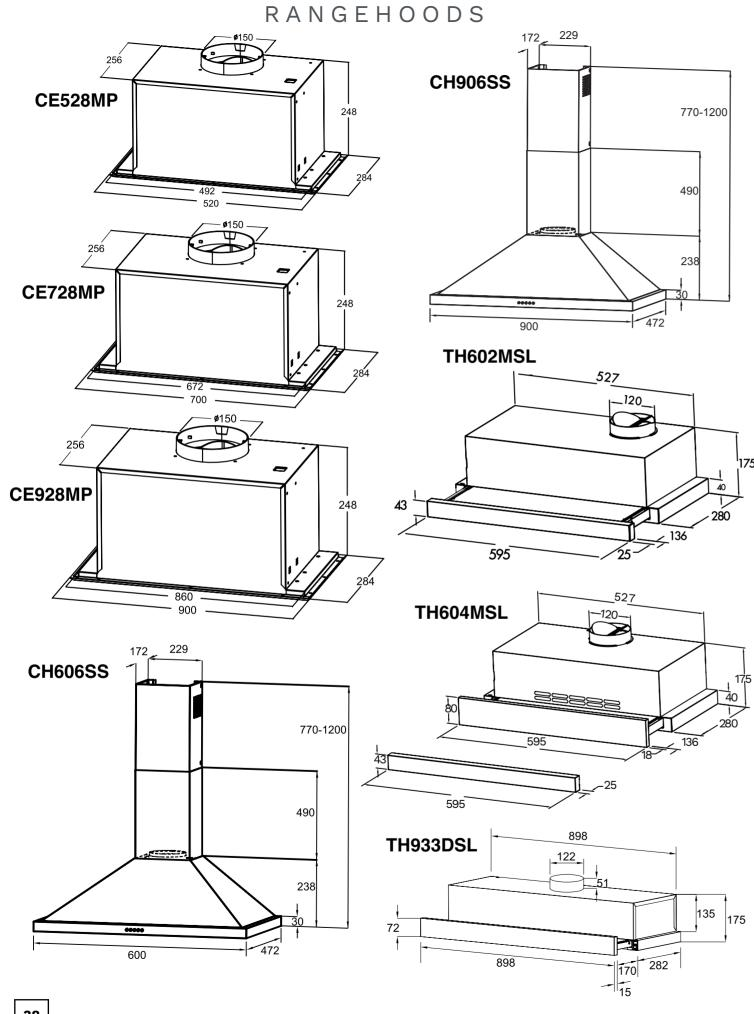




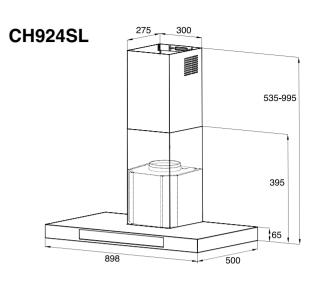


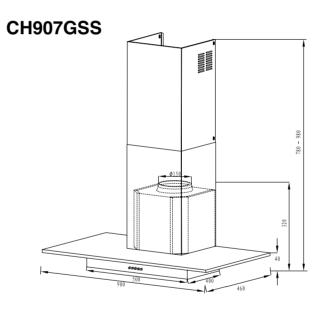


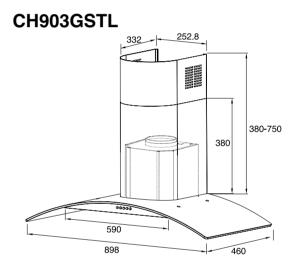


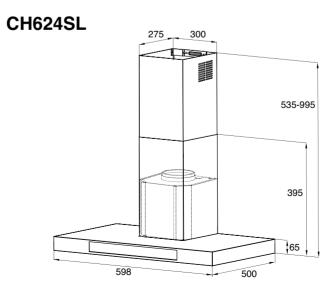


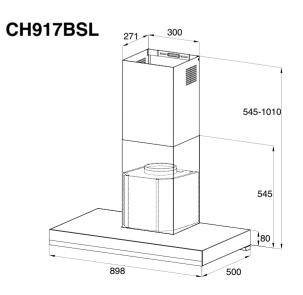














DISHWASHERS

DW45DMS DW365DGS 845 845 **DW269SS** DW360FI 604 (door closed) 550 (with door closed) 845







SHINDA AUSTRALIA PTY LTD Unit 7, 9 Mavis Street, Revesby NSW 2212 Australia

P 1300 358 770 | P 02 9773 7388 | F 02 9773 7399 W www.dilussoappliances.com.au



