

### **Product Descriptions**

**INTENDED Purchase** — The LED Corn bulbs is light for replace traditional 360 degree lights such as metal halide,CFL,HID,HPS for parking lot,gas station,warehouse indoor and outdoor energy saving purpose.Design install into existing fixture with cost-effective solution.

**STRUCTURE** — Die casting aluminum no fan passive cooling solution,PC cover protect LEDs from dust,insect and humidity working environment.Driver fully sealed by thermal paste with function to disperse heat into outside.Adopt 150LM/W LED chips improve light efficiency.Driver part apart from lamp body speed cooling hot air out.

**OPTICS** —Milky and Transparent PC cover for choice range from 27W~125W with E26,E27,E39,E40 socket for choice in different application sealed or open fixture.

**ELECTRICAL** — Standard 6kV surge protection, regular input voltage 100~277V, no ballast need.

**INSTALLATION** — Easily fitted in traditional fixture instead of MHL and HPS.

LISTINGS — UL, cUL, DLC certification approved.

Suitable for sealed, dry, humidity working environment from -40 °C up to 45 °C

**WARRANTY** — 5 years warranty.

Replaceable driver part design. Free provide materials replacement easy for customer replace. We will responsible if damaged or quality problem. like damaged under shipment. Screws loosen. Driver problem.



E26 E27 E39 E40(27~54W)

E39 E40(80~125W)

UL,cUL,DLC approved

360° Degree Beam Angle

100~277V input voltage

No fan Passive cooling solution

Die-casting heat sink

Suitable in enclosed fixture

PC Cover milky&transparent

Driver fully sealed by thermal paste.

6K High voltage Surge test approved.

SMD2835 150Lm/W LED chips

50,000hrs lifespan

5 years warranty

Top Brand Rubycon Capacitors

No UV or IR radiation

No magnetic disturbance driver design

OEM special design company LOGO

IP64 waterproof dust free

Separately driver with body speed heat dissipation(80~125W)

Net weight: 1.654kg

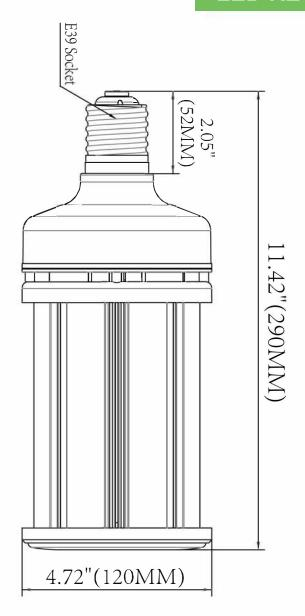
Package size: 560\*345\*430cm(carton)(12 pieces)
Package size: 130\*130\*170mm(EPE)(1 pieces)





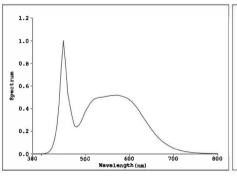
Series	Lumens	Base	Beam Angle (Degree)	Electrical Data	No.of LEDs	Color temperature	Color rendering index
GL-NGRCL-125W	18400LM 18,400 lumens	E39,E40	360° Degree Beam Angle	Input Voltage 100-277V 50~60Hz Total Power(W) 125W Power Factor(%) >90	792PCS SMD2835 chips	WW 2800~3200 K NW 4000~4500 K DW 5000~5500 K CW 6000~6500 K	70 70 CRI 80 80 CRI 90 90 CRI

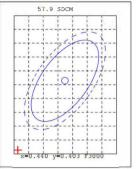






#### Light Source Test Report





#### Color Parameters:

Chromaticity Coordinate:x=0.3279(dx=-0.0003) y=0.3500(dy=0.0125) Chromaticity Coordinate:u'=0.2004 v'=0.4813(duv=6.53e-03) Tc=5696K Dominant WL:Ld=533.9nm Purity=3.7% Centroid WL:546.0nm Ratio:R=15.4% G=80.0% B=4.6% Peak WL:Lp=450.0nm HWL:20.5nm Render Index:Ra=82.7

R1 = 80R2 =87 R3 = 92R6 = 83R8 =67 R10=70 R11=82 R12=60 R13=82 R14=96 R15=74

#### Photo Parameters:

Flux: 18340 lm Fe: 52.703 W Efficacy:145.9 lm/W WHITE: ANSI 5700K

#### Electrical Parameters:

: U=222.6V I=0.5440A P=125.7W PF=0.9710

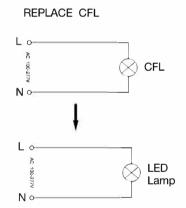
Instrument Status: Scan Range: 380.0nm-800.0nm

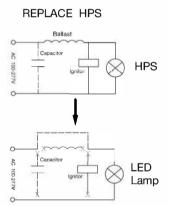
REF=32343 (R=3)

Interval:5.0nm[0] 8=0.6988

Ip=29682 (G=3, D=55) PMT: 26.8 centigrade [26.6]

### IES REPORT

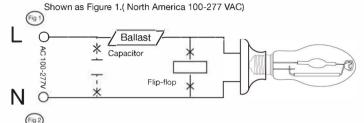




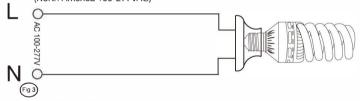
SCHEMATIC DIAGRAM



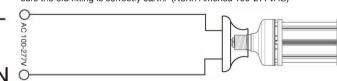
Remove old ballast or disconnect from existing lamp holder.
 Remove and dispose of ballast in correct manner.



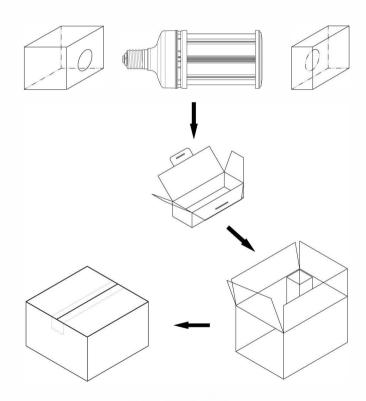
2.Reconnect directly to the existing lamp holder. Shown as Figure 2 (North America 100-277VAC)



 Install New LED Replacement lamp. Shown as Figure 3. Please make sure the old fitting is correctly earth. (North America 100-277VAC)



**INSTALLATION** 



**PACKAGING** 













