# Models: LDS-E-120V & LDS-R-120V LED Load Stabilizer

# Installation Guide



## Why Would I Need an LED Load Stabilizer?

This Load Stabilizer is a solution for your LED fixtures and bulbs having issues turning off completely and flickering at certain dim levels. We have found that by installing this device in parallel with the LED load it frequently eliminates these problems.

#### **RATINGS**

120VAC, 1.8W

- LED Max Load if LDS installed in box behind dimmer 400W if (1) LDS installed in single-gang box
  - 300W if (2) LDS installed in single-gang box 400W if (2) LDS installed in double-gang box

#### 400W If (2) LDS Installed In

#### **INSTALLATION**

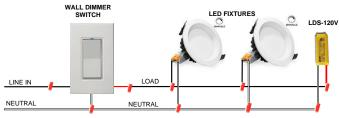
**Note:** Installation must be carried out by a qualified electrician only. The circuit breaker must be turned off during installation. Installation must be carried out in accordance with all applicable codes and requirements, including, but not limited to, the National Electrical Code (NEC). **Both the "E"** and "R" models install the same.

- 1. Turn off the power at the main breaker panel.
- 2. Locate the load (red) and neutral (white) wire. Install behind dimmer location or at LED fixture location.
- 3. Install the LDS between the two wires (Figure 1). The LSD-120V may be wired in either direction of the leads but it has to be **PARALLEL** with the LED light.
- Use appropriate wire nuts to make a solid electrical connection. Secure the wires and placement of LDS-120V.
- 5. The LDS dissipates 1.8W and is designed to be directly wired across 120VAC.

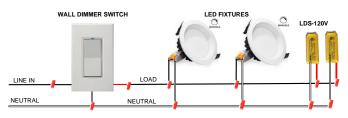
#### WIRING DIAGRAMS

# LINE IN NEUTRAL

#### LDS-120V CONNECTED AT FIXTURE END OF CIRCUIT

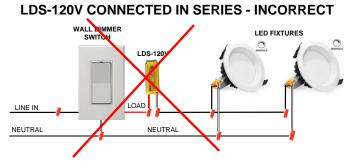


#### MULTIPLE LDS-120V CONNECTED



### NOTE:

Please note the LDS is installed in **PARALLEL** with the LED. This means the LDS is wired between the switch load wire (RED) and neutral (WHITE). If the LDS is incorrectly installed in SERIES with the load, the LED will stay off. This will not hurt the LDS or the switch or the LED, but the LED will never go on.



LDSdimming.com 9031 Rathburn Ave Northridge, CA 91325