

1912-XRLED SUMMIT SERIES



FΡΔ 1.09 (ft²) WEIGHT **33 LBS**

WARRANTY

5 YEAR

LUMEN RANGE 1.460 to 4,625

LIFE SPAN L70 MINIMUM 50,000 **HOURS**

Ш LISTED

CLICK FOR FAO's



JOB NAME

FIXTURE TYPE

MEMO

BUILD A PART NUMBER

ORDERING EXAMPLE: 2A-1912-XRLED-12L45T5-MDL14-SV1-PEC-HSHN/CAS4/4212FP4/BKT

Mounting Config.	Fixture	LED	ССТ	Туре	Driver	Lens	Option Shade	Option Control Receptacle	Option Control	Option Fuse	Option Hangstraight	Arm See Arm Spec Sheets	Pole See Pole Spec Sheets	Finish

Mounting Configuration

(Click here to view mounting configuration sheet)

• 1W •3A • 2AM •3A90 • SH44¹ • 1A • 4A • CH441 • 2A

· 2A90 • 1AM

W = Wall Mount A = Arm Mount AM = Arm Mid-Mount SH = Stem Hung CH = Chain Hung

¹Include stem/chain length in inches after designation (IE: CH44-36")

Fixture

• 1912

IFD

• XRLED-9L XRLED-12L

CCT - Color Temperature (K)

• 45(00) • 35(00) • 27(00)

Type

• T2 • T3 • T4 • T5

Driver

- MDL07 (120v-277v, 700Ma)²
- MDL14 (120v-277v, 1400Ma)
- · MDH07 (347v-480v, 700Ma)2
- MDH14 (347v-480v, 1400Ma)
- ² For use with 9L system only.

Lens

- ·FG (Flat Glass)
- ·SG (Sag Glass)
- FSG (Frosted Sag Glass)
- SVI (Flat Soft Vue Light Diffused Acrylic)
- SV2 (Flat Soft Vue Moderate Diffused Acrylic)
- **G3**³ (Type 3 glass prismatic teardrop)
- G53 (Type 5 glass prismatic teardrop)
- A33 (Type 3 acrylic prismatic teardrop)
- A5³ (Type 5 acrylic prismatic teardrop)
- 3 Use T5 LED optic when using a PRISMATIC TEARDROP lens

Options (Click here to view accessories sheet)

- RLM27 27" spun aluminum shade
- R7⁴ 7-Pin control receptacle only
- PE5 Twist-Lock Photocontrol (120v-277v)
- PE3⁵ Twist-Lock Photocontrol (347v)
- PE4⁵ Twist-Lock Photocontrol (480v)
- **SC**⁵ Shorting Cap

- PEC Electronic Button Photocontrol (120v-277v)
- PEC4 Electronic Button Photocontrol (480v)
- FHD6 Double Fuse and Holder
- **HSHS** Standard Horizontal Hangstraight, Spike Finial
- HSHN Standard Horizontal Hangstraight, No Finial
- HSHB Standard Horizontal Hangstraight, Ball Finial
- EZ Vertical hangstraight, large, "EZ" mount
- ⁴ For use with "HSH_" hangstraights only.

- ⁵ Requires control receptacle. ⁶ Ships loose for installation in base.

Arm (Click here to link to arm specification page)

See Arms & Wall Brackets specification sheets.

- 80 • 478E • R27 • SMA • RA 86 678 • R37 CCA DA • 480 • 55LD ٠Q CAF • DAG • 478 6236U • CA • CBA
- TA CDVH CAS RSA TASU • 91W · CSA • FFA

Pole (Click here to link to pole specification page)

See Pole specification sheets.

Finish

Standard Finishes⁸

- · BKT Black Textured
- · WHT White Textured
- PGT Park Green Textured
- · ABZT Architectural Medium Bronze Textured
- DBT Dark Bronze Textured
- ⁸Smooth finishes are available upon request.

Custom Finishes9

- CM Custom Match
- OI Old Iron
- •RT Rust
- · WBR Weathered Brown
- CD Cedar
- · WBK Weathered Black
- TT Two Tone

9 Custom colors require upcharge.

Sternberg Select Finishes

- · VG Verde Green • SI Swedish Iron
- · OWGT Old World Gray Textured

Specifications

Fixture

The 1912 Summit series is a medium scale decorative downlight fixture which consists of cast aluminum components. Its dome housing shall have 4 decorative wide band vertical ribs matching the ribs on the cup on its upper section. The luminaire is available with a variety of lenses, also available with an optional 27" shade. The Luminaire shall be UL listed in US and Canada.

LED's

The luminaire shall use high output, high brightness LED's. They shall be mounted in arrays, on printed circuit boards designed to maximize heat transfer to the heat sink surface. The arrays shall be downward facing to minimize up-light. The LED's and printed circuit boards shall be 100% recyclable, they shall also be protected from moisture and corrosion by a conformal coating of 1 to 3 mils. They shall not contain lead, mercury or any other hazardous substances and shall be RoHS compliant. The LED life rating data shall be determined in accordance with IESNA LM-80. They shall operate in a -40°C (-40°F) to +50°C (122°F) ambient air temperature range. The High Performance white LED's will have a life expectancy of approximately 50,000 hours with not less than 70% of original brightness (lumen maintenance), rated at 25°C. The High Brightness, High Output LED's shall be 4500K (3500K or 2700K option) color temperature with a typical of 70 CRI. Consult factory for custom color CCT. The luminaire shall have a minimum (see table) delivered initial lumen rating when operated at steady state with an average ambient temperature of 25°C (77°F).

The luminaire shall be provided with individual, refractor type optics applied to each LED. The luminaire shall provide Type ___ (2, 3, 4 or 5) light distribution per the IESNA classifications. Testing shall be done in accordance with IESNA LM-79.

See next paae



800-621-3376 555 Lawrence Ave., Roselle, IL 60172 info@sternberglighting.com www.sternberglighting.com

 $^{^7 \}rm Luminaires$ above grade height to be 2' higher than pole height, REQUIRES "EZ" hangstraight.

1912-XRLED SUMMIT SERIES



Electronic Drivers

The LED driver shall be U.L. Recognized. It shall be securely mounted inside the fixture, for optimized performance and longevity. It shall be supplied with a quick-disconnect electrical connector on the power supply, providing easy power connections and fixture installation. It shall have overload as well as short circuit protection, and have a DC voltage output, constant current design, 50/60HZ. It shall be supplied with line-ground, line-neutral and neutral-ground electrical surge protection in accordance with IEEE/ANSI C62.41.2 guidelines. It shall be dimmable using a 0-10v signal.

For sources over 50w: The driver shall have a minimum efficiency of 90%. The driver shall be rated at full load with THD<20% and a power factor of greater than 0.90. The driver shall

contain over-heat protection which reduces output to less than half rating if the case temperature reaches 85°C.

For sources under 50w: The driver shall have a minimum efficiency of 88%.

Photocontrols

Button Style: On a single assembly the photocontrol shall be mounted on the fixture and pre-wired to driver. On multiple head assembly's the photocontrol shall be mounted in the pole shaft on an access plate. The electronic button type photocontrol is instant on with a 5-10 second turn off, and shall turn on at 1.5 footcandles with a turn-off at 2-3 footcandles. Photocontrol is 120-277 volt and warranted for 6 years.

Twist-Lock Style: The photocontrol shall be mounted on the hang-straight and pre-wired to driver. The twist lock type photocontrol is instant on with a 3-6 second turn off, and shall turn on at 1.5 footcandles with a turn-off at 2-3 footcandles. Photocontrol is 120-277 volt and warranted for 6 years.

Warranty

Five-year limited warranty. See product and finish warranty guide for details.

Finish

Refer to website for details.

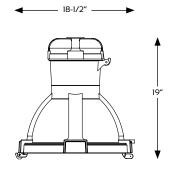
Performance (Based on FG Lens)

MODEL #	T2 Lumens	BUG	EFFICACY (LPW)	T3 LUMENS	BUG	EFFICACY (LPW)	T4 LUMENS	BUG	EFFICACY (LPW)	T5 LUMENS	BUG	EFFICACY (LPW)	WATTS
12L45TMDL14	4625	B2U0G2	79.7	4535	B1U0G1	78.2	4540	B1U0G1	78.3	4505	B3U0G3	77.7	58
12L35TMDL14	4345	B2U0G2	74.9	4260	B1U0G1	73.4	4265	B1U0G1	73.5	4230	B3U0G3	72.9	58
12L27TMDL14	3815	B2U0G2	65.8	3740	B1U0G1	64.5	3740	B1U0G1	64.5	3715	B2U0G2	64.1	58
09L45TMDL14	3580	B1U0G1	79.6	3370	B1U0G1	74.9	3355	B1U0G1	74.6	3790	B2U0G2	84.2	45
09L35TMDL14	3360	B1U0G1	74.7	3165	B1U0G1	70.3	3150	B1U0G1	70.0	3560	B2U0G2	79.1	45
09L27TMDL14	2950	B1U0G1	65.6	2780	B1U0G1	61.8	2765	B1U0G1	61.4	3125	B2U0G2	69.4	45
09L45TMDL07	2050	B1U0G1	97.6	1905	B1U0G1	90.7	1910	B1U0G1	91.0	2200	B2U0G1	104.8	21
09L35TMDL07	1925	B1U0G1	91.7	1790	B1U0G1	85.2	1795	B1U0G1	85.5	2065	B2U0G1	98.3	21
09L27TMDL07	1690	B1U0G1	80.5	1570	B1U0G1	74.8	1575	B1U0G1	75.0	1815	B2U0G1	86.4	21

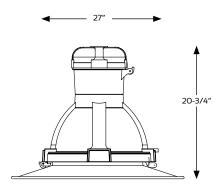




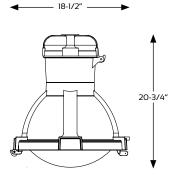
Fixtures



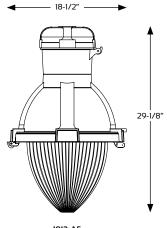
1912-SV1Flat Soft Vue Medium
Diffused Lens



1912-SV1-RLM27 Flat Soft Vue Medium Diffused Lens, 27" Spun Aluminum Shade



1912-SG Sag Glass Lens



1912-A5Type 5 Acrylic Prismatic
Teardrop Lens