# **B750 AVENUE SERIES**



**EPA** 1.11 (ft<sup>2</sup>) WEIGHT 26 I BS

5 YEAR WARRANTY



CLICK FOR FAQ's





#### JOB NAME

**FIXTURE TYPE** 

**MEMO** 

### **BUILD A PART NUMBER**

#### ORDERING EXAMPLE: 2A-B750-5P-100HPS120-MED-RE5-P-PEC-FHS/50PM/3412T4/FCC/BKT

Mounting Config.	Fixture	Fitter	Ballast	Volts	Socket	Optic	Lens	Option Control Receptacle	Option Control	Option Fuse	Option Ring	Option GFI	Option Term. Block	Option House Side Shield	Option Lamps See Lamp Spec Sheet	Arm See Arm Spec Sheets	Pole See Pole Spec Sheets	Finish

### Mounting Configuration

#### (Click here to view mounting configuration sheet)

• 1W	• 2A	• 3A90	• 1AM
• PT	• 2A90	<ul> <li>3APT</li> </ul>	• 2AM
• 1A	<ul> <li>2APT</li> </ul>	• 4A	<ul> <li>450PB</li> </ul>
<ul> <li>1APT</li> </ul>	• 3A	<ul> <li>4APT</li> </ul>	

W = Wall Mount PT = Post Top A = Arm Mount AM = Arm Mid-Mount PB = Pier Base

#### **Fixture**

•	B750	•	В	75	O	C	F

#### **Fitter**

• 5P1	• 991¹	• 995¹	• OL31
• 73	• 9921	• BD4	• OL41
• 74	• 993 <sup>1</sup>	• BD5	• 588
• 00Ol	• 00/1	• RD7	• C2007

Add "T" after fitter designation for optional "Twist-lock" fitter.

#### Ballast<sup>2,3</sup>

• 35HPS <sup>4</sup>	<ul> <li>70MHP</li> </ul>	• 42CFL
• 50HPS	<ul> <li>100MHP</li> </ul>	• 57CFL
<ul><li>70HPS</li></ul>	<ul> <li>150MHP</li> </ul>	• 70CFL
• 100HPS	<ul><li>200MHP</li></ul>	• QL55
• 150HPS	<ul> <li>250MHP</li> </ul>	• QL85
• 250HPS	• 26CFL	<ul> <li>INCAND (150w max)</li> </ul>

 50MHP • 32CFL

#### Volts

• 120	• 208	• 240	• 277	• 347	• 480

### Socket

 MED MOG ·QL • 4P (4-PIN)

### **Optic**

NONE •RE3 •RE5 •LO3 •LO5 •ALZAK

#### Lens

• P (Polycarbonate) A (Acrylic) ·WA (White Acrylic) ·WP (White Polycarbonate)

#### **Options** (Click here to view accessories sheet)

- R<sup>5</sup> 3-Pin control receptacle only
- PE<sup>6</sup> Twist-Lock Photocontrol (120v-277v)
- PE36 Electronic Photocontrol (347v)
- PE46 Electronic Photocontrol (480v)
- SC<sup>6</sup> Shorting Cap
- PEC Electronic Button Photocontrol (120v-277v)
- PEC4 Electronic Button Photocontrol (480v)
- FHS<sup>7</sup> Single Fuse and Holder (120v-277v)
- FHD7 Double Fuse and Holder (208v, 240v & 480v)
- CDR Cast Decorative Ring
- CDRCL<sup>8</sup> Cast Decorative Ring with Custom Logo
- PBDR9 Perforated Brass Decorative Ring
- · G<sup>5</sup> 15A Duplex GFI for Utility Fitter
- TB<sup>5</sup> Terminal Block
- HSS 120° House Side Shield
- · LAMPS See Lamp Spec Sheet
- <sup>5</sup> For 900 series utility fitter only.
- <sup>6</sup> Requires control receptacle.
- <sup>7</sup> Ships loose for installation in base.
- 8 Consult factory for specification details.
- <sup>9</sup> Standard is polished, for painted ring specify PBDR-P.

### Arm (Click here to view arm website page)

#### See Arms & Wall Brackets specification sheets.

• 50	• 70	• 480	• 6236	• TA	• BA
• 478	• 80	• 55	• 579	<ul> <li>TASCR</li> </ul>	

# Pole (Click here to view pole website page)

See Pole specification sheets.

# Finish (Click here to view paint finish sheet)

#### Standard Finishes<sup>10</sup>

- BICT Black Textured
- · WHT White Textured
- · PGT Park Green Textured
- · ABZT Architectural Medium Bronze Textured
- DBT Dark Bronze Textured

10 Smooth finishes are available upon request.

#### Custom Finishes<sup>II</sup>

- · CM Custom Match
- OI Old Iron
- RT Rust
- WBR Weathered Brown
- CD Cedar
- · WBK Weathered Black
- •TT Two Tone
- "Custom colors require upcharge

# Sternberg Select Finishes

- · VG Verde Green
- SI Swedish Iron
- · OWGT Old World Gray Textured

# **Specifications**

#### **Fixture**

The fixture shall be 15" in diameter and 32" tall. It will be made of vandal resistant clear textured polycarbonate or dent resistant (DR) clear textured acrylic. White textured is also available. The optional perforated brass decorative ring (PBDR) is available in polished brass or painted finish. The 2-1/4" wide brass filigree allows light transfer through the decorative openings. The optional (CDR) is a heavy cast aluminum ring with four cast decorative medallions finished in accent gold. Also available are 3" custom medallions that can be specified with a name, initial or logo. The Luminaire shall be UL listed in US and Canada.

### Fitter - Standard

The fitter shall be heavy wall cast aluminum, 356 alloy for high tensile strength. It shall have an 8-1/2" inside diameter opening to attach to the 8" neck of the acorn globe. When ordered with a Sternberg aluminum pole, the fitter shall be welded to the pole top or tenon for safety and to ensure the fixture will be plumb, secure and level over the life of the installation. The fitter shall have a one-piece ring bug gasket to resist insect penetration into lamp assembly.

#### 900 Series Utility Fitter Option

The fitter shall be heavy wall cast aluminum, 360 die cast alloy for high tensile strength. It shall have a 9-1/4" inside diameter opening to attach to the 8" neck of the acorn globe. It shall have a hinged, tool-less entry door that provides open access to all of the components. The 900 series shall have an optional terminal block for ease of wiring, an optional Twist-Lock Photocontrol receptacle, an optional single GFCI outlet for auxiliary power needs. The top mounted ballast mounting plate shall be cast aluminum and provide tool-less removal from the housing using 2 finger latches. When ordered with a Sternberg aluminum pole, the fitter shall be set screwed to the pole top or tenon.

See next page



800-621-3376 555 Lawrence Ave., Roselle, IL 60172 info@sternberglighting.com www.sternberglighting.com

<sup>&</sup>lt;sup>2</sup> Metal halide systems are pulse start.

<sup>&</sup>lt;sup>3</sup> Medium base sockets standard with ballasts up to 150 watts. Mogul base sockets are standard with ballasts 200 watts and over. 4-PIN for CFL.

<sup>435</sup>HPS is 120 volt only.

# **B750 AVENUE SERIES**



The fitter shall have a one-piece ring bug gasket to resist insect penetration into lamp assembly. When supplied with GFI receptacle a hole will be provided for cord and plug installation with the access door closed. When cord and plug is not in use a filler plug will be provided and shall be tethered to the fitter for easy recovery and installation.

### **Twist-Lock Fitter (Optional)**

The TL (Twist-Lock) fitter shall have an aluminum die-cast twist-lock mechanism. The tool-less 1/4 turn action allows for easy globe removal and replacement. A die-cast ring assembly is mechanically attached to the globe and is removable if the globe is broken or replaced.

#### **Electrical**

HID ballasts shall be high power factor with lamp starting down to -30 degrees C. Medium base and mogul base porcelain sockets are 4KV rated. The ballast/socket assembly shall be pre-wired when ballast is located in the fitter. Ballasts shall be DOE EISA compliant.

#### **Optical Options**

Refractors shall be borosilicate glass with an IES type 3 or 5 distribution, using a vertically mounted lamp. It shall be secured to the socket/stem with 3/8"plated steel threaded pipe nipple and rest on a cast aluminum holder with antishock gasket. The refractor will be secured to cast holder with a quarter-turn internal aluminum twist ring for ease of maintenance.

Alzak Disk shall be an optical shield to help direct light downward. It shall be 7"diameter and made of specular reflective aluminum and mounted directly above a vertically mounted lamp.

NIGHTSKY® OPTI-SHIELD® Louver Optic System shall be a multi-tier reflector with 7"diameter rings to produce an IES cut-off type 3 or 5 distribution. The Louver optic System shall be made of highly specular anodized aluminum and shall come standard with medium base socket.

House Side Shield shall be an additional optic used to block 120° of light in any one direction.

#### **Photocontrols**

Button Style: On single post top fixtures the photocontrol shall be mounted in the fitter and pre-wired to ballast. On multiple head fixture assembly's photocontrol shall be mounted in the pole shaft on an access plate and are not pre-wired as ballast housing assemblies and fitters are packaged separately for ease of wiring to source. The electronic button type photocontrol is instant on with a 5-10 second turn off, and shall turn on at 1.5 footcandles with a turn-off at 2-3 footcandles. Photocontrol is 120-277 volt and warranted

Twist-Lock Style: The photocontrol shall be mounted in the utility fitter and pre-wired to ballast. The twist lock type photocontrol is instant on with a 3-6 second turn off, and shall turn on at 1.5 footcandles with a turn-off at 2-3 footcandles. Photocontrol is 120-277 volt and warranted for 6 years.

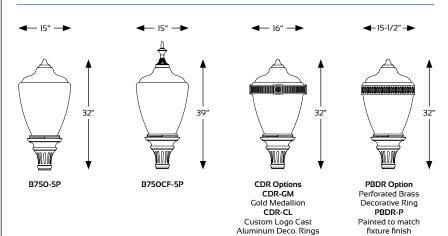
## Warranty

Five-year limited warranty. See product and finish warranty guide for details.

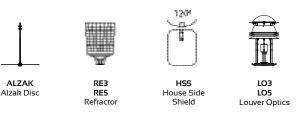
#### **Finish**

Refer to website for details

# **Fixtures**



# **Optical Systems**



# **Fitters**

x 3" tall

tenon/pole

994 or 994T

Fits 4" OD

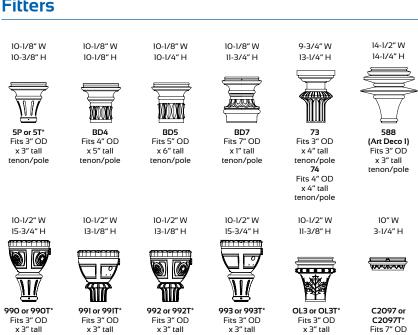
tenon/pole

x 3" tall

tenon/pole

\*Twist Lock Acorn (Fitter TL)

x 3" tall



x 3" tall

tenon/pole

995 or 995T

Fits 4" OD

x 3" tall

tenon/pole



x 3" tall

tenon/pole

OL4 or OL4T

Fits 4" OD x 3" tall

tenon/pole

x l" tall

tenon/pole