9600 MONROVIA ROADWAY 8" to 10" Diameters

SPECIFICATIONS

GENERAL

The ____ ft tall decorative post shall be aluminum or steel, one piece construction. The post shall have a cast aluminum, decorative two-piece split base that clamps around the pole and base plate. The 22"tapered x 44" tall cover shall have one access door.

CONSTRUCTION

The base shall be designed with four wide chamfered edges and four recessed side panels which gracefully slope to a dramatic flared top. It shall be made of heavy wall, 356 alloy cast aluminum. **Indicate the type of shaft needed.**

The **round tapered fluted shaft** shall be made of ASTM A572 grade 50, high-strength structural <u>steel</u> or ASTM 6063T6 <u>aluminum</u>.

____ The **round tapered smooth shaft** shall be made of ASTM 6063T6 extruded <u>aluminum</u> and tempered to a T6 condition or ASTM A572 <u>steel</u>.


____ The **round straight fluted shaft** shall be made of ASTM A595 grade A, high-strength structural <u>steel</u> or ASTM 6061T6 <u>aluminum</u>.

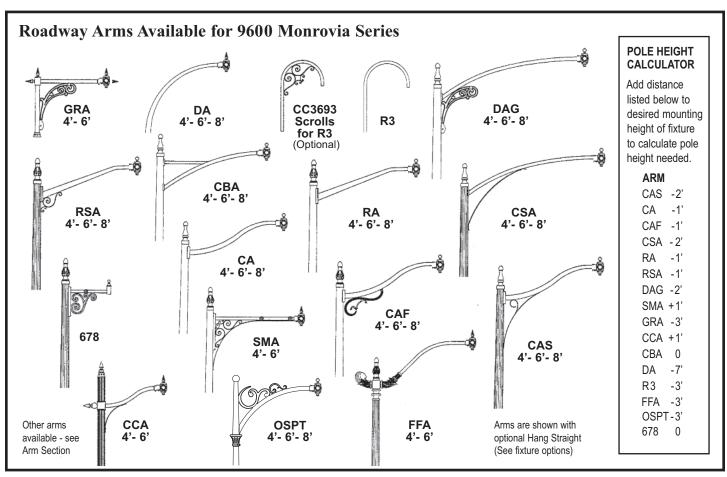
____ The **round straight smooth shaft** shall be made of ASTM 6061T6 extruded <u>aluminum</u> and tempered to a T6 condition or ASTM A572 <u>steel</u>. It shall have a decorative fluted tenon.

____ The **square tapered shaft** shall be made of ASTM A607 high-strength, tapered structural <u>steel</u>.

INSTALLATION

The cast aluminum fluted base cover shall clamp around the base plate and lower shaft of the pole assembly. It shall be clamped together using tamper-proof stainless steel screws. An access door shall be provided in the pole shaft and in the cast aluminum fluted base cover for wiring and mechanically secured with tamper proof, stainless steel screws.



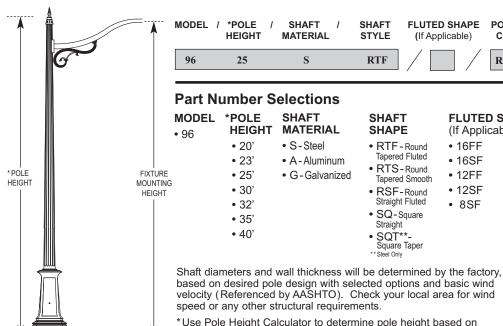


9600 MONROVIA ROADWAY

8" to 10" Diameter

POSTS / OPTIONS / POST CAPS

BUILDING A PART NUMBER



MODEL / *POLE SHAFT **HEIGHT** MATERIAL

SHAFT STYLE

SHAFT

SHAPE

• RTF - Round

RTF

FLUTED SHAPE (If Applicable)

POST CAP CENTER

RSCCC

OPTIONS

FINISH

SHAFT TYPE (Pole Shapes)

ВK

Part Number Selections

25

• 25'

• 30'

• 32'

• 35'

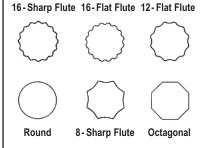
• 40'

MODEL *POLE **HEIGHT** • 96 • 20' • 23'

- **SHAFT MATERIAL** • S-Steel
- Tapered Fluted • A-Aluminum RTS-Round G - Galvanized Tapered Smooth
 - RSF-Round Straight Fluted • SQ-Square Straight
 - SQT**-Square Taper
 **Steel Only

FLUTED SHAPE (If Applicable)

- 16FF
- 16SF 12FF
- 12SF
- 8SF

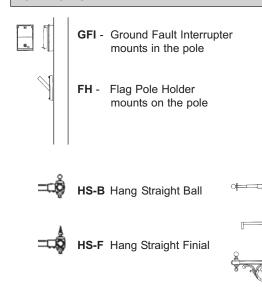


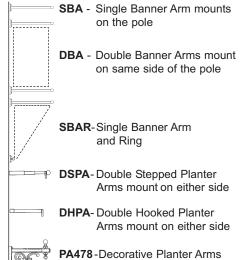
All Tapered Shafts have a taper of 0.14 inch per foot of length, most shafts are available in steel and/or aluminum.

*Use Pole Height Calculator to determine pole height based on desired mounting height of fixture.

OPTIONS AVAILABLE

See Accessories Section for more options and information





with planter rings



- SH Speaker Hub for mounting speaker, floodlight or signal
- SB Sign Bracket mounts on pole to hold signs
- WHK Wreath Hook mounts on pole to hold decorations

POST CENTER CAPS (If Required)

POST **CENTER** CAP

- RC • RBCC3
- RSSCC
- RSB4 • RSB5 • RPBP
- RC RBCC3 RSSCC RSB4
- **OPTIONS AVAILABLE (Above)**
- PCD • GFI • SBAR • FH • DSPA • SH
- SB • DHPA • SBA • PA478 • WHK • DBA
- DB Direct Burial HB Helix Burial

STANDARD FINISHES*

- BKT **Black Textured** WHT White Textured
- Park Green Textured PGT Architectural Medium ABZT Bronze Textured
- Dark Bronze Textured *Smooth Finishes are available upon request

CUSTOM FINISHES

0I Old Iron

- RT Rust
- WBR Weathered Brown
- CD Cedar
- Weathered Black WBK
- TT Two Tone

STERNBERG SELECT **FINISHES**

- VG Verde Green
- SI Swedish Iron
- OWGT Old World Gray Textured

