

4501LED DECATUR SERIES

LED BOLLARDS

DIMENSIONS 10-1/2" Ø 32" TALL



7 YEAR

LUMEN RANGE 520-590

LIFE SPAN L70 MINIMUM 100 000 **HOURS**

LISTED



CLICK FOR FAQ's



FIXTURE TYPE

JOB NAME

MEMO

BUILD A PART NUMBER ORDERING EXAMPLE: 4501LED-1L40TS-MDL07-CL2/BKT Model LED CCT Type Driver **Option Chain Loop** Ontion Fuse Option Photocell **Option Receptacle** Finish

Model

• 4501LED

LED

• 1L

CCT - Color Temperature (K)

·27(00) ·30(00) ·35(00) ·40(00) ·50(00)

Type

TS (Symmetric)

Driver

- MDL07 (120V-277V, 700mA)
- MDH07 (347V-480V, 700mA)

Options (Click here to view accessories sheet)

- CL1 Single Chain Loop
- CL2 Double Chain Loops at 180°
- FHD1 Double Fuse and Holder
- PCD2 Electronic Button Photocontrol, mounted on an access door (120V-277V)
- PCD42 Electronic Button Photocontrol. mounted on an access door (480V)
- GFI LPIUC² 15 Amp duplex GFCI receptacles with a low-profile in-use cover
- GFI IUC² 15 Amp duplex GFCI receptacles with a standard in-use cover
- USB LPIUC² 15 Amp duplex USB/Receptacle combo with a low-profile in-use
- USB IUC² 15 Amp duplex USB/Receptacle combo with a standard in-use
- Ships loose for installation in base
- ²Cannot use both photocell and GFI on same unit.

Finish

Standard Finishes³ (Click here to view paint finish sheet)

- BKT Black Textured
- · WHT White Textured
- PGT Park Green Textured
- · ABZT Architectural Medium Bronze Textured
- · DBT Dark Bronze Textured

3 Smooth finishes are available upon request.

Sternberg Select Finishes

- VG Verde Green
- SI Swedish Iron
- OWGT Old World Gray Textured

Custom Finishes

- CM Custom Match
- · OI Old Iron
- ·RT Rust
- · WBR Weathered Brown
- CD Cedar
- · WBK Weathered Black
- TT Two Tone
- ⁴Custom colors require upcharge

Specifications

General

Traditional ornamental cast aluminum bollard with removable cap. The bollard includes 12 vertical slots and an internal white acrylic lens which creates uniform illumination with a high level of visual comfort. The bollard shall be UL listed in US and Canada

Construction

The bollard is made of heavy wall 356 alloy cast aluminum with a 3/4" thick floor cast as an integral part of the bollard. The removable bollard cap is cast aluminum.

LED's

The luminaire shall use high output, high brightness LED's, consisting of a two piece assembly complete with Chip on Board (COB) LED component and COB holder frame. The LED's and printed circuit boards shall be 100% recyclable; they shall also be protected from moisture and corrosion by a conformal coating of 1 to 3 mils. They shall not contain lead, mercury or any other hazardous substances and shall be RoHS compliant. The LED life rating data shall be determined in accordance with IESNA LM-80. The High Performance white LED's will have a life expectancy of approximately 100,000 hours with not less than 70% of original brightness (lumen maintenance), rated at 25°C. The High Brightness, High Output LED's shall be 4000K (2700K, 3000K, 3500K or 5000K option) color temperature with a minimum of 70 CRI. Consult factory for custom color CCT. The luminaire shall have a minimum _ (see table) delivered initial lumen rating when operated at steady state with an average ambient temperature of 25°C (77°F)

Optics

The luminaire shall be provided with an individual collimating type acrylic optic applied to the COB (Chip On Board) LED assembly. The luminaire shall provide a symmetric distribution with near perfect surface brightness and uniformity.

Electronic Driver

The LED driver shall be U.L. Recognized. It shall be securely mounted inside the bollard, for optimized performance and longevity. It shall be supplied with a quick-disconnect electrical connector on the power supply, providing easy power connections and fixture

See next page



800-621-3376 555 Lawrence Ave., Roselle, IL 60172 info@sternberglighting.com www.sternberglighting.com installation. It shall have overload, overheat and short circuit protection, and have a DC voltage output, constant current design, 50/60HZ. It shall be supplied with line-ground, line-neutral and neutral-ground electrical surge protection in accordance with IEEE/ANSI C62.41.2 guidelines. It shall be a high efficiency driver with a THO less than 20% and a high power factor greater than .9. It shall be dimming capable using a 0-10v signal, consult factory for more information.

Installation

Four 1/2" diameter, hot-dipped galvanized "L" type anchor bolts shall be provided with the bollard for anchorage, they shall be mounted in a 8" bolt circle. A door shall be provided for wiring and anchor bolt access. It shall be secured with tamper proof stainless steel hardware. Post will be provided with a grounding stud mounted on the base floor opposite the access door.

Photocell

The photocontrol shall be mounted on the bollard. The electronic button type photocontrol is instant on with a 5-10 second turn off, and shall turn on at 1.5 footcandles with a turn-off at 2-3 footcandles. Photocontrol is 120-277 volt and warranted for 6 years.

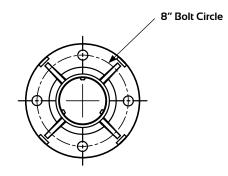
Warranty

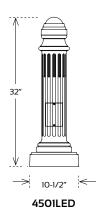
Seven-year limited warranty. See product and finish warranty guide for details.

Finish

Refer to website for details.

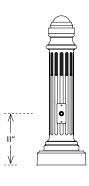
Bollards



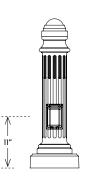








PCD Optional Photocell



GFI LPIUC Optional Duplex GFCI

Performance

LIGHT SOURCE	TS DELIVERED LUMENS	EFFICACY (LPW)	WATTAGE
1L40TS-MDL07	590	19.7	30
1L30TS-MDL07	575	19.2	30
1L27TS-MDL07	520	17.3	30

