

## 9100 LANCASTER SERIES

### **SPECIFICATIONS**

#### **GENERAL**

The \_\_\_ ft tall\* decorative post shall be aluminum, one-piece construction. The 18" diameter cast aluminum smoothly styled base shall be constructed with a \_\_\_ inch diameter aluminum extruded shaft. The model shall be Sternberg Lighting #9100 or #9100R for candy cane pole. The pole shall be U.L. or E.T.L. listed in U.S. and Canada.

#### CONSTRUCTION

The base shall have a round lower section designed with a smoothly sculptured and tapered upper section and shall be made of heavy wall, 356 alloy cast aluminum. It shall have a large access door and a 1" thick floor cast as an integral part of the base. The shaft shall be double circumferentially welded internally and externally to the base for added strength.

The **smooth tapered shaft** shall be made of ASTM 6063 extruded aluminum and tempered to a T6 condition.

\_\_\_\_ The **smooth straight shaft** shall be made of ASTM 6063 extruded aluminum and tempered to a T6 condition.

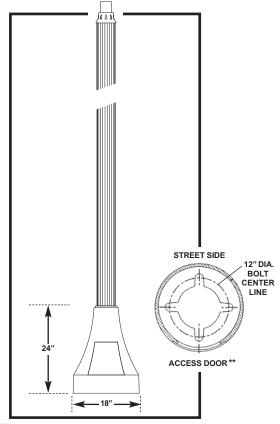
\_\_\_\_ The **straight fluted shaft** shall be made of ASTM 6061 extruded aluminum and tempered to a T6 condition. It shall have a decorative fluted 3"O.D. tenon.

The **tapered fluted shaft** shall be made of heavy wall, 356 alloy cast aluminum.

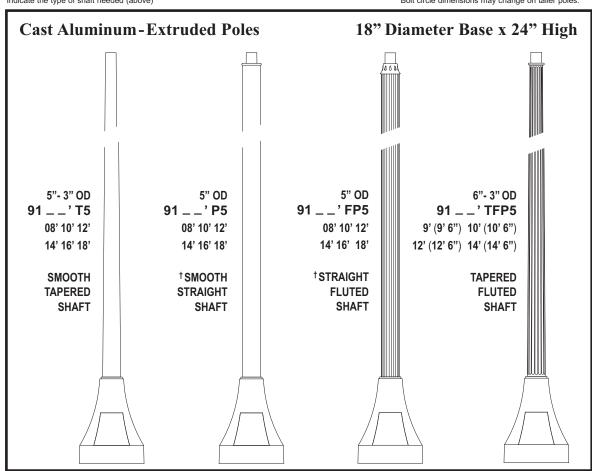
#### **INSTALLATION**

Four <sup>3</sup>/<sub>4</sub>" diameter, hot-dipped galvanized "L" type anchor bolts shall be provided with the post for anchorage. A large door shall be provided for wiring and anchor bolt access. It shall be secured with tamper proof, stainless steel hardware. Post will be provided with a grounding stud mounted on the base floor opposite the access door.

Indicate the type of shaft needed (above)



\*\*See installation template for exact door position. Bolt circle dimensions may change on taller poles.

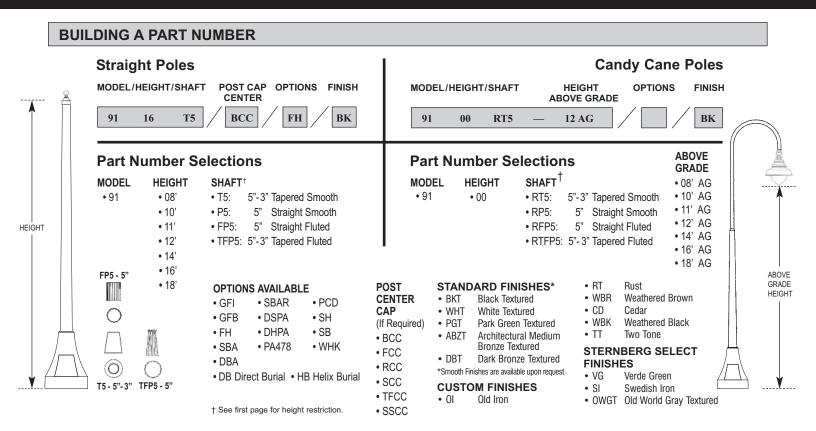


<sup>\*</sup>For candy cane poles insert \_\_\_\_\_AG ft (feet - above grade height). See diagram on reverse side



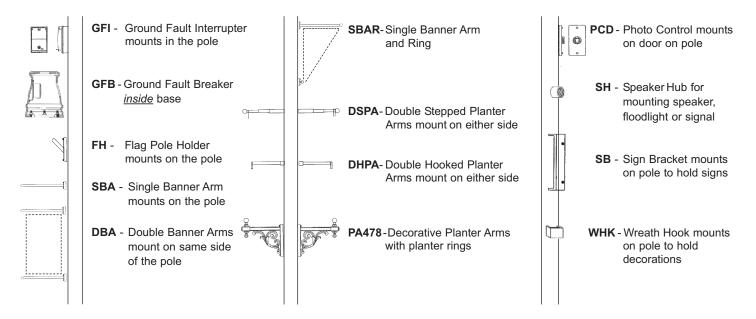
## 9100 LANCASTER SERIES

# POSTS / OPTIONS / POST CAPS



#### **OPTIONS AVAILABLE**

### See Accessories Section for more options and information



### POST CENTER CAPS (If Required)



BCC -Ball Center Cap



FCC -Finial Center Cap



SCC -Spiked Center Cap



TFCC -Tall Finial Center Cap



SSCC-Side Spiked Center Cap



RCC -Round Center Cap (For Smooth Straight Shafts Only)

